

DIPLOMA IN ENGINEERING AND TECHNOLOGY

1020 - 2020 - 3020 DEPARTMENT OF MECHANICAL ENGINEERING (FULL TIME – PART TIME – SANDWICH) SEMESTER PATTERN

N - SCHEME

IMPLEMENTED FROM 2020 - 2021

CURRICULUM DEVELOPMENT CENTRE

DIRECTORATE OF TECHNICAL EDUCATION CHENNAI-600 025, TAMIL NADU

STATE BOARD OF TECHNICAL EDUCATION & TRAINING, TAMILNADU DIPLOMA IN ENGINEERING / TECHNOLOGY SYLLABUS

N SCHEME

(To be implemented for the students admitted from the 2020 -2021 onwards)

Chairperson

TMT. G.LAXMI PRIYA, I.A.S

Director

Directorate of Technical Education, Guindy, Chennai.

Co-ordinator

Thiru R.Kanagaraj
Principal
Government Polytechnic College, Purasawalkam, Chennai.

1020 - 2020 - 3020 DIPLOMA IN MECHANICAL ENGINEERING (FULL TIME – PART TIME – SANDWICH)

Convener

Thiru R.Kanagaraj M.E.,
Principal
Government Polytechnic College, Purasawalkam, Chennai.

<u>Members</u>

Thiru M.Sugumaran, M.E., Principal I/c Ramakrishna Mission Polytechnic College Mylapore, Chennai – 4.

Dr. V.Prabhu Raja, M.E., Ph. D., Professor (CAS) Department of Mechanical Engineering PSG College of Technology, Peelamedu

Thiru T.E.Kuppuswamy
Asst.General Manager- Tool Room
Mudhra Fine Blanc(p) Ltd.
Chennai
Thiru M.Saravanan B.Tech
Manager HR training
Delphi TVS Technologies Ltd.
Uragadam, Chennai

Thiru R.Karthikeyan M.E., HOD Mechanical Engineering PACR Polytechnic College Rajapalayam. Dr. N.Thangavelu, M.E., Ph. D., HOD- Mechanical Engineering Sakthi Polytechnic College Sakthinagar,

Thiru K.Subaramani, M.E., HOD – Mechanical Engineering NPA Centenary Polytechnic College Kotagiri

Dr. V.V.Senthil Kumar M.E., Ph.D., Principal TVS Polytechnic College Chennai. Dr. N.Rajamanickam M.E., Ph.D., Programmer CDC Directorate of technical Education Chennai

DIPLOMA COURSES IN ENGINEERING/TECHNOLOGY (SEMESTER SYSTEM)

(Implemented from 2020 - 2021)

N - SCHEME

REGULATIONS*

*Applicable to the Diploma Courses other than Diploma in Hotel Management & Catering Technology.

1. Description of the Course:

a. Full Time (3 years)

The Course for the Full Time Diploma in Engineering shall extend over a period of three academic years, consisting of 6 semesters* and the First Year is common to all Engineering Branches.

b. Sandwich (3½ years)

The Course for the Sandwich Diploma in Engineering shall extend over a period of three and half academic years, consisting of 7 semesters* and the First Year is common to all Engineering Branches. The subjects of three years full time diploma course being regrouped for academic convenience.

During 4th and/or during 7thsemester the students undergo industrial training for six months/ one year. Industrial training examination will be conducted after completion of every 6 months of industrial training.

c. Part Time (4 years)

The course for the Part Time Diploma in Engineering shall extend over a period of 4 academic years containing of 8 semesters*, the subjects of 3 year full time diploma courses being regrouped for academic convenience.

* Each Semester will have 16 weeks duration of study with 35 hrs. / Week for Regular Diploma Course and 18 hrs. / Week for Part-Time Diploma Course.

The Curriculum for all the 6 Semesters of Diploma courses (Engineering & Special Diploma Courses viz. Textile Technology, Leather Technology, Printing Technology, Chemical Technology etc.) have been revised and revised curriculum is applicable for the candidates admitted from 2020 – 2021 academic year onwards.

2. Condition for Admission:

Condition for admission to the Diploma courses shall be required to have passed in The S.S.L.C Examination of the Board of Secondary Education, Tamil Nadu.(Or)

The Anglo Indian High School Examination with eligibility for Higher Secondary Course in Tamil Nadu.(Or)

The Matriculation Examination of Tamil Nadu.(Or)

Any other Examinations recognized as equivalent to the above by the Board of Secondary Education, Tamil Nadu.

Note: In addition, at the time of admission the candidate will have to satisfy certain minimum requirements, which may be prescribed from time to time.

3. Admission to Second year (Lateral Entry):

A pass in HSC (academic) or (vocational) courses mentioned in the Higher Secondary Schools in Tamil Nadu affiliated to the Tamil Nadu Higher Secondary Board with eligibility for university Courses of study or equivalent examination &Should have studied the following subjects.

A pass in 2 Years ITI with appropriate Trade or Equivalent examination.

		H.Sc Academic	H.Sc Vo	cational	Industrial
SI.	Courses		Subjects	Studied	Training
No	Courses	Subjects Studied	Related subjects	Vocational	Institutes
			Related Subjects	subjects	Courses
1.	All the	Physics and Chemistry	Maths / Physics /	Related	2 years
	Regular and	as compulsory along	Chemistry	Vocational	course to be
	Sandwich	with Mathematics /		Subjects	passed with
	Diploma	Biology		Theory&	appropriate
	Courses			Practical	Trade
2.	Diploma	English & Accountancy	English &	Accountancy &	
	Course in		Accountancy,	Auditing,	
	Commercial	English &		Banking,	
	Practice	Elements of	English &	Darking,	
		Economics	Elements of	Business	
			Economics,	Management,	
		English &			
		Elements of	English &	Co-operative	
		Commerce	Management	Management,	
			Principles	International	
			& Techniques,	Trade,	
				11445,	
			English &	Marketing &	
			Typewriting	Salesmanship,	
				Insurance &	
				Material	
				Management,	
				management,	
				Office	
				Secretaryship	

- For the Diploma Courses related with Engineering/Technology, the related / equivalent subjects prescribed along with Practicals may also be taken for arriving the eligibility.
- Branch will be allotted according to merit through counseling by the respective Principal as per communal reservation.
- For admission to the Textile Technology, Leather Technology, Printing Technology, Chemical Technology and Commercial Practice Diploma courses the candidates studied the related subjects will be given first preference.
- Candidates who have studied Commerce Subjects are not eligible for Engineering Diploma Courses.

4. Age Limit: No Age limit.

5. Medium of Instruction: English

6. Eligibility for the Award of Diploma:

No candidate shall be eligible for the Diploma unless he/she has undergone the prescribed course of study for a period of not less than 3 academic years in any institution affiliated to the State Board of Technical Education and Training, Tamil Nadu, when joined in First Year and two years if joined under Lateral Entry scheme in the second year and passed the prescribed examination.

The minimum and maximum period for completion of Diploma Courses are as given below:

Diploma Course	Minimum Period	Maximum Period
Full Time	3 Years	6 Years
Full Time (Lateral Entry)	2 Years	5 Years
Sandwich	3½ Years	6½ Years
Part Time	4 Years	7 Years

This will come into effect from N Scheme onwards i.e. from the academic year 2020-2021.

7. Subjects of Study and Curriculum outline:

The subjects of study shall be in accordance with the syllabus prescribed from time to time, both in theory and practical subjects.

The curriculum outline is given in Annexure – I.

8. Examinations:

Board Examinations in all subjects of all the semesters under the scheme of examinations will be conducted at the end of each semester.

The internal assessment marks for all the subjects will be awarded on the basis of continuous internal assessment earned during the semester concerned. For each subject 25 marks are allotted for internal assessment. Board Examinations are conducted for 100 marks and reduced to 75.

The total marks for result are 75 + 25 = 100 Marks.

9. Continuous Internal Assessment:

A. For Theory Subjects:

The Internal Assessment marks for a total of 25 marks, which are to be distributed as follows:

i) Subject Attendance

5 Marks

(Award of marks for subject attendance to each subject Theory/Practical will be as per the range given below)

80%	-	83%	1 Mark
84%	-	87%	2 Marks
88%	-	91%	3 Marks
92%	-	95%	4 Marks
96%	-	100%	5 Marks

ii) Test 10 Marks

2 Tests each of 2 hours duration for a total of 50 marks are to be conducted. Average of the these two test marks will be taken and the marks to be 05 Marks reduced to:

The Test – III is to be the Model Examination covering all the five units and the marks obtained will be reduced to:

05 Marks

TEST	UNITS	WHEN TO CONDUCT	MARKS	DURATION
Test I	Unit – I & II	End of 6 th week	50	2 Hrs
Test II	Unit – III & IV	End of 12 th week	50	2 Hrs
Test III	Model Examination: Covering all the 5 Units. (Board Examinations- question paper- pattern).	End of 16 th week	100	3 Hrs

[#] From the Academic Year 2020 – 2021 onwards.

Question Paper Pattern for the Test - I and Test - II is as follows. The tests should be conducted by proper schedule. Retest marks should not be considered for internal assessment.

Without Choice:

Part A Type questions: 6 Questions × 1 mark 06 marks

Part B Type questions: 7 Questions × 2 marks 14 marks

Part C Type questions: 2 Questions × 15 marks 30 marks

Total 50 marks

<u>iii) Assignment</u> 5 Marks

For each subject Three Assignments are to be given each for 20 marks and the average marks scored should be reduced for 5 marks.

iv) Seminar Presentation

5 Marks

The students have to select the topics either from their subjects or general subjects which will help to improve their grasping capacity as well as their capacity to express the subject in hand. The students will be allowed to prepare the material for the given topic using the library hour and they will be permitted to present seminar (For First and Second Year, the students will be permitted to present the seminar as a group not exceeding six members and each member of the group should participate in the presentation. For the Third Year, the students should present the seminar

individually.) The seminar presentation is mandatory for all theory subjects and carries 5 marks for each theory subject. The respective subject faculty may suggest topics to the students and will evaluate the submitted materials and seminar presentation. (2 ½ marks for the material submitted in writing and 2 ½ marks for the seminar presentation). For each subject minimum of two seminars are to be given and the average marks scored should be reduced to 5 marks.

All Test Papers, Assignment Papers / Notebooks and the seminar presentation written material after getting the signature with date from the students must be kept in safe custody in the department for verification and audit. It should be preserved for one semester after publication of Board Exam results and produced to the flying squad and the inspection team at the time of inspection/verification.

B. For Practical Subjects:

The Internal Assessment mark for a total of 25 marks which are to be distributed as follows:-

a) Attendance : 5 Marks

(Award of marks same as theory subjects)

b) Procedure/ observation and tabulation/

Other Practical related Work : 10 Marks
c) Record writing : 10 Marks
TOTAL : 25 Marks

- All the Experiments/Exercises indicated in the syllabus should be completed and the same to be given for final Board examinations.
- The observation note book / manual should be maintained for 10 marks. The
 observation note book / manual with sketches, circuits, programme, reading and
 calculation written by the students manually depends upon the practical subject during
 practical classes should be evaluated properly during the practical class hours with
 date.
- The Record work for every completed exercise should be submitted in the subsequent practical classes and marks should be awarded for 10 marks for each exercise as per the above allocation.
- At the end of the Semester, the average marks of all the exercises should be calculated for 20 marks (including Observation and Record writing) and the marks

awarded for attendance is to be added to arrive at the internal assessment mark for Practical. (20+5=25 marks)

 Only regular students, appearing first time have to submit the duly signed bonafide record note book/file during the Practical Board Examinations.

All the marks awarded for Assignments, Tests, Seminar presentation and Attendance should be entered periodically in the Personal Theory Log Book of the staff, who is handling the theory subject.

The marks awarded for Observation, Record work and Attendance should be entered periodically in the Personal Practical Log Book of the staff, who is handling the practical subject.

10. Communication Skill Practical, Computer Application Practical and Physical Education:

The Communication Skill Practical and Computer Application Practical with more emphasis are being introduced in First Year. Much Stress is given to increase the Communication skill and ICT skill of students.

As per the recommendation of MHRD and under Fit India scheme, the Physical education is introduced to encourage students to remain healthy and fit by including physical activities and sports.

11. Project Work and Internship:

The students of all the Diploma Courses have to do a Project Work as part of the Curriculum and in partial fulfillment for the award of Diploma by the State Board of Technical Education and Training, Tamil Nadu. In order to encourage students to do worthwhile and innovative projects, every year prizes are awarded for the best three projects i.e. institution wise, region wise and state wise. The Project work must be reviewed twice in the same semester. The project work is approved during the V semester by the properly constituted committee with guidelines.

a) Internal assessment mark for Project Work & Internship:

Project Review I ... 10 marks
Project Review II ... 10 marks

Attendance ... **05 marks** (Award of marks same as

theory subject pattern)

Total ... 25 marks

Proper record should be maintained for the two Project Reviews and preserved for one semester after the publication of Board Exams results. It should be produced to the flying squad and the inspection team at the time of inspection/verification.

b) Allocation of Marks for Project Work & Internship in Board Examinations:

25 marks
25 marks
30 marks
20 marks

Total 100* marks

c) Internship Report:

The internship training for a period of two weeks shall be undergone by every candidate at the end of IV / V semester during vacation. The certificate shall be produced along with the internship report for evaluation. The evaluation of internship training shall be done along with final year "Project Work & Internship" for 20 marks. The internship shall be undertaken in any industry / Government or Private certified agencies which are in social sector / Govt. Skill Centres / Institutions / Schemes.

A neatly prepared PROJECT REPORT as per the format has to be submitted by individual student during the Project Work & Internship Board examination.

12. Scheme of Examinations:

The Scheme of examinations for subjects is given in Annexure - II.

13. Criteria for Pass:

- 1. No candidate shall be eligible for the award of Diploma unless he/she has undergone the prescribed course of study successfully in an institution approved by AICTE and affiliated to the State Board of Technical Education & Training, Tamil Nadu and pass all the subjects prescribed in the curriculum.
- 2. A candidate shall be declared to have passed the examination in a subject if he/she secures not less than 40% in theory subjects and 50% in practical subjects out of the total prescribed maximum marks including both the Internal Assessment and the Board Examinations marks put together, subject to the condition that he/she secures at least a minimum of 40 marks out of 100 marks in the Board Theory Examinations and a minimum of 50 marks out of 100 marks in the Board Practical Examinations.

^{*}Examination will be conducted for 100 marks and will be converted to 75 marks.

14. Classification of successful candidates:

Classification of candidates who will pass out the final examinations from April 2023 onwards (Joined first year in 2020 -2021) will be done as specified below.

First Class with Superlative Distinction:

A candidate will be declared to have passed in **First Class with Superlative Distinction** if he/she secures not less than 75% of the marks in all the subjects and passes all the semesters in the first appearance itself and passes all subjects within the stipulated period of study 2 / 3 / 3½ / 4 years [Full Time(lateral entry)/Full Time/Sandwich/Part Time] without any break in study.

First Class with Distinction:

A candidate will be declared to have passed in **First Class with Distinction** if he/she secures not less than 75% of the aggregate marks in all the semesters put together and passes all the semesters except the I and II semester in the first appearance itself and passes all subjects within the stipulated period of study 2 / 3 / 3½ / 4 years [Full time(lateral entry)/Full Time/Sandwich/Part Time] without any break in study.

First Class:

A candidate will be declared to have passed in **First Class** if he/she secures not less than 60% of the aggregate marks in all the semesters put together and passes all the subjects within the stipulated period of study $2 / 3 / 3\frac{1}{2} / 4$ years [Full time(lateral entry)/Full Time/Sandwich/Part Time] without any break in study.

Second Class:

All other successful candidates will be declared to have passed in **Second Class**.

The above classifications are also applicable for the Sandwich / Part-Time students who pass out Final Examination from October 2023 /April 2024 onwards (both joined First Year in 2020 -2021)

15. <u>Duration of a period in the Class Time Table:</u>

The duration of each period of instruction is 1 hour and the total period of instruction hours excluding interval and lunch break in a day should be uniformly maintained as 7 hours corresponding to 7 periods of instruction (Theory & Practical).

STATE BOARD OF TECHNICAL EDUCATION & TRAINING, TAMILNADU DIPLOMA IN ENGINEERING / TECHNOLOGY SYLLABUS

N - SCHEME

ANNEXURE - I

CURRICULUM OUTLINE

1020 DIPLOMA IN MECHANICAL ENGINEERING (FULL TIME)

III Semester

Subject		HOURS PER WEEK						
Code	SUBJECT	Theory	Drawing	Practical	Total			
Code		hours	hours	hours	hours			
4020310	Strength of Materials	5	-	ı	5			
4020320	Manufacturing Technology - I	5	-	-	5			
4020330	Measurements and Metrology	5	-	-	5			
4020340	Thermal Engineering - I	5	-	-	5			
4020350	Machine Drawing and CAD Practical	-	2	2	4			
4020360	Manufacturing Technology - I Practical	-	-	4	4			
4020370	Measurements and Metrology Practical	-	-	4	4			
		20	2	10	32			
Extra / Co-	Curricular activities							
Library		-	-	-	1			
Physical E	ducation	-	-	-	2			
TOTAL								

IV Semester

Subject		HOURS PER WEEK						
Code	SUBJECT	Theory	Drawing	Practical	Total			
Code		hours	hours	hours	hours			
4020410	Fluid Mechanics and Fluid Power	5	-	-	5			
4020420	Manufacturing Technology II	5	-	-	5			
4020430	Electrical Drives and Controls	5	-	-	5			
4020440	Production and Quality Management	5	-	-	5			
4020450	Strength of Materials and Fluid Mechanics Practical	-	-	4	4			
4020460	Manufacturing Technology II Practical	-	-	4	4			
4020470	Electrical Drives and Control Practical	-	1	4	4			
20					32			
Extra / Co-Curricular activities								
Library		-	-	-	1			
Physical E	ducation	-	-	-	2			
TOTAL								

V Semester

Subject							
Subject Code	SUBJECT	Theory	Drawing	Practical	Total		
		hours	hours	hours	hours		
4020510	Design of Machine Elements	6	-	-	6		
4020520	Thermal Engineering - II	5	-	-	5		
Elective I Theory							
4020531	Computer Integrated Manufacturing	5	-	-			
4020532	Green Energy and Energy Conservation	5	-	-	5		
4020533	Mechatronics	5	-	-			
4020540	Process Automation Practical	-	-	4	4		
4020550	Thermal Engineering Practical			4	4		
Elective I I	Practical						
4020561	Computer Integrated Manufacturing Practical	-	-	4			
4020562	Green Energy and Energy Conservation Practical	-	-	4	4		
4020563	Mechatronics Practical	-	-	4			
4020570	Entrepreneurship& Startups			4	4		
		16	-	16	32		
Extra / Co-	Curricular activities						
Library		-	-	-	1		
Physical Ed	ducation	-	-	-	2		
	TOTAL				35		

VI Semester

Subject HOURS PER WEEK						
Code	SUBJECT	Theory	Drawing	Practical	Total	
		hours	hours	hours	hours	
4020610	Industrial Engineering and Management	6	-	-	6	
4020620	E Vehicle Technology & Policy	4	-	-	4	
	Elective II The	eory				
4020631	Industrial Robotics and 3D Printing	5	-	-		
4020632	Refrigeration and Air Conditioning	5	-	-	5	
4020633	Automobile Technology	5	-	-		
4020640	Solid Modelling Practical	-	-	6	6	
	Elective II Prac	tical				
4020651	Industrial Robotics and 3D Printing Practical	-	-	5		
4020652	Refrigeration and Air Conditioning Practical	-	-	5	5	
4020653	Automobile Technology Practical	-	-	5		
4020660	Project Work and Internship	-	-	6	6	
		15	-	17	32	
Extra / Co-	Curricular activities					
Library		-	-	-	1	
Physical E	ducation	-	-	-	2	
	TOTAL				35	

ANNEXURE-II

STATE BOARD OF TECHNICAL EDUCATION & TRAINING, TAMILNADU DIPLOMA IN ENGINEERING / TECHNOLOGY SYLLABUS

N - SCHEME

SCHEME OF EXAMINATION

1020 DIPLOMA IN MECHANICAL ENGINEERING (FULL TIME)

III Semester

		Marks			X S	
Subject Code	SUBJECT	Internal Assessment	* Board Examination	Total	Minimum marks for pass	Duration of ExamHours
4020310	Strength of Materials	25	100	100	40	3
4020320	Manufacturing Technology - I	25	100	100	40	3
4020330	Measurements and Metrology	25	100	100	40	3
4020340	Thermal Engineering - I	25	100	100	40	3
4020350	Machine Drawing and CAD Practical	25	100	100	50	3
4020360	Manufacturing Technology - I Practical	25	100	100	50	3
4020370	Measurements and Metrology Practical	25	100	100	50	3

^{*} Examinations will be conducted for 100 Marks and will be converted 75 Marks.

IV Semester

		Marks			rks	of S
Subject Code	SUBJECT	Internal Assessment	* Board Examination	Total	Minimum marks for pass	Duration of ExamHours
4020410	Fluid Mechanics and Fluid Power	25	100	100	40	3
4020420	Manufacturing Technology II	25	100	100	40	3
4020430	Electrical Drives and Controls	25	100	100	40	3
4020440	Production and Quality Management	25	100	100	40	3
4020450	Strength of Materials and Fluid Mechanics Practical	25	100	100	50	3
4020460	Manufacturing Technology II Practical	25	100	100	50	3
4020470	Electrical Drives and Control Practical	25	100	100	50	3

^{*} Examinations will be conducted for 100 Marks and will be converted 75 Marks.

V Semester

			Marks		rks	ب ۵
Subject Code	SUBJECT	Internal Assessment	* Board Examination	Total	Minimum marks for pass	Duration of ExamHours
4020510	Design of Machine Elements	25	100	100	40	3
4020520	Thermal Engineering - II	25	100	100	40	3
ELECTIVE	E-ITHEORY					
4020531	Computer Integrated Manufacturing	25	100	100		
4020532	Green Energy and Energy Conservation	25	100	100	40	3
4020533	Mechatronics	25	100	100		
4020540	Process Automation Practical	25	100	100	50	3
4020550	Thermal Engineering Practical	25	100	100	50	3
ELECTIVE	E-I PRACTICAL					
4020561	Computer Integrated Manufacturing Practical	25	100	100		
4020562	Green Energy and Energy Conservation Practical	25	100	100	50	3
4020563	Mechatronics Practical	25	100	100		
4020570	Entrepreneurship & Startups #	25	100	100	50	3

^{*} Examinations will be conducted for 100 Marks and will be converted 75 Marks.

VI Semester

		Marks			rks	4 <u>-</u> Ω
Subject Code	SUBJECT	Internal Assessment	* Board Examination	Total	Minimum marks for pass	Duration of ExamHours
4020610	Industrial Engineering and Management	25	100	100	40	3
4020620	E Vehicle Technology & Policy #	25	100	100	40	3
ELECTIVE	- II THEORY					
4020631	Industrial Robotics and 3D Printing	25	100	100		
4020632	Refrigeration and Air Conditioning	25	100	100	40	3
4020633	Automobile Technology	25	100	100		
4020640	Solid Modelling Practical	25	100	100	50	3
ELECTIVE - II PRACTICAL						
4020651	Industrial Robotics and 3D Printing Practical	25	100	100		
4020652	Refrigeration and Air Conditioning Practical	25	100	100	50	3
4020653	Automobile Technology Practical	25	100	100		
4020660	Project Work and Internship	25	100	100	50	3

^{*} Examinations will be conducted for 100 Marks and will be converted 75 Marks.

STATE BOARD OF TECHNICAL EDUCATION & TRAINING, TAMILNADU DIPLOMA IN ENGINEERING / TECHNOLOGY SYLLABUS

N - SCHEME

ANNEXURE - I

CURRICULUM OUTLINE

3020: DIPLOMAIN MECHANICAL ENGINEERING (PART TIME)

THIRD SEMESTER

Subject Code	Subject	HOURS PER WEEK			
		Theory	Tutorial/ Drawing	Practical	Total
4020310	Strength of Materials	4	-		4
4020330	Measurements and Metrology	4	-	-	4
40015	Engineering Graphics - I	-	4	-	4
40001	Communication Skill Practical	-	-	3	3
4020370	Measurements and Metrology Practical	-	-	3	3
TOTAL		8	4	6	18

FOURTH SEMESTER

Subject			HOURS PER WEEK		
Code	Subject	Theory	Tutorial / Drawing	Practical	Total
4020320	Manufacturing Technology - I	4	ı	-	4
4020340	Thermal Engineering - I	4	-	-	4
40025	Engineering Graphics - II	-	4	-	4
4020360	Manufacturing Technology - I Practical	-	-	3	3
40002	Computer Application Practical	-	-	3	3
TOTAL		8	4	6	18

FIFTH SEMESTER

Outle in at		HOURS PER WEEK			
Subject Code	Subject	Theory	Tutorial/ Drawing	Practical	Total
4020410	Fluid Mechanics and Fluid Power	4	1	-	4
4020510	Design of Machine Elements	4	-	-	4
4020620	E Vehicle Technology & Policy	3	-	-	3
4020350	Machine Drawing and CAD Practical	-	2	2	4
4020450	Strength of Materials and Fluid Mechanics Practical	-	-	3	3
TOTAL		11	2	5	18

SIXTH SEMESTER

Subject Code		HOURS PERWEE		PERWEEK	
	Subject	Theory	Tutorial / Drawing	Practical	Total
4020420	Manufacturing Technology II	4	-	1	4
4020430	Electrical Drives and Controls	4	-	1	4
4020610	Industrial Engineering and Management	4	-	-	4
4020460	Manufacturing Technology II Practical	-	-	3	3
4020470	Electrical Drives and Control Practical	-	-	3	3
TOTAL		12	-	6	18

SEVENTH SEMESTER

Subject		HOURS PER WEEK			
Code	Subject		Tutorial/ Drawing	Practical	Total
4020520	Thermal Engineering - II	4	-	-	4
Elective-I TI	neory				
4020531	Computer Integrated Manufacturing	3	-	-	
4020532	Green Energy and Energy Conservation				3
4020533	Mechatronics				
4020540	Process Automation Practical	-	-	3	3
4020550	Thermal Engineering Practical	-	-	3	3
Elective-I Practical					
4020561	Computer Integrated Manufacturing Practical		-	3	3
4020562	Green Energy and Energy Conservation Practical	-			
4020563	Mechatronics Practical				
4020570	Entrepreneurship & Startups	-	-	2	2
TOTAL		7	-	11	18

EIGHTH SEMESTER

Cubic of			HOURS P	ER WEEK	
Subject Code	Subject	Theory	Tutorial / Drawing	Practical	Total
4020440	Production and Quality Management	4	-	-	4
Elective-II	Elective-II Theory				
4020631	Industrial Robotics and 3D Printing	4	-	-	_
4020632	Refrigeration and Air Conditioning	-			
4020633	Automobile Technology				
4020640	Solid Modelling Practical	1	1	4	4
	Elective-II Practical				
4020651	Industrial Robotics and 3D Printing Practical		- 3	3	
4020652	Refrigeration and Air Conditioning Practical	-			
4020653	Automobile Technology Practical				
4020660	Project Work and Internship	-	-	3	3
TOTAL		8	-	10	18

STATE BOARD OF TECHNICAL EDUCATION & TRAINING, TAMILNADU DIPLOMA IN ENGINEERING / TECHNOLOGY SYLLABUS

N - SCHEME

ANNEXURE - I

CURRICULUM OUTLINE

2020 DIPLOMA IN MECHANICAL ENGINEERING (SANDWICH)

III Semester

Cubicat		HOURS PER WEEK				
Subject Code	SUBJECT	Theory	Drawing	Practical	Total	
		hours	hours	hours	hours	
4020310	Strength of Materials	5	-	-	5	
4020320	Manufacturing Technology - I	5	-	-	5	
4020330	Measurements and Metrology	5	-	-	5	
4020340	Thermal Engineering - I	5	-	-	5	
4020350	Machine Drawing and CAD Practical	-	2	2	4	
4020360	Manufacturing Technology - I Practical	-	-	4	4	
4020370	Measurements and Metrology Practical	-	-	4	4	
	20 2 10					
	Extra / Co-Curric	cular activiti	es			
	Library	-	-	-	1	
Physical Education						
TOTAL						

IV Semester

Cubiost		HOURS PER WEEK				
Subject Code	SUBJECT	Theory hours	Drawing hours	Practical hours	Total hours	
4020420	Manufacturing Technology II	4	-	-	4	
4020460	Manufacturing Technology II Practical	-	-	3	3	
4020480	Industrial Training I	-	-	-	-	
		4	-	3	7	
Extra / Co-	-Curricular activities					
Library		-	-	-	-	
Physical Education		-	-	-	-	
TOTAL					-	

V Semester

Cubicat		HOURS PER WEEK				
Subject Code	SUBJECT	Theory hours	Drawing hours	Practical hours	Total hours	
4020410	Fluid Mechanics and Fluid Power	5	-	-	5	
4020430	Electrical Drives and Controls	5	-	-	5	
4020520	Thermal Engineering - II	5	-	-	5	
Elective I	Γheory					
4020531	Computer Integrated Manufacturing	5	-	-		
4020532	Green Energy and Energy Conservation	5	-	-	5	
4020533	Mechatronics	5	-	ı		
4020450	Strength of Materials and Fluid Mechanics Practical	-	-	3	3	
4020470	Electrical Drives and Control Practical	-	-	3	3	
4020550	Thermal Engineering Practical	-	-	3	3	
Elective I F	Practical					
4020561	Computer Integrated Manufacturing Practical	-	-	3		
4020562	Green Energy and Energy Conservation Practical	-	-	3	3	
4020563	Mechatronics Practical	-	-	3		
		20	-	12	32	
Extra / Co-Curricular activities						
Library		-	-	-	1	
Physical Education						
	TOTAL				35	

VI Semester

Subject		HOURS PER WEEK				
Code	SUBJECT	Theory	Drawing	Practical	Total	
		hours	hours	hours	hours	
4020620	E Vehicle Technology & Policy #	4	-	-	4	
4020440	Production and Quality Management	5			5	
4020510	Design of Machine Elements	6	-	-	6	
4020610	Industrial Engineering and Management	4	-	-	4	
Elective II	Theory					
4020631	Industrial Robotics and 3D Printing	4	-	-		
4020632	Refrigeration and Air Conditioning	4	-	-	4	
4020633	Automobile Technology	4	-	-		
4020540	Process Automation Practical	-	-	3	3	
4020640	Solid Modelling Practical	-	-	3	3	
Elective II	Practical					
4020651	Industrial Robotics and 3D Printing Practical	-	-	3		
4020652	Refrigeration and Air Conditioning Practical	-	-	3	3	
4020653	Automobile Technology Practical	-	-	3		
		23	-	9	32	
Extra / Co-Curricular activities						
Library		-	-	-	1	
Physical Ed	-	-	2			
	TOTAL				35	

VII Semester

Subject		HOURS PER WEEK					
Code	SUBJECT	Theory	Drawing	Practical	Total		
Oode		hours	hours	hours	hours		
4020570	Entrepreneurship & Startups	-	-	3	3		
4020710	Project Work	-	-	4	4		
4020720	Industrial Training II	-	-	-	-		
		-	-	1	-		
Extra / Co-	Extra / Co-Curricular activities						
Library					-		
Physical Education					-		
TOTAL					-		

1020 Diploma in MechanicalEngineering

List of Equivalent Subjects for M- Scheme to N- Scheme

THIRD SEMESTER

	M-SCHEME	N-SCHEME		
Subject code	Name of the Subject	Subject code	Name of Subject	
32031	Strength of Materials	4020310	Strength of Materials	
32032	Manufacturing Processes	4020320	Manufacturing Technology - I	
32033	Machine Drawing		No Equivalent	
32034	Computer Applications and CAD Practical		No Equivalent	
32035	Foundry and Welding Practical		No Equivalent	
32036	Lathe and Drilling Practical		No Equivalent	
32037	Metrology and Metallography Practical		No Equivalent	

FOURTH SEMESTER

	M-SCHEME	N-SCHEME		
Subject code	Name of the Subject	Subject code	Name of Subject	
32041	Heat Power Engineering	4020340	Thermal Engineering - I	
32042	Special Machines	4020420	Manufacturing Technology II	
32043	Fluid Mechanics and Fluid Power	4020410	Fluid Mechanics and Fluid Power	
32044	Electrical Drives & Control	4020430	Electrical Drives and Controls	
32045	Strength of Materials and Fluid Mechanics Practical	4020450	Strength of Materials and Fluid Mechanics Practical	
32046	Special Machines Practice	4020460	Manufacturing Technology II Practical	
32047	Electrical Drives & Control Practical	4020470	Electrical Drives and Control Practical	

FIFTH SEMESTER

N	M-SCHEME	N-SCHEME		
Subject code	Name of the Subject	Subject code	Name of Subject	
32051	Design of Machine Elements	4020510	Design of Machine Elements	
32052	Thermal and Automobile Engineering		No Equivalent	
32053	Process Planning and Cost Estimation		No Equivalent	
Elective-	l Theory			
32071	Total Quality Management		No Equivalent	
32072	Press Tools		No Equivalent	
32073	Renewable Energy Sources and Energy Conservation	4020532	Green Energy and Energy Conservation	
32055	Process Automation Practical	4020540	Process Automation Practical	
32056	Thermaland Automobile Engineering Practical		No Equivalent	
30002	Life and Employability Skills Practical		40001 Communication Skill Practical	

SIXTH SEMESTER

	M-SCHEME		N-SCHEME	
Subject code	Name ofthe Subject	Subject code	Name of Subject	
32061	Industrial Engineering and Management	4020610	Industrial Engineering and Management	
32062	Computer Aided Design and Manufacturing	4020531	Computer Integrated Manufacturing	
Elective-II	Elective-II Theory			
32081	Mechanical Instrumentation		No Equivalent	
32082	Robotics		No Equivalent	
32083	Refrigeration and Air-conditioning	4020632	Refrigeration and Air Conditioning	
32064	Computer Aided Design and Manufacturing Practical	4020561	Computer Integrated Manufacturing Practical	
32065	Machine Tool Testing and Maintenance Practical		No Equivalent	
Elective- I	l Practical			
32084	Mechanical Instrumentation Practical		No Equivalent	
32085	Robotics Practical		No Equivalent	
32086	Refrigeration and Air-conditioning Practical	4020652	Refrigeration and Air Conditioning Practical	
32067	Project Work		No Equivalent	

Blank page

STATE BOARD OF TECHNICAL EDUCATION &TRAINING, TAMILNADU DIPLOMA IN ENGINEERING / TECHNOLOGY SYLLABUS N-SCHEME

(To be implemented for the students admitted from the year 2020 - 2021 onwards)

Course Name : 1020 Diploma in Mechanical Engineering

Subject Code : 4020310

Semester : III

Subject Title : Strength of Materials

TEACHING AND SCHEME OF EXAMINATION

No of weeks per semester: 16 weeks

Subject	Instr	uctions				
4020310	Hours/	Hours /				
1020010	Hours/	Hours /	Internal	Board		Duration
Strength of	Week	Semester	Assessment	Examinations	Total	
Materials	5	80	25	100*	100	3 Hrs.

^{*} Examinations will be conducted for 100 marks and it will be reduced to 75 marks for result.

Topics and Allocation of Hours

Unit No	t No Topics			
I	Engineering Materials	15		
II	Deformation of Metals	15		
III	Geometrical Properties of Sections and Thin Shells	15		
IV	Theory of Torsion and Springs	14		
V	SF and BM Diagrams of Beams and Theory of Bending	14		
	Test and Model Exam	7		
	Total	80		

RATIONALE:

Day by day, engineering and technology experience tremendous growth. Design plays a major role in developing engineering and technology. Strength of material is backbone for design. The strength of material deals generally with the behaviour of objects, when they are subject to actions of forces. Evaluations derived from these basic fields provide the tools for investigation of mechanical structure.

OBJECTIVES

- · Acquire knowledge about materials properties.
- Calculate the deformation of materials, which are subjected to axial load and shear.
- Determine the moment of Inertia of various sections used in industries.
- Estimate the stresses induced in thin shells.
- Draw the shear force and bending moment diagram of the beam for different load.

4020310 STRENGTH OF MATERIALS DETAILED SYLLABUS

Contents: Theory

Unit	Name of the Topics	Hours
I	ENGINEERING MATERIALS	
	Chapter: 1.1: Engineering materials: Classification - definition of	7
	Mechanical properties - ferrous metals - cast iron - uses - advantages -	
	types of cast iron - properties and applications - effect of impurities on	
	cast iron. steel - classification - alloying elements - purpose of alloying -	
	effect of alloying elements on steel - uses of steels - properties of mild	
	steel - defects in steel - applications - properties of hard steel - market	
	forms of steels – nonferrous metals - properties and uses.	
	Chapter: 1.2: Mechanical testing of materials:	
	Compression test - bend test - hardness test - Brinell hardness test,	6
	Vickers hardness test, Rockwell hardness test - impact test - fatigue test	
	- creep test. Tensile test of mild steel in UTM - stress strain diagram -	

	limit of proportionality - elastic limit - yield stress - breaking stress -	
	ultimate stress - percentage of an elongation and percentage reduction in	
	area - problems.	
	Chapter: 1.3: Friction	
	Introduction - definition - force of friction - limiting friction - static friction -	2
	dynamic friction - angle of friction - coefficient of friction - laws of static	
	and dynamic friction. Description only.	
II	DEFORMATION OF METALS	
	Chapter: 2.1: Simple stresses and strains	4
	Definition - load, stress and strain - classification of force systems:	
	tensile, compressive and shear force systems. Hooke's law - definition	
	Young's modulus - working stress, factor of safety, load factor, shear	
	stress and shear strain - modulus of rigidity. Linear strain - deformation	
	due to tension and compressive forces - simple problems in tension,	
	compression and shear forces.	
	Chapter: 2.2: Elastic constants	7
	Definition - lateral strain - poison's ratio - volumetric strain - bulk	
	modulus - volumetric strain of rectangular and circular bars - problems	
	connecting linear, lateral and volumetric deformations - elastic constants	
	and their relationship - problems on elastic constants. Composite bar -	
	definition - problems in composite bars subjected to tension and	
	compression. Temperature stresses and strains - simple problems.	
	Chapter: 2.3 Strain Energy	4
	Definition - proof resilience - modulus of resilience - the expression for	
	strain energy stored in a bar due to axial load – instatntaneous stresses	
	due to gradual, sudden, impact and shock loads - problems computing	
	instantaneous stress and deformation in gradual, sudden, impact and	
	shock loadings.	
III	GEOMETRICAL PROPERTIES OF SECTIONS AND THIN SHELLS	
	Chapter: 3.1: Properties of sections	8
	Definition – center of gravity and centroid - position of centroids of plane	
	geometrical figures such as rectangle, triangle, circle and trapezium-	
	problems to determine the centroid of angle, channel, T and I sections	
	•	

	only – Definition - centroidal axis - Axis of symmetry. Moment of Inertia –	
	parallel axis theorem and perpendicular axis theorem (statement only).	
	Moment of Inertia of lamina of rectangle, circle, triangle, I and channel	
	sections - Definition - Polar moment of Inertia - radius of gyration -	
	Problems computing moment of inertia and radius of gyration for angle,	
	T, Channel and I sections.	
	Chapter: 3.2: Thin Shells	7
	Definition – Thin and thick cylindrical shell – Failure of thin cylindrical	
	shell subjected to internal pressure - Derivation of Hoop and longitudinal	
	stress causes in a thin cylindrical shell subjected to internal pressure –	
	simple problems - change in dimensions of a thin cylindrical shell	
	subjected to internal pressure - problems - Derivation of tensile stress	
	induced in a thin spherical shell subjected to internal pressure - simple	
	problems - change in diameter and volume of a thin spherical shell due	
	to internal pressure - problems.	
IV	THEORY OF TORSION AND SPRINGS	
	Chapter: 4.1: Theory of Torsion	7
	$\frac{T}{I} = \frac{f_S}{I} = \frac{C\theta}{I}$	
	Assumptions – torsion equation $\frac{T}{J} = \frac{f_s}{R} = \frac{C\theta}{l}$ - Strength of solid and	
	hollow shafts - power transmitted - Definition - Polar modulus -	
	hollow shafts - power transmitted - Definition - Polar modulus - Torsional rigidity - strength and stiffness of shafts - comparison of	
	hollow shafts - power transmitted - Definition - Polar modulus - Torsional rigidity - strength and stiffness of shafts - comparison of hollow and solid shafts in weight and strength considerations -	
	hollow shafts - power transmitted - Definition - Polar modulus - Torsional rigidity - strength and stiffness of shafts - comparison of	
	hollow shafts - power transmitted - Definition - Polar modulus - Torsional rigidity - strength and stiffness of shafts - comparison of hollow and solid shafts in weight and strength considerations -	7
	hollow shafts – power transmitted – Definition – Polar modulus – Torsional rigidity – strength and stiffness of shafts – comparison of hollow and solid shafts in weight and strength considerations – Advantages of hollow shafts over solid shafts - Problems.	7
	hollow shafts – power transmitted – Definition – Polar modulus – Torsional rigidity – strength and stiffness of shafts – comparison of hollow and solid shafts in weight and strength considerations – Advantages of hollow shafts over solid shafts - Problems. Chapter: 4.2: Springs	7
	hollow shafts – power transmitted – Definition – Polar modulus – Torsional rigidity – strength and stiffness of shafts – comparison of hollow and solid shafts in weight and strength considerations – Advantages of hollow shafts over solid shafts - Problems. Chapter: 4.2: Springs Types of springs – Laminated and coiled springs and applications —	7
	hollow shafts – power transmitted – Definition – Polar modulus – Torsional rigidity – strength and stiffness of shafts – comparison of hollow and solid shafts in weight and strength considerations – Advantages of hollow shafts over solid shafts - Problems. Chapter: 4.2: Springs Types of springs – Laminated and coiled springs and applications — Difference between open and closely coiled helical springs – closely	7
	hollow shafts – power transmitted – Definition – Polar modulus – Torsional rigidity – strength and stiffness of shafts – comparison of hollow and solid shafts in weight and strength considerations – Advantages of hollow shafts over solid shafts - Problems. Chapter: 4.2: Springs Types of springs – Laminated and coiled springs and applications — Difference between open and closely coiled helical springs – closely coiled helical spring subjected to an axial load - problems to determine	7
V	hollow shafts – power transmitted – Definition – Polar modulus – Torsional rigidity – strength and stiffness of shafts – comparison of hollow and solid shafts in weight and strength considerations – Advantages of hollow shafts over solid shafts - Problems. Chapter: 4.2: Springs Types of springs – Laminated and coiled springs and applications — Difference between open and closely coiled helical springs – closely coiled helical spring subjected to an axial load - problems to determine shear stress, deflection, stiffness and resilience of closed coiled helical	7
V	hollow shafts – power transmitted – Definition – Polar modulus – Torsional rigidity – strength and stiffness of shafts – comparison of hollow and solid shafts in weight and strength considerations – Advantages of hollow shafts over solid shafts - Problems. Chapter: 4.2: Springs Types of springs – Laminated and coiled springs and applications — Difference between open and closely coiled helical springs – closely coiled helical spring subjected to an axial load - problems to determine shear stress, deflection, stiffness and resilience of closed coiled helical springs.	7
V	hollow shafts – power transmitted – Definition – Polar modulus – Torsional rigidity – strength and stiffness of shafts – comparison of hollow and solid shafts in weight and strength considerations – Advantages of hollow shafts over solid shafts - Problems. Chapter: 4.2: Springs Types of springs – Laminated and coiled springs and applications — Difference between open and closely coiled helical springs – closely coiled helical spring subjected to an axial load - problems to determine shear stress, deflection, stiffness and resilience of closed coiled helical springs. SF AND BM DIAGRAMS OF BEAMS AND THEORY OF BENDING	
V	hollow shafts – power transmitted – Definition – Polar modulus – Torsional rigidity – strength and stiffness of shafts – comparison of hollow and solid shafts in weight and strength considerations – Advantages of hollow shafts over solid shafts - Problems. Chapter: 4.2: Springs Types of springs – Laminated and coiled springs and applications — Difference between open and closely coiled helical springs – closely coiled helical spring subjected to an axial load - problems to determine shear stress, deflection, stiffness and resilience of closed coiled helical springs. SF AND BM DIAGRAMS OF BEAMS AND THEORY OF BENDING Chapter: 5.1: SF and BM diagrams	

loadings – Relationship between load, force and bending moment at a section – shear force diagram and bending moment diagram of cantilever and simply supported beam subjected to point load and uniformly distributed load (UDL) – Determination of Maximum bending moment in cantilever beam and simply supported beam when they are subjected to point load and uniformly distributed load.

Chapter: 5.2: Theory of bending

Theory of simple bending - Assumptions - Neutral axis - bending stress distribution - moment of resistance - bending equation - M/I=f/y=E/R - Definition - section modulus - rectangular and circular sections - strength of beam - simple problems involving flexural formula for cantilever and simply supported beam.

Reference Books:

- 1. Strength of Materials, R. S. Khurmi, S.Chand & Co., Ram Nagar, New Delhi.
- Strength of Materials, S. Ramamrutham, 15th Edition 2004, DhanpatRai Pub. Co., New Delhi.
- 3. Strength of Materials, R.K. Bansal, Laxmi Publications Pvt. Ltd., New Delhi, 3rd Edition, 2010.
- 4. Strength of materials, S.S.Rattan, Tata Mcgraw hill, New Delhi,2008, ISBN 9780070668959,
- 5. Strength of Materials, B K Sarkar, I Edition, 2003Tata Mcgraw hill, New Delhi.
- 6. Engineering mechanics, R.K. Bansal, Laxmi Publications Pvt. Ltd., New Delhi, 2nd Edition, 2007.

7

STATE BOARD OF TECHNICAL EDUCATION &TRAINING, TAMILNADU DIPLOMA IN ENGINEERING / TECHNOLOGY SYLLABUS

N-SCHEME

(To be implemented for the students admitted from the year 2020 - 2021 onwards)

Course Name : 1020 Diploma in Mechanical Engineering

Subject Code : 4020320

Semester : III

Subject Title : Manufacturing Technology - I

TEACHING AND SCHEME OF EXAMINATION

No of weeks per semester: 16 weeks

Subject	Instructions Examination		Instructions			
4020320	Hours	Hours /		Marks		
1020020			Internal	Board		Duration
Manufacturing	/ Week	Semester	Assessment	Examinations	Total	
Technology - I	_			1001	400	
3,	5	80	25	100*	100	3 Hrs.

^{*} Examinations will be conducted for 100 marks and it will be reduced to 75 marks for result.

Topics and Allocation of Hours

Unit No	Topics	Hours
I	Casting Processes	15
II	Joinng Processes	15
III	Bulk Deformation Processes and Heat Treatment	15
IV	Manufacturing of Plastic Componenets and Powder Metalurgy	15
V	Centre Lathe and Special Purpose Lathe	13
	Test and Model Exam	7
	Total	80

RATIONALE:

Manufacturing, the major and the most important aspect in industries needs utmost care and attention. Knowledge about various processes and allied areas will be of great use to the personnel involved in production. This will provide the students an opportunity to skill themselves for the industrial scenario.

OBJECTIVES:

- · Acquire Knowledge about types of pattern, casting, and moulding.
- Describe the various casting processes.
- Knowledge about various welding process and its working principle.
- · Appreciate the safety practices used in welding.
- · Acquire knowledge about various forming technologies.
- Knowledge about the lathe and its working parts.
- Describe the functioning of semi-automatic lathes.

4020320 MANUFACTURING TECHNOLOGY - I DETAILED SYLLABUS

Contents: Theory

Unit	Name of the Topics	Hours
I	CASTING PROCESSES	
	Chapter: 1.1: Patterns	3
	Definition – pattern materials – factors for selecting pattern materials –	
	Types of Pattern - solid piece, split patterns, loose piece, match plate,	
	sweep, skeleton, segmental, shell - pattern allowances - core prints.	
	Chapter: 1.2: Moulding	6
	Definition - moulding boxes, moulding sand - ingredients - silica - clay	
	- moisture and miscellaneous materials - properties of moulding sand -	
	sand additives - moulding sand preparation - moulding tools - mixing -	
	tempering and conditioning - types of moulding - green sand - dry sand	
	- machine moulding -Top and bottom squeezer machines - Jolting	
	machines - sand slinger- core - CO ₂ core making - types of core - core	
	boxes.	

	Chapter: 1.3: Casting	6
	Definition - sand casting using green sand and dry sand - gravity die	
	casting - pressure die casting - hot and cold chamber processes -	
	centrifugal casting - continuous casting - chilled casting - malleable	
	casting - melting of cast iron - cupola furnace - melting of nonferrous	
	metals - crucible furnace melting of steel - arc furnaces - induction	
	furnaces - instrument for measuring temperature - optical pyrometer -	
	thermo electric pyrometer - cleaning of casting - tumbling, trimming,	
	sand and shot blasting - defects in casting - causes and remedies -	
	safety practices in foundry.	
II	JOINING PROCESSES	
	Chapter: 2.1: Arc Welding	5
	Definition - arc welding equipment - arc welding methods - carbon arc,	
	metal arc, Metal Inert gas (MIG), Tungsten inert gas (TIG), Atomic	
	hydrogen, Plasma arc, Submerged arc and Electro slag welding.	
	Chapter: 2.2: Gas welding	10
	Definition Gas Welding Equipment- Oxy and acetylene welding - Three	
	types of flame- resistance welding - classification of resistance welding	
	- butt - spot - seam - projection welding - welding related processes -	
	oxy and acetylene cutting - arc cutting - hard facing bronze welding -	
	soldering and brazing special welding processes - cast iron welding -	
	thermit welding - solid slate welding, ultrasonic, diffusion and explosive	
	welding - explosive cladding - modern welding, electron beam and laser	
	beam welding - types of welded joints - merits and demerits of welded	
	joints - inspection and testing of welded joints - destructive and	
	nondestructive types of tests - magnetic particle test - radiographic and	
	ultrasonic test defects in welding - causes and remedies - safety	
	practices in welding .	
III	BULK DEFORMATION PROCESSES AND HEAT TREATMENT	
	Chapter: 3.1: Forming	7
	Hot working, cold working – advantages of hot working and cold	
	working- hot working operations - rolling, forging, smith forging, drop	
		i .

	forging, upset forging, press forging - roll forging Press working : Types	
	of presses - Mechanical and Hydraulic presses - press tool and	
	accessories - press working operations - bending operations - angle	
	bending - curling - drawing - shearing operations - blanking, piercing,	
	trimming - notching - lancing.	
	Chapter: 3.2: Heat treatment	8
	Heat treatment processes – purpose – procedures – applications of	
	various heat treatment processes - Iron - carbon equilibrium diagram -	
	full annealing - process annealing stress relief annealing - spherodising	
	annealing - isothermal annealing - normalizing - hardening - tempering	
	- quenching medium - different types and their relative merits - case	
	hardening – pack carburizing – cyaniding – nitriding – induction	
	hardening and flame hardening.	
IV	MANUFACTURING OF PLASTIC COMPONENTS AND POWDER	
	METALLURGY	
	Chapter: 4.1: Plastic Components	3
	Types of plastics-Engineering plastics – thermosets – composite -	
	structural foam, elastomers - polymer alloys and liquid crystal polymers.	
	Chapter: 4.2: Processing of Plastics	6
	Extrusion-general features of single screw extrusion - twin screw	
	extruders and types-Injection moulding types : Plunger type	
	Reciprocating screw injection - details of injection mould - structural foam	
	injection mould - sandwich moulding - gas injection moulding - injection	
	moulding of thermosetting materials calendaring and rotational moulding.	
	Design consideration for plastic components.	
	Chapter: 4.3: Powder Metallurgy	6
	Methods of manufacturing metal powders - atomization, reduction and	
	electrolysis deposition - compacting - sintering - sizing - infiltration -	
	mechanical properties of parts made by powder metallurgy - design	
	rules for the power metallurgy process.	
V	CENTRE LATHE AND SPECIAL PURPOSE LATHES	
	Chapter: 5.1: Centre Lathe	5
	Centre lathe: specifications - simple sketch with principal parts. Head	

stock: back geared type – all geared type - description only. Working principale of tumbler gear mechanism, quick change gear box, apron mechanism, carriage cross slide. Feed mechanism: automatic feed, longitudinal feed and cross feed. Construction and working of tail stock. work holding device: face plate – three jaw chuck – four jaw chuck – catch plate and carrier – center. Operations: straight turning – step turning - taper turning – knurling-Thread cutting - Facing – Boring – chamfering. Cutting speed – feed - depth of cut.

Chapter: 5.2: Semi-Automatic Lathes

Types of semi-automatic lathes - capstan and turret lathes - difference between turret and capstan.

Chapter: 5.3: Automatic Lathes

Automatic lathe – Construction and working principle of single spindle automatic lathe – automatic screw cutting machines – multi spindle automatic lathes.

Reference Books:

- Elements of workshop Technology Volume I & II Hajra Chowdry & Bhattacharaya - IIth Edition - Media Promoters & Publishers Pvt. Ltd., Seewai Building `B', 20-G, Noshir Bharucha Marg, Mumbai 400 007 – 2007.
- Introduction of basic manufacturing processes and workshop technology Rajendersingh - New age International (P) Ltd. Publishers, 4835/24, Ansari Road, Daryaganj, New Delhi – 110002.
- 3. Manufacturing process Begeman 5th Edition -McGraw Hill, New Delhi 1981.
- Workshop Technology- WAJ Chapman Volume I, II, & III Vima Books Pvt.
 Ltd., 4262/3, Ansari Road, Daryaganj, New Delhi 110 002.
- Workshop Technology Raghuwanshi Khanna Publishers. Jain & Gupta,
- Production Technology, Edn. XII, Khanna Publishers, 2-B, North Market, NAI Sarak, New Delhi 110 006 - 2006
- Production Technology P. C. SHARMA Edn. X S.Chand & Co. Ltd., Ram Nagar, New Delhi 110 055 - 2006
- 8. Production Technology HMT Edn. 18 published by Tata McGraw Hill publishing Co. Ltd., 7 West Patel nagar, New Delhi 110 008. 2001.

4

4

STATE BOARD OF TECHNICAL EDUCATION &TRAINING, TAMILNADU DIPLOMA IN ENGINEERING / TECHNOLOGY SYLLABUS

N-SCHEME

(To be implemented for the students admitted from the year 2020 - 2021 onwards)

Course Name : 1020 Diploma in Mechanical Engineering

Subject Code : 4020330

Semester : III

Subject Title : Measurements and Metrology

TEACHING AND SCHEME OF EXAMINATION

No of weeks per semester: 16 weeks

Subject	Instructions			Examination		
4020330	Hours	Hours /		Marks		
1020000			Internal	Board		Duration
Measurements	/ Week	Semester	Assessment	Examinations	Total	
and Metrology	5	80	25	100*	100	3 Hrs.

^{*} Examinations will be conducted for 100 marks and it will be reduced to 75 marks for result.

Topics and Allocation of Hours

Unit No	Topics	Hours
I	Basic Concepts of Measurements	15
II	Linear and Angular Measurements	15
III	Form Measurement	15
IV	Advances in Metrology	14
V	Measurement of Mechanical Parameters	14
	Test and Model Exam	7
	Total	80

RATIONALE:

Measurements and metrology are the basic and prominent tools in all the industries in the present scenario. The students should be trained not only in manufacturing also they should have knowledge about the various measuring instruments which is used in industries. This will provide the students an opportunity to skill themselves for how to handle the various metrological equipment available to measure the dimensions of the components.

OBJECTIVES

- Study about the basic concepts of measurements.
- · Acquire knowledge about precision and accuracy.
- Describe about the various linear and angular measurements.
- Acquire knowledge about the measurement of screw threads and gears.
- Study about the laser metrology and computer in metrology.
- Describe the measurement of mechanical parameters force, power and flow.

4020330 MEASUREMENTS AND METROLOGY DETAILED SYLLABUS

Contents: Theory

Unit	Name of the Topics	Hours
I	BASIC CONCEPTS OF MEASUREMENTS	
	Chapter: 1.1: Introduction	7
	Basic units - system concepts used in measuring technology -	
	measuring instruments - length, angles and surface - scope of	
	Metrology - standardization - international standardization, the	
	bureau of Indian standards - legal Metrology - definition -	
	applications - important elements of measurements - methods of	
	measurements - needs for inspection - need for measurement -	
	important terminology.	
	Chapter: 1.2: Precision and accuracy	8
	Precision - definition - accuracy - definition - difference between	
	precision and accuracy - factors affecting the accuracy of the	
	measuring system - general rules for accurate measurements -	

	precautions for use of instruments so as to avoid in accuracy in	
	i ·	
	measurements - reliability - definition - error - definition - sources of	
	errors - classification of error - compare systematic error and	
	random error - selection of measuring instruments - symbols for	
	metallurgical terms (ASME and ISO).	
II	LINEAR AND ANGULAR MEASUREMENTS	
	Chapter: 2.1: Linear measurements	7
	Classification of linear measurement instrument - construction and	
	the principles only - Steel rule - callipers - outside calliper, inside	
	calliper, Jenny caliper - combination set - feeler gauge - pitch screw	
	gauge - Vernier caliper - digital caliper - Vernier height gauge-	
	micrometer - inside micrometer - thread micrometer - optical	
	micrometer - light wave micrometer - possible sources of errors in	
	micrometers - slip gauges - requirements - Indian standard - care	
	and use.	
	Chapter: 2.2: Angular measurements	8
	Introduction - vernier bevel protractor - universal bevel protractor -	
	optical bevel protractor. Sine bar - types - uses and limitations -	
	working principle of clinometer, autocollimator, angle dekkor.	
	Comparators - uses - application - classification of comparator -	
	mechanical comparator, optical comparator, electrical comparator,	
	pneumatic comparator - principles - advantages and disadvantages -	
	compare comparator with measuring instruments - compare	
	electrical and mechanical comparators.	
III	FORM MEASUREMENT	
	Chapter: 3.1: Measurement of screw threads	5
	Screw thread terminology - error in thread - measurement of various	
	elements of thread (description only) - thread gauges - classification	
	- plug screw gauges, ring screw gauges, caliper gauges - adjustable	
	thread gauge - gauging of taps - function of various types of gauges	
	- floating carriage micrometer.	
	Chapter: 3.2: Measurement of gears	10
	Introduction - types of gear - gear terminology - gear errors - spur	
	J. 5 5 5 5 5 5 5 5 5 5 5 5 5 5 5 5 5 5 5	

gear measurement - run out, tooth measurement, profile measurement, lead checking, backlash checking, tooth thickness measurement - vernier gear tooth caliper - David brown tangent comparator - constant chord method - measurement of concentricity, alignment checking - Parkinson gear tester - Rolling gear testing machine - radius measurement - radius of circle - surface finish measurement - classification of geometrical irregularities - elements of surface texture - methods of measuring surface finish - measuring surface roughness - tracer type profilogram - double microscope.

IV ADVANCES IN METROLOGY

Chapter: 4.1: Laser Metrology

Basic concepts of lasers - types of lasers - uses, advantages and applications - laser telemetric system - laser and LED based distance measuring instruments - scanning laser gauge - photodiode array imaging - diffraction pattern technique - laser triangulation sensors - two frequency laser interferometer - gauging wire diameter from the diffraction pattern formed in laser - interferometry - use of laser in interferometry - interferometer - standard interferometer, single beam interferometer, AC interferometer, Michelson interferometer, dual frequency laser interferometer - Twyman green interferometer - applications.

Chapter: 4.2: Computer in Metrology

Coordinating measuring machine - introduction - types of measuring machines - types of CMM - futures of CMM - causes of errors in CMM - 3 co-ordinate measuring machine - performance of CMM - applications - advantages disadvantages - computer controlled coordinating measuring machine - mechanical system of computer controlled CMMs - trigger type probe system, measuring type prop system, features of CNC and CMM - features of CMM software - factors affecting CMM - digital devices - Computer based inspection - Computer aided inspection using robots.

7

7

V	MEASUREMENT OF MECHANICAL PARAMETERS	
	Chapter: 5.1: Force	6
	Measurement of force - Direct methods - equal arm balance,	
	unequal arm balance, multiple lever system, pendulum scale -	
	indirect methods - electromagnetic balance - load cells - hydraulic	
	load cell, pneumatic load cell, strain gauge load cell, shear type load	
	cell, electronic weighing system. Torque measurement - torque	
	measurement using strain gauge - laser optical torque measurement	
	- stroboscope for torque measurement.	
	Chapter: 5.2: Measurement of power	4
	Mechanical dynamometer - DC dynamometer - inductor	
	dynamometer - hydraulic dynamometer - diaphragm pressure	
	sensor - deform cage with LVDT - diaphragm gauge with strain	
	gauges - piezoelectric sensors.	
	Chapter: 5.3: Measurement of flow	4
	Types of flow metres - rotameter, electromagnetic flow metre, hot	
	wire anemometer, ultrasonic flow metre, laser Doppler anemometer	
	(LDA) - reference beam mode, interference French mode.	

Reference Books:

- 1. Mechanical Measurements and Instrumentation, Rajput R K, S.K.Kataria and Sons.
- 2. Mechanical Measurement and Control, Jalgaonkar R.V, Everest Publishing House.
- 3. Mechanical and Industrial Measurements, Jain R K, Khanna Publications.
- 4. Instrumentation Devices and Systems, Narang C S, Tata McGraw Hill Publications.
- 5. Instrumentation, Measurement and Analysis, Nakra B.C, Chaudhary K.K, Tata McGraw Hill Publications.

N-SCHEME

(To be implemented for the students admitted from the year 2020 - 2021 onwards)

Course Name : 1020 Diploma in Mechanical Engineering

Subject Code : 4020340

Semester : III

Subject Title : Thermal Engineering - I

TEACHING AND SCHEME OF EXAMINATION

No of weeks per semester: 16 weeks

Subject	Insti	ructions	Examination			
4020340	Hours Hours /			Marks		
1020010			Internal	Board		Duration
Thermal	/ Week	Semester	Assessment	Examinations	Total	
Engineering - I		00	25	100*	100	2 1 1 1 1 2
	5	80	25	100*	100	3 Hrs.

^{*} Examinations will be conducted for 100 marks and it will be reduced to 75 marks for result.

Topics and Allocation of Hours

Unit No	Topics	Hours					
	Basics of Thermodynamics and Thermodynamic processes						
•	of Perfect Gases						
II	Thermodynamic Air Cycles and Heat Transfer	15					
III	Internal Combustion Engines	15					
IV	Fuels & Combustion of Fuels and Performance of IC Engines	15					
V	Refrigeration and Air Conditioning	13					
	Test and Model Exam	7					
	Total	80					

RATIONALE:

The growth of industries in the areas of Automobile and thermal power generation is the contemporary need of the present day. For these industries Knowledge on the concept of Thermodynamics, Thermodynamic Processes, Steady flow energy equation and study of fuels, IC Engines and performance of IC Engines are vital.

OBJECTIVES:

- · Explain the basics of systems and laws of thermodynamic and
- Thermodynamic processes.
- Explain different type of fuels and their combustion phenomenon.
- Explain the types, functions and the performance tests of IC engines.
- Explain vapour compression refrigeration system.
- Explain vapour absorption refrigeration system.
- Compare the properties and applications of various refrigerants.
- · Describe the equipment used for air conditioning.

4020340 THERMAL ENGINEERING - I <u>DETAILED SYLLABUS</u>

Contents: Theory

Unit	Name Of The Topic						
I	BASICS OF THERMODYNAMICS AND THERMODYNAMIC	5					
	PROCESSES OF PERFECT GASES						
	Introduction - definitions and units of mass, weight, volume, density,						
	work -power- energy - types- specific weight, specific gravity and						
	specific volume - pressure - units of pressure -temperature -						
	absolute temperature - S.T.P and N.T.P conditions - heat -specific						
	heat capacity at constant volume and at constant pressure - law of						
	conservation of energy - thermodynamic system- types -						
	thermodynamic equilibrium - properties of systems - intensive and						
	extensive properties -State of System- process - cycle - point and						
	path functions - zeroth, first and second laws of thermodynamics.						
	Description of basic concepts only.						

	Perfect gases - laws of perfect gases - Boyle's, Charles', Joule's,	5
	Regnault's and Avogadro's laws -General Gas Equation-	
	characteristic gas equation - relation between specific heats and gas	
	constant – universal gas constant -Thermodynamic Processes-	
	Change in Internal Energy- enthalpy -change in enthalpy - entropy -	
	change in entropy - general equations for change in entropy.	
	Description only.	
	Constant volume, constant pressure, isothermal, isentropic (reversible	5
	adiabatic) - Description and problems. Polytropic (derivation only),	
	hyperbolic (derivation only) - P-V and T-S diagrams, work done,	
	change in internal energy, heat transfer, change in enthalpy, change	
	in entropy for various processes - Free expansion and throttling	
	processes.	
II	THERMODYNAMIC AIR CYCLES AND HEAT TRANSFER	
	Air cycles – air standard efficiency – reversible and irreversible	5
	processes -assumptions in deriving air standard efficiency - Carnot	
	cycle - Otto cycle -Joule cycle - Diesel cycle - comparison of Otto	
	cycle and Diesel cycle -Comparison of ideal and actual p-V diagrams	
	of Otto and Diesel cycles -problems.	
	Modes of heat transfer - heat transfer by conduction - Fourier's Law-	5
	- heat transfer by convection -heat exchanger - Parallel flow and	
	Counter flow- heat transfer by radiation - Description only.	
	Steady flow system - control volume - steady flow energy equation -	5
	assumptions -Engineering applications of steady flow energy	
	equation - non flow energy equation. Description only.	
III	INTERNAL COMBUSTION ENGINES	
	Internal combustion engines. Classifications of I.C Engines –	10
	components of I.C Engines and functions material and method of	
	manufacturing - four stroke cycle petrol and diesel engines - two	
	stroke cycle petrol and diesel engines - comparison of four stroke and	
	two stroke engines - Comparison of petrol and diesel engines - valve	
	timing diagram for four stroke petrol and diesel engines – port timing	
	diagram for two stroke petrol and diesel engines. Layout of fuel	

	supply system in petrol engines - A.C. mechanical fuel pump - simple	
	carburetor - layout of fuel supply system in diesel engine- single	
	acting fuel feed pump - CAV fuel injection pump - fuel injectors -	
	types of nozzles -fuel filters. Ignition systems - battery coil ignition	
	systems - magneto ignition system - MPFI and CRDI System.	
	Governing of I.C. engines - quantity and quality governing - cooling	5
	systems - air cooling - water cooling. Lubrication system - properties	
	of lubricants -types of lubrication systems - high pressure Lubrication	
	system - oil pump (Gear & Rotor Pumps) and oil filters.	
IV	FUELS &COMBUSTION OF FUELS AND PERFORMANCE OF I.C	15
	ENGINES	
	Classifications of fuels - merits and demerits - requirements of a good	
	fuel -combustion equations - stoichiometric air required for complete	
	combustion of fuels - excess air - products of combustion - analysis	
	of exhaust gases - Exhaust gas analyser - calorific value of fuels -	
	higher and lower calorific values - Dulong's formula - determination	
	of calorific value - Bomb and Junker's calorimeter. Description only.	
	Testing - thermodynamic and commercial tests - indicated power -	
	brake power - friction power - efficiencies of I.C. engines - indicated	
	thermal ,brake thermal, mechanical and relative efficiencies - Specific	
	fuel consumption - problems - Morse test - heat balance sheet -	
	procedure and problems.	
V	REFRIGERATION AND AIR CONDITIONING	10
	Refrigeration - refrigerators and heat pumps - types and applications	
	of refrigeration Systems - refrigerating effect - unit of Refrigeration -	
	C.O.P. – actual C.O.P. Air Refrigeration System – reversed Carnot	
	cycle - C.O.P of refrigerator, heat pump & Heat Engines. Bell-	
	coleman cycle - Vapour compression refrigeration system - vapour	
	absorption system - Comparision - refrigerants - properties.	
	Description only.	
	Psychrometry - psychometric properties - dry air - moist air - water	5
	vapour - saturated air - dry bulb temperature - wet bulb temperature	
	- wet bulbdepression - dew point temperature - dew point	

depression - humidity - specific and relative humidity - psychrometric chart - psychrometric processes - sensible heating and cooling - Bypass Factor - humidification - dehumidification - Mixing of Air Stream. Air conditioning - classification and applications of air conditioning system - room air conditioning - central air conditioning - comparison - comfort and industrial air conditioning - factors to be considered in air conditioning - loads encountered in air conditioning systems. Description only.

Reference Books:

- 1. Thermal Engg, R.K.Rajput, 8th Edition, Laxmi publications Pvt Ltd., New Delhi.
- Applied Thermodynamics, P.K. Nag, 2nd Edition, TATA Mcgraw Hill Publishing Company, New Delhi.
- Thermal Engineering, R.S. Khurmi and J.K. Gupta, 18th Edition, S. Chand & Co. New Delhi.
- 4. Thermal Engineering, P.L Ballaney, 24th Edition Khanna Publishers, New Delhi.
- 5. Thermal Engineering, B.K. Sarkar, 3rd Edition, Dhanpat Rai & Sons New Delhi.
- Applied Thermodynamics, Domkundwar and C.P Kothandaraman, 2ndEdition Khanna publishers, New Delhi.

Blank Page

N - SCHEME

(To be implemented for the students admitted from the year 2020 - 2021 onwards)

Course Name : 1020 Diploma in Mechanical Engineering

Subject Code : 4020350

Semester : III

Subject Title : Machine Drawing and CAD Practical

TEACHING AND SCHEME OF EXAMINATION

No of weeks per semester: 16 weeks

Subject	Inst	ructions	Examination			
4020350	020350 Hours Hours / Marks					
Machine Drawing and	/ Week Semester		Internal Assessment	Board Examinations	Total	Duration
CAD Practical	4	64	25	100*	100	3 Hrs.

^{*} Examinations will be conducted for 100 marks and it will be reduced to 75 marks for result.

RATIONALE:

Mechanical Engineering Diploma Engineer is expected to possess a thorough understanding of drawing, which includes clear visualization and proficiency in reading and interpreting a wide variety of production drawing. Manufacturing of various parts start from the basic drawing of components. The assembly of components is also carried out from the drawing. So drawing is an important subject to be studied by the students to carry and complete the production and assembly process successfully.

OBJECTIVES:

- To learn the parts and assembly of the machine components.
- To appreciate the need for sectional view and types of sections.
- · To draw sectional views.
- To practice manual drawing

- · To use Computer Aided Drafting.
- To prepare geometrical model of various machine elements.
- To draw the different views of machine elements.
- To interpret the drawing in engineering field and illustrate three dimensional objects.

4020350 MACHINE DRAWING AND CAD PRACTICAL <u>DETAILED SYLLABUS</u>

Contents: Practical

PART-A: MANUAL DRAWING PRACTICE

Sectioning - sectional views - representation of sectional plane - hatching - inclination - spacing - hatching large areas - hatching adjacent parts - full section - half section - types of half sections - conventional representation of materials in section - Dimensioning.

Detailed drawings of the machine parts are given to students to assemble and draw any two views of the machine elements in the Drawing Sheet with dimensions. Front View /Full Section / Half SectionFront Viewand Top View / Left Side View / Right Side View.

PART-B: COMPUTER AIDED DRAFTING (CAD)

CAD applications - Hardware requirement - Software requirement - CAD screen interface - menus - Toolbars - types of co-ordinate system - Creating 2D objects - Using draw commands - Creating text - Drawing with precision - Osnap options - drafting settings - drawing aids - Fill, Snap, Grid, Ortho lines - Function keys - Editing and modify commands - Object selection methods - Erasing object - Oops - Cancelling and undoing a command - Copy - Move - Array - Offset - Scale - Rotate - Mirror - Break - Trim - Extend - Explode. Divide - Measure - stretch - Lengthen - Changing properties - Color - line types - LTscale - Matching properties - Editing with grips - Pedit - Ddedit - Mledit - Basic dimensioning - Editing dimensions - Dimension styles - Dimension system variables. Machine drawing with CAD. Creation of blocks - Wblock - inserting a block - Block attributes - Hatching - Pattern types - Boundary hatch - working with layers - Controlling the drawing display - Blipmode - View group commands - Zoom, redraw, regen,

regenauto, pan, viewers - Realtime zoom. Inquiry groups - calculating area - Distance - Time - Status ofdrawing - Using calculator. Plot

Detailed drawings of the machine parts are given to students to assemble and create two views of the machine elements in the CAD package with dimensions. Front View / Sectional Front View (Full Section / Half Section) and Top View / Left Side View / Right Side View.

EXERCISE:

Draw the Front View / Sectional Front View (Full Section / Half Section) and Top View / Left Side View / Right Side View for the following given part drawing of the components after assemble in the drawing sheet and CAD package.

- 1. Sleeve & Cotter joint
- 2. Screw jack
- 3. Plummer Block
- 4. Simple Eccentric
- 5. Machine Vice
- 6. Protected type flanged coupling

Reference Books:

- 1. A Textbook of Machine Drawing, Pritam Singh Gill, S.K.Kataria & Sons.
- 2. Machine Drawing, N.D.Bhatt, V.M.Panchal, Charoter Publishing House.
- Introducing Autocad 2010 and Autocad LT 2010, George Omura, Wiley India Pvt. Ltd.
- 4. A Textbook of Engineering Drawing, R.B.Gupta, Satya Prakasan, Technical India Publications.
- 5. Engineering Drawing, D.N. Ghose, Dhanpat Rai &Sons, Delhi

Internal Mark Allocation

Note:

All the students should maintain the observation cum record note book / manual as per the regulation. The printout of the actual CAD output created by the student during practice should be pasted for every exercise in the observation cum record note work.

For every exercise, manual drawing sheet (Two views) should be submitted and evaluated for 50 Marks. (Front view – 30 Marks and Top view/Side view – 20 Marks). The average of the six exercises should be converted to 10 Marks.

Drawing Sheet (Six Exercise Average) - 10 Mark
Observation and Record work - 10 Mark
Attendance - 05 Marks
Total - 25 Marks

BOARD EXAMINATION

Note: All the exercises should be completed by Manual and CAD. All the exercise should be given for examination, the students are permitted to select by lot or the question paper from DOTE should be followed. Observation cum Record note book should be submitted during examination along with the drawing file. Part A and Part B should be completed for the examination.

PART A: Manual Drawing in the Drawing sheet

Draw the assemble Front View / Sectional Front View (Full Section / Half Section) for the given part drawing of the components in the drawing sheet.

PART B: Computer Aided Drafting in the CAD package

Create the assemble Front View / Sectional Front View (Full Section / Half Section) and Top View / Left Side View / Right Side View for the given part drawing of the components in any one of the CAD package.

DETAILLED ALLOCATION OF MARKS

Manual Drawing in Drawing sheet : 30 marks

Assemble Front view 30

Computer Aided Drafting : 60 marks

Drafting 20
Assembly 20
Dimensioning 20

Viva-voce : 10 marks
Total : 100 marks

LIST OF EQUIPMENT

(To accommodate a batch of 30 students in Practice / Board Examinations)

1. Personal computer – 30 Nos.

2. Printer – 1 No.

3. Required Software's: CAD Package - Sufficient to the strength.

Blank Page

N - SCHEME

(To be implemented for the students admitted from the year 2020 - 2021 onwards)

Course Name : 1020 Diploma in Mechanical Engineering

Subject Code : 4020360

Semester : III

Subject Title : Manufacturing Technology - I Practical

TEACHING AND SCHEME OF EXAMINATION

No of weeks per semester: 16 weeks

Subject	Insti	ructions	Examination			
4020360	Hours	Hours /		Marks		
Manufacturing Technology - I Practical	/ Week	Semester	Internal Assessment	Board Examinations	Total	Duration
	4	64	25	100*	100	3 Hrs.

^{*} Examinations will be conducted for 100 marks and it will be reduced to 75 marks for result.

OBJECTIVES:

- Identify the parts of a center lathe
- Identify the work holding devices
- Set the tools for various operations
- Operate the lathe and Machine a component using lathe
- Identify the tools used in foundry.
- Identify the tools and equipments used in welding
- · Prepare sand moulds for different patterns.
- Perform welding operation to make different types of joints.
- · Identify the different welding defects.
- · Appropriate the safety practices used in welding

4020360 MANUFACTURING TECHNOLOGY - I PRACTICAL <u>DETAILED SYLLABUS</u>

Contents: Practical

<u>Lathe:</u> Study of Lathe parts and its fuctions – Operations - Plain Turning, Step Turning, Taper turning, Knurling, Thread cutting, Bushing, Ecentric Turning

Foundry: Study of foundry - green sand - properties - patterns - Types - Solid Pattern - Stepped pulley, Bearing top, Gear wheel. Split Pattern - T Pipe, Bent Pipes, Dumbles - Loose Piece pattern - Dovetail - Core - Cores sand - Cylindrical core making

Welding Exercises

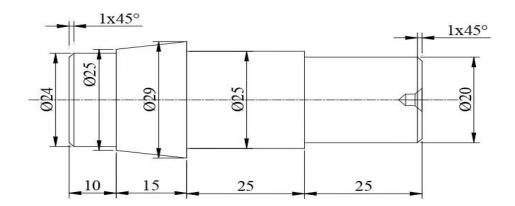
Arc welding principles and components - Arc Welding - Lap Joint - Butt Joint, T Joint, Corner joint. Gas welding equipments - components - Gas welding - Lap Joint, Butt Joint, T Joint, Corner Joint. Gas cutting - Spot Welding

Exercises

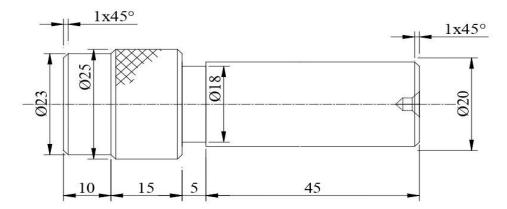
PART A - Lathe Exercises

Note: All Dimensions are in mm. All linear dimensions in \pm 0.5mm tolerance. All cylindrical dimensions in \pm 0.2mm tolerance. Estimate the cost of the job for following exercises for M.S. round rod with suitable raw material for the final size. Final job of the raw material should be retained for verification. (student wise or batch wise).

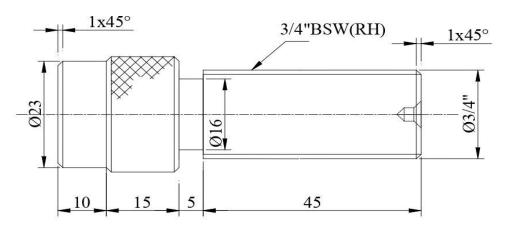
1. Prepare the specimen and make the Step turning & Taper turning as shown in figure using the Lathe.



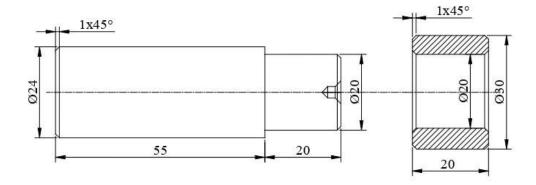
2. Prepare the specimen and make the Step turning & Knurling as shown in figure using the Lathe.



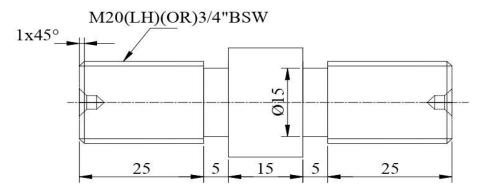
3. Prepare the specimen and make the Step turning &BSW Thread cutting as shown in figure using the Lathe.



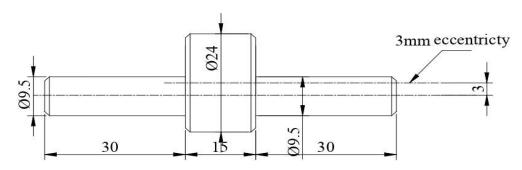
4. Prepare the specimen and make the Shaft and Bush as shown in figure using the Lathe.



5. Prepare the specimen and make the Step turning & BSW and Metric Thread cutting as shown in figure using the Lathe.



6. Prepare the specimen and make the Eccentric turning as shown in figure using the Lathe.



PART B - Exercises

- 1. Prepare the green sand moulding using any one Solid Pattern in the foundry.
- 2. Prepare the green sand moulding using any one Split Pattern in the foundry.
- 3. Prepare the green sand moulding using any one Loose Piece pattern in the foundry.
- 4. Prepare the specimen and make the Lap joint by the Arc Welding (Both side welded). (Raw material 25mm X 6mm MS flat)
- 5. Prepare the specimen and make the corner joint by the Gas Welding. (Raw material 25mm X 3mm MS sheet)
- 6. Prepare the specimen and make the joint by the Spot welding.

BOARD EXAMINATION

Note:

- All the exercises in both sections have to be completed. Two exercises will be given for examination by selecting one exercise from PART A and one exercise from PART B.
- All the exercises should be given in the question paper and students are allowed to select by a lot or Question paper issued from the DOTE should be followed.
- All regular students appearing for first attempt should submit record notebook for the examination.
- The external examiner should verify the availability of the facility for the batch strength before commencement of practical examination.
- The external examiner should verify the working condition of machinery's / equipment before commencement of practical examination.

DETAILED ALLOCATION OF MARKS

Part - A	:	55 marks
Procedure / Preparation	10	
Machining / Dimensions	35	
Finishing	10	
Part - B	:	40 marks
Procedure / Preparation	10	
Machining / Dimensions	25	
Finishing	5	
Viva voce	:	05 marks
Total	:	100Marks

LIST OF EQUIPMENT

(To accommodate a batch of 30 students in Practice / Board Examinations)

	•
1. Center Lathe 4 ½ 'Bed length	– 10 No's
2. 4 Jaw / 3 Jaw Chucks	- required Numbers
3. Chuck key (10 mm x 10 mm size)	- 10 No's
4. Box spanner	– 1 No's
5. Cutting Tool H.S.S ¼ " X ¼ " X 4 " long	- 10 No's
6. Pitch gauge	- 5 Nos
7. Vernier Caliper (0-25 and 25-50)	- 5 Nos each
8. Micrometer, Inside and Outside(0-25 and 25-50)	- 5 each
9. Vernier Height Gauge(300mm)	- 1 no
10. Snap gauge	- 1 set
11. Gear tooth Vernier	- 1 No
12. Parallel Block	- 2 Nos
13. Steel Rule (0-150)	– 10 Nos.
14. Outside and Inside Calipers	- 10 Nos. each
15. Thread gauge	– 5 Nos.
16. Bevel Protractor	– 1 No
17. Jenny Caliper	– 5 Nos.
18. Dial Gauge with Magnetic Stand	– 5 Nos.
19. Marking Gauge	– 10 Nos.
20. Safety Glass	– 10 Nos.
21. Arc welding booth	– 2 No's
with oil /air cooledwelding transformer withacce	essories
22. Gas welding unit (Oxygen and acetylene cylinder)	- 1 Set
23. Flux	- 500 g
24. Electrode 10 SWG	- 200 No's
25. Face shield	- 3 No's
26. Gas welding goggles	- 2 No's
27.Leather Glows 18"	- 4 Set
28. Flux chipping hammer	- 4 No's
29. Spot welding machine	- 1 No

- 10 Nos
- 10 Nos
- 20 Nos
- 10 Nos
- 20 Nos
- 10 Nos
- 5 Nos each

Blank Page

N - SCHEME

(To be implemented for the students admitted from the year 2020 - 2021 onwards)

Course Name : 1020 Diploma in Mechanical Engineering

Subject Code : 4020370

Semester : III

Subject Title : Measurements and Metrology Practical

TEACHING AND SCHEME OF EXAMINATION

No of weeks per semester: 16 weeks

Subject	Insti	ructions	Examination			
4020370	Hours / Week	Hours /	Marks			
Measurements and Metrology Practical		Semester	Internal Assessment	Board Examinations	Total	Duration
	4	64	25	100*	100	3 Hrs.

^{*} Examinations will be conducted for 100 marks and it will be reduced to 75 marks for result.

OBJECTIVES:

- Familiarize about measuring techniques of Metrology instruments.
- Select the range of measuring tools. Study of accuracy of instruments and calibration of instruments.
- Obtain accurate measurements.
- Determine the least count of measuring instruments.
- Acquire knowledge about linear measurement.
- Acquire knowledge about angular measurement.
- · Acquire knowledge about geometric measurements.
- Study of Linear Measuring Instruments: Vernier Caliper, Micrometer, Inside Micrometer, Vernier Height gauge and Slip Gauge.
- Study of Angular Measuring Instruments-Universal Bevel Protractor, Sine Bar.
- Study of Geometric measurement Gear tooth Vernier, Thread Vernier.

Exercises

PART A:

- 1. Measure the dimensions of ground MS flat / cylindrical bush using VernierCaliper compare with Digital / Dial Vernier Caliper.
- Measure the diameter of a wire using micrometer and compare the result with digital micrometer
- 3. Measure the thickness of ground MS plates using slip gauges
- 4. Measure the inside diameter of the bore of a bush cylindrical component using inside micrometer compare the result with digital micro meter.
- Measure the height of gauge blocks or parallel bars using vernier height gauge.
- 6. Detect of cracks of the given two specimens using liquid penetrant test and magnetic particle test.

PART B:

- Measure the angle of a V-block / Taper Shank of Drill / Dovetail using universal bevel protractor.
- 2. Measure the angle of the machined surface using sine bar with slip gauges.
- 3. Measure the geometrical dimensions of V-Thread using thread micrometer.
- 4. Measure the geometrical dimensions of spur gear.
- Find out the measurement of given component and compare with a standard component using mechanical comparator and slip gauge .
- Prepare a specimen to examine and find the grain structure using the Metallurgical Microscope.

BOARD EXAMINATION

Note:

- All the exercises in both sections have to be completed. Two exercises will be given for examination by selecting one exercise from PART A and one exercise from PART B.
- All the exercises should be given in the question paper and students are allowed to select by a lot or Question paper issued from the DOTE should be followed.
- All regular students appearing for first attempt should submit record notebook for the examination.
- The external examiner should verify the availability of the facility for the batch strength before commencement of practical examination.
- The external examiner should verify the working condition of machinery's / equipment before commencement of practical examination.

DETAILED ALLOCATION OF MARKS

Part-A	:	45 marks
Procedure / Preparation	10	
Observation / Dimensions	25	
Finishing	10	
Part-B	:	45 marks
Procedure / Preparation	10	
Observation / Dimensions	25	
Finishing	10	
Viva-voce	:	10 marks
Total	:	100Marks

LIST OF EQUIPMENTS

(To accommodate a batch of 30 students in Practice / Board Examinations)

- 1. Vernier Caliper 2 Nos.
- 2. Digital / Dial Vernier Caliper. 2 Nos.
- 3. Outside micrometer 2 Nos.
- 4. Inside Micrometer 2 Nos
- 5. Digital Micrometer 2 Nos.
- 6. Slip gauges 2 Nos.
- 7. Universal bevel protractor. 2 Nos.
- 8. Sine bar 2 Nos.
- 9. Digital inside micrometer 2 Nos.
- 10. Surface plate 2 Nos.
- 11. Vernier height gauge 1No.
- 12. Thread Vernier 1 No.
- 13. Thread micrometer 1 No.
- 14. Gear tooth Vernier 2 Nos.
- 15. Mechanical comparator 2 Nos.
- 16. Dial indicator (0-10) 2 Nos.
- 17. Abrasive grinder 1 No.
- 18. Polishing Machine 1 No.
- 19. Mounting machine 1 No.
- 20. Metallurgical microscope 2 Nos
- 21. Magnetic yoke 1 No.
- 22. Liquid penetrant test kit 1 set.
- 23. Consumable Sufficient quantity

N-SCHEME

(To be implemented for the students admitted from the year 2020 - 2021 onwards)

Course Name : 1020 Diploma in Mechanical Engineering

Subject Code : 4020410

Semester : IV

Subject Title : Fluid Mechanics and Fluid Power

TEACHING AND SCHEME OF EXAMINATION

No of weeks per semester: 16 weeks

Subject	Instructions			Examination		
4020410	Hauma /) Hours / Hours /				
Fluid Mechanics	Week	Semester	Internal Assessment	Board Examinations	Total	Duration
and Fluid Power	5	80	25	100*	100	3 Hrs.

^{*} Examinations will be conducted for 100 marks and it will be reduced to 75 marks for result.

Topics and Allocation of Hours

Unit No	Topics	Hours
I	Properties of Fluids & Fluid Pressure	
II	Fluid Flow, Flow Through Pipes & Impact of Jet	17
III	Hydraulic Turbines, Centrifugal Pumps & Reciprocating Pumps	16
IV	Hydraulic Systems	16
V	Pneumatic Systems	12
Test and Model Exam		7
Total		

RATIONALE:

The purpose of this subject is to teach the students the fundamentals of engineering fluid mechanics in a very general manner so that they can understand the way that forces are produced and transmitted by fluids that are, first, essentially at rest and, second, in motion. This will allow them to apply the physical principles behind some of the most common applications of fluid mechanics in engineering.

OBJECTIVES:

- · To study the basic fluid properties and types of flow;
- To understand the transmission of pressure in liquids and its application to hydraulics;
- To calculate hydrostatic forces on plane and curved submerged surfaces;
- To employ the concept of continuity of flow and use Bernoulli's equation to measure flow rate and velocity;
- To apply the momentum principle to liquids in jets and pipes.
- To understand the working of hydraulic machines like, turbines, pumps.
- To identify the various components of a Hydraulic & Pneumatic systems and select them for design of hydraulic and pneumatic circuits for Engineering applications.

4020410 FLUID MECHANICS AND FLUID POWER DETAILED SYLLABUS

Contents: Theory

Unit	Name of the Topics	Hours
ı	PROPERTIES OF FLUIDS & FLUID PRESSURE	
	Chapter: 1.1: Properties of Fluids	4
	Fluid – definition-classification. Properties – density, specific gravity,	
	specific weight, specific volume, dynamic viscosity, kinematic viscosity,	
	surface tension, capillarity, vapour pressure and compressibility -	
	Problems	
	Chapter: 1.2: Fluid Pressure & Its Measurement	8
	Fluid Pressure - Hydrostatic law - Pressure head, Pascal's Law - proof -	

	applications - Hydraulic press- Hydraulic jack. Concepts of absolute,	
	vacuum, gauge and atmospheric pressures.	
	Pressure measurements - Simple U tube manometers and differential	
	manometers and their types – Problems - Bourdon tube pressure gauge.	
	Pressure sensor technologies - classification only.	
	Total Pressure, Centre of pressure on immersed bodies (flat vertical., flat	
	vertical) - Problems.	
II	FLUID FLOW, FLOW THROUGH PIPES & IMPACT OF JET	
	Chapter: 2.1: Fluid Flow	6
	Types of Fluid flow - Laminar, turbulent, steady, unsteady, uniform,	
	non-uniform, rotational, irrotational. Continuity equation, Bernoulli's	
	theorem - assumptions- derivation - applications and limitations -	
	Problems.	
	Venturimeter - Construction - working principle, coefficient of discharge -	
	derivation for discharge. Orificemeter - Construction working principle,	
	coefficient of discharge- derivation for discharge. Problems. Pitots Tube	
	- Construction and working principle only.	6
	Chapter: 2.2: Flow through Pipes	
	Laws of fluid friction for Laminar and turbulent flow- Darcy's equation and	
	Chezy's equation for frictional losses - Problems. Minor Losses -	
	description. Hydraulic gradient line and Total energy line. Hydraulic	
	Power transmission through pipes - problems.	5
	Chapter: 2.3: Impact of Jet	
	Impact of jet on fixed vertical plate - Impact of jet on moving vertical flat	
	plates in the direction of jet - Impact of jet on a series of moving plates or	
	vanes - Problems on work done and efficiency.	
III	HYDRAULIC TURBINES, CENTRIFUGAL PUMPS &	
	RECIPROCATING PUMPS	
	Chapter: 3.1: Hydraulic Turbines	4
	Classification of hydraulic turbines and their applications. Construction	
	and working principle of Pelton wheel, Francis and Kaplan turbine. Draft	
	tubes – types and construction, Concept of cavitation in turbines, Surge	
	tank and its need.	
L		

	Chapter: 3.2: Centrifugal Pumps	6
	Construction - Principle of working. Types of casings and impellers.	
	Concepts of multistage. Priming and its methods. Manometric head, work	
	done, manometric, mechanical and overall efficiencies - problems	
	Chapter: 3.3: Reciprocating Pumps	6
	Construction, working principle and applications of single and double	
	acting reciprocating pumps. Discharge - Theoretical power required	
	coefficient of discharge – Problems	
	Concepts of slip - negative slip. Cavitation and separation. Use of air	
	vessel. Indicator diagram with effect of acceleration head and friction	
	head.	
IV	HYDRAULIC SYSTEMS	
	Chapter: 4.1: Introduction to Fluid power systems	4
	Fluid power systems - general layout - components of hydraulic &	
	Pneumatic systems. Practical applications of Fluid power systems.	
	Comparison - Advantages and limitations.	
	Chapter: 4.2: Components of Hydraulic systems	8
	Types, construction, working Principle and symbol of the following	
	components. Pump - vane, gear and piston pumps. Valves: Pressure	
	Control valves - pressure relief . valve, pressure reducing valve,	
	pressure unloading valve. Direction control valve - poppet valve, spool	
	valve, 3/2, 4/2 & 4/3 DC valves, sequencing valve. Flow control valve –	
	pressure compensated - non pressure compensated.Actuators - Linear	
	actuactors - single acting & double acting - rotory actuators - hydraulic	
	motors. Accessories - Intensifiers and Accumulators.	
	Chapter: 4.3: Hydraulic Circuits	4
	Double acting cylinder with Meter in, Meter out circuits, Pump unloading	
	cut, Bleed off circuit, sequencing circuit. Hydraulic circuits for milling	
	machine, shaping machine. Motion synchronisation circuit.	
V	PNEUMATIC SYSTEMS	
	Chapter: 5.1: Components of pneumatic systems	8
	Types, construction, working Principle and symbol of the following	
	components. Compressor - Reciprocating & Rotary Compressors.	
	1	

Valves. Pressure Control valves - pressure relief valve, pressure	
regulating valves. Direction control valves - 3/2, 5/2 & 5/3 DC valves,	
sequencing valve.Flow control valve - throttle valves - shuttle valves-	
quick exhaust valves. Actuators - Linear actuactors - single acting &	
double acting - rotary actuators - air motors.Accessories FRL unit.	
Chapter: 5.2: Pneumatic Circuits	
Double acting cylinder with Meter in, Meter out circuits, speed control	4
circuit and sequencing circuit	

Reference Books:

- A Textbook of Fluid Mechanics and Hydraulic Machines, R. K. Bansal, Laxmi Publications (P).,Ltd, New Delhi, 2010
- 2. Hydraulics and Fluid Mechanics, Modi P.N. and Seth, S.M. Standard Book House, New Delhi, 2013.
- 3. Fluid Power with Applications, Anthony Esposito,, Pearson Education 2005.
- 4. A Textbook of Fluid Mechanics, R. K Rajput, S.Chand & Co, New Delhi, 2019
- 5. Engineering Fluid Mechanics, Kumar K. L., Eurasia Publishing House (P) Ltd., New Delhi, 2016.
- Oil Hydraulics Systems- Principles and Maintenance", Majumdar S.R., Tata McGraw- Hill, 2001.
- 7. Hydraulic and Pneumatic Controls, Shanmugasundaram.K, Chand & Co, 2006

Blank page

N-SCHEME

(To be implemented for the students admitted from the year 2020 - 2021 onwards)

Course Name : 1020 Diploma in Mechanical Engineering

Subject Code : 4020420

Semester : IV

Subject Title : Manufacturing Technology - II

TEACHING AND SCHEME OF EXAMINATION

No of weeks per semester: 16 weeks

Subject	Instructions			Examination		
	Hours	Hours /		Marks		
4020420 Manufacturing Technology - II	/ Week	Semester	Internal Assessment	Board Examinations	Total	Duration
	5	80	25	100*	100	3 Hrs.

^{*} Examinations will be conducted for 100 marks and it will be reduced to 75 marks for result.

Topics and Allocation of Hours

Unit No	Topics	Hours
I	Theory of Metal Cutting, Drilling Machine & Abrasive	
	Process	
II	Reciprocating Machines and Broaching	15
III	Milling Machines and Gear Generating	14
IV	Unconventional Machining Processes	14
V	CNC Machine and CNC Programming	15
Test and Model Exam		7
Total		

RATIONALE:

In the process of manufacturing we should possess adequate and through knowledge about the working of conventional as well as non-conventional machines. The topics included aim to inculcate in the students the skills of metal cutting, milling, grinding, CNC machines and other machining processes which are very much essential.

OBJECTIVES:

- Study the working of various machine tools: Planer, Shaper, Drilling and Slotter.
- Study the various work holding devices
- Study various types of milling cutter.
- Study the different types of grinders and grinding wheels.
- Study the broaching operation and their applications.
- · Study the milling procedure for spur, helical and bevel gears.
- Study the various types of gear generating processes
- Study the use of non-conventional machining processes.
- Study the CNC machines working principle and its components.

4020420 MANUFACTURING TECHNOLOGY - II

DETAILED SYLLABUS

Contents: Theory

Unit	Name of the Topics	Hours
I	THEORY OF METAL CUTTING, DRILLING MACHINE & ABRASIVE	
	PROCESS	
	Chapter: 1.1: Theory of metal cutting	4
	Introduction - orthogonal cutting - oblique cutting - single point cutting	
	tool - nomenclature - types of chips - chip breakers - cutting tool	
	materials - properties - tool wears - factors affecting tool life - cutting	
	fluids - functions - properties of cutting fluid.	
	Chapter: 1.2: Drilling machines	4
	Drills - flat drills - twist drills - nomenclature of twist drill - types of	

drilling machines - bench type - floor type - radial type - gang drill multi spindle type - principle of operation in drilling - methods of holding drill bit - drill chucks - socket and sleeve - drilling operation - reaming, counter sinking, counter boring, spot facing, tapping and deep hole drilling. Chapter: 1.3: Abrasive process 7 Types and classification – specifications – rough grinding – pedestal grinders - portable grinders - belt grinders. Precision grinding cylindrical grinder - centerless grinders - surface grinder - tool and cutter grinder - planetary grinders - principles of operations - grinding wheels - abrasives - natural and artificial diamond wheels - types of bonds - grit, grade and structure of wheels - wheel shapes and sizes standard marking systems of grinding wheels - selection of grinding wheel - mounting of grinding wheels - dressing and truing of wheels balancing of grinding wheels. RECIPROCATING MACHINES Ш Chapter: 2.1: Planer 4 Introduction - description of double housing planner - specifications principles of operation - drives - quick return mechanism - feed mechanism - operations. Chapter: 2.2: Shaper 4 Introduction - specifications - principles of operations - standard shaper - quick return mechanism - crank and slotted link - hydraulic shaper feed mechanism - operations. 3 Chapter: 2.3: Slotter Introduction - specifications - method of operation - whitworth quick return mechanism - feed mechanism - types of tools. Chapter: 2.4: Broaching 4 Types of broaching machine - horizontal, vertical and continuous broaching - principles of operation - types of broaches - classification broach tool nomenclature - broaching operations.

III	MILLING MACHINES AND GEAR GENERATING PROCESSES	
	Chapter: 3.1: Milling machines	10
	Types – column and knee type, plain, vertical and universal milling	
	machines - principles of operation - specification of milling machines -	
	work holding devices - tool holding devices - arbor - stub arbor - spring	
	collet - adaptor. Milling cutters - cylindrical milling cutter - slitting cutter	
	- side milling cutter - angle milling cutter - T slot milling cutter - woodruff	
	milling cutter - fly cutter - nomenclature of cylindrical milling cutter.	
	Milling operations - straddle milling - gang milling - vertical milling	
	attachment. Indexing plate - differential indexing - simple indexing and	
	compound indexing - simple problems.	
	Chapter: 3.2: Generating processes	4
	Gear shaper - gear hobbing - principle of operations only. Gear finishing	
	processes - burnishing - shaving - grinding and lapping - gear	
	materials.	
IV	UNCONVENTIONAL MACHINING PROCESSES	
	Chapter: 4.1: Mechanical energy based process	5
	Introduction - classification - process selection - advantages -	
	limitations - demerits of conventional processes. Mechanical energy	
	based process: Introduction - abrasive jet machining - metal removal	
	rate process parameters - water jet machining - hydrodynamic jet	
	machining - ultrasonic machining process - advantages - disadvantages	
	- applications - compare ultrasonic machining with traditional abrasive	
	machining.	
	Chapter: 4.2: Electrical energy based processes	5
	Introduction - electrical discharge machine (EDM) - flushing system in	
	EDM - tool (electrode) materials - tool wear - metal removal rate and	
	surface finish - factors affecting the metal removal rate - advantages -	
	disadvantages - applications - wire cut EDM , features of wire cut EDM	
	- difference between EDM and wire cut EDM.	
	Chapter: 4.3: Thermal energy based processes	4
	Introduction - electron beam machining - laser beam machining - lasing	
	materials - machining applications of laser - plasma arc machining -	

	gases used in plasma arc machining - types of plasma arc torches -	
	advantages - disadvantages - applications.	
V	CNC MACHINE AND ITS COMPONENTS	
	Chapter: 5.1: CNC machines	5
	Numerical control - definition - working principle of a CNC system -	
	features of CNC machines - advantages of CNC machines - difference	
	between NC and CNC - construction and working principle of turning	
	centre - construction and working principle of machining centre -	
	machine axes conventions turning centre and machining centre - co-	
	ordinate measuring machine - construction and working principle.	
	Chapter: 5.2: Components of CNC machine	4
	Slide ways - requirement - types - friction slide ways and anti-friction	
	slide ways - linear motion bearing - recirculation ball screw - ATC - tool	
	magazine - feedback devices - linear and rotary transducers - encoders	
	- in process probing - tool material - tool inserts.	
	Chapter: 5.3: CNC Programming	6
	Introduction - Cartesian coordinate system - Polar coordinate system -	
	Absolute and incremental positioning – Purpose of G and M codes. Basic	
	codes - basic CNC program. CNC turning program using linear	
	interpolation and circular interpolation. Machine control panel - Homing	
	position - Offset setting - Auto. CNC milling program using linear	
	interpolation and circular interpolation. Compensation - Machine control	
	panel - Home position - Work offset setting procedure - Tool offset .	

Reference Book:

- Elements of Workshop Technology- Vol. I & II, Hajra Choudry & Battacharya, Edn. 11, published by Media Promoters and Publishers Pvt. Ltd., Seervai Buildings `B', 20-G, Noshir Bharucha Marg, Mumbai 400 007 – 2007.
- 2. Production Technology, Jain & Gupta, Khanna Publishers, 2-B, North Market, Naisarak, New Delhi 110 006 2006.
- 3. Production Technology, HMT, Edn. 18, published by Tata McGraw Hill Publishing Co. Ltd., 7, West Patel Nagar, New Delhi 110 008.

- 4. Manufacturing process, Myro N Begman, , Edn. 5, Tata McGraw Hill Publishing Co. Ltd., 7, West Patel Nagar, New Delhi 110 008.
- 5. Workshop Tech Vol I,II, III, WAJ. Chapman, published by Viva Books Pvt. Ltd., 4262/3, Ansari Road, Daryaganj, New Delhi 110 002.
- Production processes, NITTTR, published by 5, Tata McGraw Hill Publishing Co. Ltd., West Patel Nagar, New Delhi 110 008.
- 7. Principles of the manufacturing of Composite materials Suong V Hoa, DES tech publication. Inc, 439, North Duke street, Lancaster, Pennsylvania 17602 U.S.A.

N - SCHEME

(To be implemented for the students admitted from the year 2020 – 2021 onwards)

Course Name : 1020 Diploma in Mechanical Engineering

Subject Code : 4020430

Semester : IV

Subject Title : Electrical Drives and Control

TEACHING AND SCHEME OF EXAMINATION

No of weeks per semester: 16 weeks

Subject	Inst	ructions	Examination			
4020430	Hours	Hours /		Marks		
Electrical Drives and	/ Week	Semester	Internal Assessment	Board Examinations	Total	Duration
Control	5	80	25	100*	100	3 Hrs.

^{*} Examinations will be conducted for 100 marks and it will be reduced to 75 marks for result.

Topics and Allocation of Hours

Unit No	Topics	Hours
I	Dc Circuits and Dc Machines	15
II	Ac Circuits and Ac Machines	15
III	Special Machines & Drives	15
IV	Power Supplies, Control Elements and Electrical Safety	14
V	Display Devices, Logic Gates and PLC	14
	Test and Model Exam	7
	Total	80

RATIONALE:

The automation is being the order of the day to improve the production with high quality consciousness. Such automation involves electrically operated switches, sensors controlled through electrically driven motors and actuators. The subject aims in introducing the basic electrical DC and AC circuits and motors and also focuses on the various special control devices like stepper, servo drives and its controlling elements.

OBJECTIVES:

- Explore fundamental electric circuit laws.
- Explain the working principle of DC and AC Electrical machines.
- Identify the effective uses of drives of Electrical machines.
- · Analyze the various power supply circuits.
- · Select the field controlled elements.
- Explain the construction and working of Transformer.
- · Compare the different types of Logic gates.
- Appreciate the safety practices followed in Electrical system.
- Compare the use of servo motors and stepper motors in electrical driving system
- Identify PLC Input outputs.
- Identify the use of Control elements.

4020430 ELECTRICAL DRIVES AND CONTROL DETAILED SYLLABUS

Contents: Theory

Unit	Name of the Topics	Hours
I	DC CIRCUITS AND DC MACHINES	
	Chapter: 1.1:	7
	Definition- Electric Current, Voltage and Resistance -Ohm's law and	
	Kirchoff's law. Resistance in series, parallel and series parallel –	
	simple problems - Electromagnetism (definitions only) - Magnetic	
	flux, Fluxdensity, Magnetic field intensity, MMF, Permeability,	

	Reluctance, Faraday's law of Electromagnetic induction, Electrical	
	and Mechanical units.	
	Chapter: 1.2:	8
	DC Generators - Construction, Principle of operation and	
	Applications. DC Motors: - Construction, Principle of operation and	
	Applications.	
	Necessity of starters: Three point, four point starters.	
II	AC CIRCUITS AND AC MACHINES	
	Chapter: 2.1:	7
	Fundamentals of AC voltage, and current - Peak, Average, RMS	
	value of sine wave, frequency, time period, amplitude, power and	
	power factor (definition only).	
	Transformer: Principle of operation and construction - EMF equation	
	- Losses in Transformer - Efficiency - Applications.	
	Alternator construction - Principle of operation and Applications.	
	Chapter: 2.2:	8
	AC machine: AC Motors- Principle of operation of Single Phase,	
	Capacitor Start induction motor - universal motor - Applications-	
	Three Phase Induction Motors – Squirrel Cage and Slip ring	
	Induction motors (Construction and Working Principle only) -	
	Applications – Speed control of 3Φ Induction Motor - DOL and	
	star/delta starter.	
III	SPECIAL MACHINES & DRIVES	
	Chapter: 3.1:	7
	PMDC Motor, Stepper motor- Construction and Working Principle	
	and Applications - Servo motor – types.	
	Permanent Magnet Servo motor Construction and Applications.	
	Brushless Servo motor - Construction and Applications.	
	Chapter: 3.2:	8
	Industrial drives- types, Group drive, Individual drive, Multi motor	
	drive. Block diagram of Variable Frequency Drive (VFD).	
	Stepper motor Drive: Single stepping and Half stepping Servo drives.	
	DC Servo drive, AC Servo drive and BLDC Servo drive.	

IV	POWER SUPPLIES, CONTROL ELEMENTS AND ELECTRICAL	
	SAFETY	
	Chapter: 4.1:	5
	Rectifiers - Half wave, Full wave and Bridge rectifiers - Necessityof	
	Filters- Regulated Power Supplies: IC Voltage Regulators.Batteries -	
	Working, Constructions, Maintenances and Trouble shooting.	
	Chapter: 4.2:	5
	Fuses - Selection of Fuse - Necessity of Fuse- Fuse switch units.	
	Sensors: Photo electric sensor, Inductive Proximity sensors,	
	Temperature sensors. Contactors - usage - Necessity of Contactor-	
	Solenoid type Contactor.	
	Chapter: 4.3:	4
	Circuit breakers - Miniature Circuit Breaker (MCB), Earth	
	Leakage Circuit Breaker (ELCB). Electrical Safety: - Importance of	
	Earthing - Electric shock: First aid, Precautions - Causes of Accident	
	and their Preventive measures.	
٧	DISPLAY DEVICES, LOGIC GATES AND PLC	
	Chapter: 5.1:	4
	Display devices - LED, 7 segments LED, LCD, applications.	
	Chapter: 5.2:	5
	Logic gates: Positive and Negative Logic, Definition, Symbol and	
	truth table.Boolean expression for OR, AND, NOT, NOR, NAND,	
	EXOR AND EXNOR gates. Universal Logic Gates: NAND, and NOR.	
	Chapter: 5.3:	5
	Features of PLC - PLC Block diagram - PLC scan. Fixed and	
	Modular PLC. Ladder logic - NO, NC contacts - Coils - AND logic,	
	OR logic.	
	1	

Reference Books

- 1. Fundamentals of physics, Brijlal and Subramaniam.
- 2. Fundamentals of Electricity, D.N. Vasudeva, S. Chand & co.
- 3. Electric motors and drives, Austin Hughes
- 4. A text bookof Electrical Technology, Volume II, B.L.Theraja, S. Chand & co.
- 5. Programmable Logic Controllers John R Hackworth Frederick D.Hackworth Jr., Pearson Education.

(To be implemented for the students admitted from the year 2020 - 2021 onwards)

Course Name : 1020 Diploma in Mechanical Engineering

Subject Code : 4020440

Semester : IV

Subject Title : Production and Quality Management

TEACHING AND SCHEME OF EXAMINATION

No of weeks per semester: 16 weeks

Subject	Instr	uctions	Examination			
4020440	Hours	Hours /		Marks		
Production and Quality	/ Week	Semester	Internal Assessment	Board Examinations	Total	Duration
Management	5	80	25	100*	100	3 Hrs.

^{*} Examinations will be conducted for 100 marks and it will be reduced to 75 marks for result.

Topics and Allocation of Hours:

Unit No	Topics	Hours
I	Process Planning and Selection	15
II	Basic concepts of Total Quality Management	14
III	TQM Tools	14
IV	Statistical Fundamentals & Charts	15
V	Lean Manufacturing Concepts	15
	Test and Model Exam	07
	Total	80

RATIONALE:

In the product manufacturing the process selection and planning are important. Quality and customer satisfaction in every product and every activity is the order of the day. As there is a shift from quality control to quality management in all activities, the concept Total Quality Management and the pillars of TQM are to be given to Engineers, who are designing products and production systems.

OBJECTIVES:

- Understand the process planning.
- Study the process selection.
- Define quality and appreciate its signature.
- Explain the concept of TQM.
- Appreciate the use of principles of TQM to meet customer satisfaction.
- Solve problem using the Quality control tools.
- Apply Brainstorming and quality circle to solve problems.
- Use PDCA cycle for continuous improvement.
- Appreciate the benefits of implementing 5S concepts.
- · Collect, classify and present the data.
- Determine the process capability of a manufacturing process.
- Practice on management planning tools.
- Use Bench Mark and JIT concepts.

4020440 PRODUCTION AND QUALITY MANAGEMENT DETAILED SYLLABUS

Contents: Theory

Unit	Name of the Topic	Hours
ı	Process Planning And Selection	
	Chapter: 1.1:	3
	Production: Types of Production – Mass production, batch production	
	and job order production	
	Chapter: 1.2:	6
	Process Planning: Introduction - concept - Information required to do	
	processplanning - factors affecting process planning - process	

	planningprocedure - Make (or) Buy decision using Break Even Analysis -	
	simple problems. Manual process planning - Introduction ofAutomated	
	process planning and generator process planning -Advantage of	
	computer aided process planning - Principle of linebalancing - need for	
	line balancing - Value Engineering -Definition - cost control Vs cost	
	reduction - value analysis when todo - steps information needed -	
	selection of product.	
	Chapter: 1.3:	6
	Process Selection: Process selection - technological choice - specific	
	componentchoice - Process flow choice - Factors affecting process	
	selection- machine capacity - analysis of machine capacity - process	
	andequipment selection procedure - Determination of man, machineand	
	material requirements - simple problems - selection ofmaterial - jigs -	
	fixtures etc. – Factors influencing choice of machinery – selection of	
	machinery - simple problems - Preparation of operation planning sheet	
	for simple components.	
II	Chapter: 2.1: Basic Concepts Of Total Quality Management	14
	Quality-Definitions - Dimensions of quality - Brainstorming and	
	itsobjectives - Introduction to TQM - Characteristics - Basic concepts -	
	Elements - Pillars - Principles - Obstacles to TQMimplementation -	
	Potential benefits of TQM - Quality council - duties - Responsibilities -	
	Quality statements - Vision - Mission - Quality policy statements -	
	Strategic planning - Seven steps tostrategic planning - Deming	
	philosophy - Customer - Input / Output process model - Juran Trilogy -	
	PDCA (Deming Wheel) cycle.	
III	TQM Tools	14
	Chapter: 3.1:	
	Seven tools of quality control (Q 7 tools): Check sheet – Types of	
	check sheet - Histogram - Cause and effect diagram - Pareto diagram -	
	Stratification Analysis - Scatter diagram-Graph/run charts - Control	
	charts - Construction of above diagrams.Quality circle - concept of	
	quality circle - Organisation of Qualitycircle and objectives of Quality	
	circle. Zero Defect Concepts.	

	Chapter: 3.2:	
	Management Planning Tools (M 7 Tools)	
	Affinity diagram – Radar Diagram – Inter Relationship diagram (Inter	
	Relationship diagram) - Tree diagram - Prioritization matrix - Matrix	
	diagram - Decision tree - Arrow diagram - Matrix data analysis diagram	
	- Construction of above diagrams.	
IV	Statistical Fundamentals And Control Charts	
	Chapter: 4.1:	7
	Types of Data - Collection of Data - Classification of Data - Tabular	
	presentation of Data - Graphical representation of a frequency	
	distribution – Comparison of Frequency distribution – Mean - Median –	
	Mode – Comparison of measures of central tendency - Introduction to	
	measures of dispersion - Sample - sampling - Normal curve - Sigma -	
	Concept of six sigma - Principles - Process - Problems.	
	Chapter: 4.2: Control Charts	8
	Control chart - Types of control charts - Control chart for variables -	
	Construction of X bar and R charts - control limits Vs specification limits -	
	Process capability - Method of doing process capability Analysis -	
	Measures of process capability - Problems.	
	Attributes - Control charts - P chart - np chart - c chart - u chart -	
	Construction of above diagrams - Problems - Comparison between	
	variable chart and Attribute chart.	
V	Capter 5.1: Lean Manufacturing Concepts	15
	5S Concepts (SEIRI, SEITON, SEISO, SEIKETSU and SHITSUKE) -	
	needs and objectives - effective implementation of 5S concepts in an	
	organisation - Housekeeping - Kaizen - Kanban System.Bench marking	
	- Objectives of bench marking – Types – Benchmarking process –	
	Benefits of Bench marking - Pit falls of Benchmarking-Just In Time(JIT)	
	concepts and its objectives - TotalProductive Maintenance(TPM) -	
	Introduction, Objectives of TPM -steps in implementing TPM Overall	
	Equipment Effectiveness(OEE)-Lean Six Sigma - Value Stream	
	Mapping - DMAIC(Define, Measure, Analyse, Improve, Control) -	
	DMADV (Define , Measure, Analyse, Design, Verify)	

Reference Books:

- 1. Industrial Engineering & Management O.P Khanna
- 2. Industrial Engineering & Production Management Martand Telsang
- 3. Total Quality Management, Date H.Besterfiled, Pearson Education Asia.
- 4. Total Quality Management, V.Jayakumar, Lakshmi Publications.(reprint 2005)
- 5. Training manual on ISO 9001 : 2000 & TQM, Girdhar J.Gyani, Raj PublishingHouse, Second Edition 2001
- 6. Quality Management, Howard Cuitlow, Tata Mc Graw Hill, 1998
- 7. Production Engineering P.C.Sharma.
- 8. Production and Costing GBS Narang and V.Kumar
- 9. Mechanical Estimating and Costing Banga & Sharma.
- Total Quality Management, Oakiand.J.S. Butterworth Heinemann Ltd. Oxford1989.
- 11. Quality Management Concepts and Tasks- Narayana. V and
- 12. Sreenivasan. N.S., New Age International 1996.
- 13. Total Quality Management for engineers, Zeiri. Wood Head Publishers. 1991.
- 14. Quality Planning and Analysis, Juran J.M and Frank M.Gryna Jr., TMH. India.1982
- 15. ISO 9001, Brain Rethry, Productivity and Quality Publications.
- 16. ISO 9001, Brain Rethry, Productivity and Quality Publishing Pvt. Ltd. 1993.
- 17. Quality Auditing D.Mills, Chapman and Hall, 1993.

Blank Page

N - SCHEME

(To be implemented for the students admitted from the year 2020 – 2021 onwards)

Course Name : 1020 Diploma in Mechanical Engineering

Subject Code : 4020450

Semester : IV

Subject Title : Strength of Materials and Fluid Mechanics Practical

TEACHING AND SCHEME OF EXAMINATION

No of weeks per semester: 16 weeks

Subject	Insti	ructions	Examination			
4020450	Hours	Hours /		Marks		
Strength of Materials and Fluid	/ Week	Semester	Internal Assessment	Board Examinations	Total	Duration
Mechanics Practical	4	64	25	100*	100	3 Hrs.

^{*} Examinations will be conducted for 100 marks and it will be reduced to 75 marks for result.

OBJECTIVES:

- Acquire skills on different types of testing methods of metals.
- · Conduct material testing on elasticity, hardness, shear strength
- Determine modulus of rigidity of open coil spring and closed coil springs.
- Determine the co-efficient of discharge of venturimeter and mouth piece
- Determine the co-efficient of friction in pipes.
- Conduct performance test on reciprocating pump.
- Conduct performance test on impulse turbine.

4020450 STRENGTH OF MATERIALS AND FLUID MECHANICS PRACTICAL <u>DETAILED SYLLABUS</u>

Experiments:

PART A: Strength of Materials Laboratory

1. Test on Ductile Materials:

Finding Young's Modulus of Elasticity, yield points, percentage elongation and percentage reduction in area, stress strain diagram plotting, tests on mild steel.

2. Hardness Test:

Determination of Rockwell's Hardness Number for various materials like mild steel, high carbon steel, brass, copper and aluminium.

3. Torsion test:

Torsion test on mild steel – relation between torque and angle of twistdetermination of shear modulus and shear stress.

4. Impact test:

Finding the resistance of materials to impact loads by Izod test and Charpy test.

5. Tests on springs of circular section:

Determination of modulus of rigidity, strain energy, shear stress and stiffness by load deflection method (Open or Closed coil spring)

6. Shear test:

Single or double shear test on M.S. bar to finding the resistance of material to shear load.

PART B: Fluid Mechanics Laboratory

- 1. Verify the Bernoulli's Theorem.
- 2. Determination of co-efficient of discharge of a mouth piece by variable head method.
- 3. Determination of co-efficient of discharge of a venturimeter.
- 4. Determination of the friction factor in a pipe.
- 5. Performance test on reciprocating pump and to draw the characteristics curves.
- 6. Performance test on impulse turbine and to find out the Efficiency.

BOARD EXAMINATION

Note:

- All the experiments in both sections have to be completed. Two experiments will be given for examination by selecting one exercise from PART A and one exercise from PART B.
- All the experiments should be given in the question paper and students are allowed to select by a lot or Question paper issued from the DOTE should be followed.
- All regular students appearing for first attempt should submit record notebook for the examination.
- The external examiner should verify the availability of the facility for the batch strength before commencement of practical examination.
- The external examiner should verify the working condition of machinery's / equipment before commencement of practical examination.

DETAILED ALLOCATION OF MARKS

Part-A	:	45 marks
Procedure / Observation	10	
Tabulation / Calculations	25	
Result / Graph	10	
Part-B	:	45 marks
Procedure / Observation	10	
Tabulation / Calculations	25	
Result / Graph	10	
Viva-voce	:	10 marks
Total	:	100 Marks

LIST OF EQUIPMENTS:

(To accommodate a batch of 30 students in Practice / Board Examinations)

1.	UTM.	01
2.	Rockwell's Hardness Testing Machine.	01
3.	Torsion testing machine.	01
4.	Impact testing machine.	01
5.	Spring testing arrangements.	01
6.	Shear testing machine.	01
7.	Vernier calliper.	02
8.	The Bernoulli's Apparatus.	01
9.	An open tank fitted with an external mouth piece and a collecting tank with	h
	Piezometer.	01
10.	An arrangement to find friction factor of pipe.	01
11.	A reciprocating pump with an arrangement for collecting data to find out the	пе
	efficiency and plot the characteristics curves.	01
12.	A impulse turbine with an arrangement for calculating data to find out the	!
	efficiency.	01
13.	An arrangement of Venturimeter fitted in horizontal water pipe line to find	
	coefficient of discharge.	01

N - SCHEME

(To be implemented for the students admitted from the year 2020 - 2021 onwards)

Course Name : 1020 Diploma in Mechanical Engineering

Subject Code : 4020460

Semester : IV

Subject Title : Manufacturing Technology - II Practical

TEACHING AND SCHEME OF EXAMINATION

No of weeks per semester: 16 weeks

Subject	Instructions			Examination		
4020460	Hours	Hours /		Marks		
Manufacturing Technology - II	/ Week	Semester	Internal Assessment	Board Examinations	Total	Duration
Practical	4	64	25	100*	100	3 Hrs.

^{*} Examinations will be conducted for 100 marks and it will be reduced to 75 marks for result.

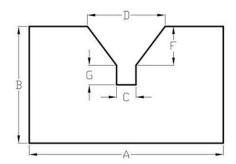
OBJECTIVES:

- Identify a milling machine and its parts
- Identify a cylindrical grinder, surface grinder and tool and cutter grinder
- Identify shaper, Slotter and its parts
- Identify the tools and instruments used in milling.
- Study the components of the CNC machine and setting.
- Handle the different types of work holding devices
- · Machine a component using different machine tools.
- Calculate the indexing for a work
- Machine a gear using milling machine.
- Machine a cutting tool using Tool and Cutter grinder.
- Machine a plug gauge using Cylindrical grinding machine.
- Machine components by shaping machine
- Machine components by slotting machine.
- Machine components by the CNC machines.

4020460 MANUFACTURING TECHNOLOGY - II PRACTICAL DETAILED SYLLABUS

EXERCISES: Raw Material: M.S. / C.I

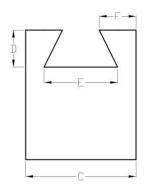
1. Make 'V' Block using shaping machine

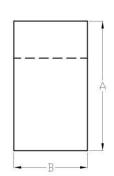


F		_	_
L			

SI.No	Part Name	Actual	Obtained

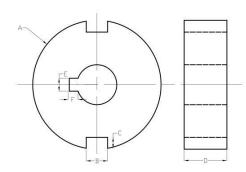
2. Make dovetail using shaping machine





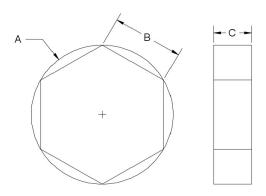
	Dime	nsions	
Sl.No	Part Name	Actual	Obtained
		- 10	
51		5 50	

3. Make groove cut using slotting machine



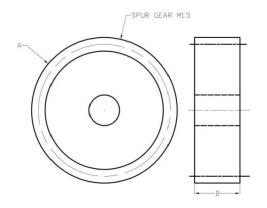
	Dime	nsions	
Sl.No	Part Name	Actual	Obtained
		Le E	
-		8 8	

4. Make round to hexagon in milling machine.



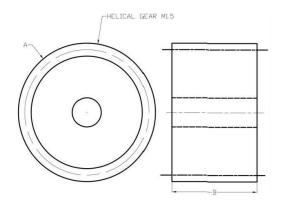
Dimensions						
Part Name	Actual	Obtained				
	S					
	F 3					
	10 A-					
	25 25					
	A CONTRACTOR					

5. Make Spur Gear using milling machine.



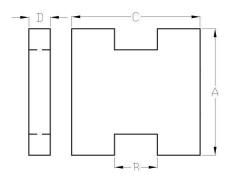
Dimensions						
Sl.No	Part Name	Actual	Obtained			
		NE 22				
-		\$E 22				
1		FE 95				

6. Make Helical Gear using milling machine.



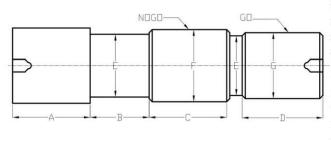
Sl.No	Part Name	Actual	Obtained
		13 52	
		T 2	
, and a		12 A3	
		PS 93	

7. Make slot cut using milling machine.



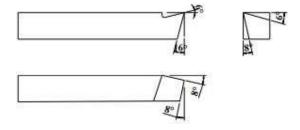
Dimensions						
Sl.No	Part Name	Actual	Obtained			
		B - E				
		le de				
-		8 8				

8. Make Progressive type Plug gauge using Cylindrical Grinding machine



Dimensions						
Sl.No	Part Name	Actual	Obtained			

9. Make a turning tool using Tool and Cutter Grinder



Dimensions						
Sl.No	Part Name	Actual	Obtained			
5		8 8				

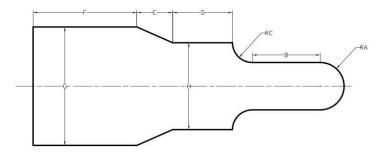
10. Make plain surfaces (four surfaces)using surface Grinder



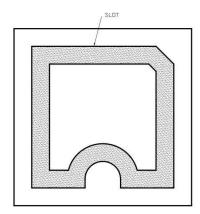


Dimensions					
Sl.No	Part Name	t Name Actual			
0		E - E			
0		8 5			
5		8 8			

11. Make the component in the CNC Turing Centre.



12. Make the component in the CNC Milling Centre.



BOARD EXAMINATION

Note:

- All the exercises should be completed. Any one exercise will be given for examination.
- All the exercises should be given in the question paper and students are allowed to select by a lot or Question paper issued from the DOTE should be followed.
- All regular students appearing for first attempt should submit record notebook for the examination.
- The external examiner should verify the availability of the facility for the batch strength before commencement of practical examination.
- The external examiner should verify the working condition of machinery's / equipment before commencement of practical examination.

DETAILED ALLOCATION OF MARKS

Description	Marks
Procedure	10
Preparation of the Specimen	15
Setting and Machining	30
Dimensions	25
Finishing	10
Viva-voce	10
Total	100

LIST OF EQUIPMENTS

(To accommodate a batch of 30 students in Practice / Board Examinations)

1	Vertical milling machine / Vertical	-	2 Nos.
	attachment		
2.	Universal Milling Machine	-	2 Nos.
3.	Surface Grinding Machine	-	1 No.
4.	Cylindrical Grinding Machine	-	1 No.
5.	Tool and Cutter Grinder	-	1 No.
6.	Shaping Machine	-	2 Nos.
7.	Slotting Machine	-	1 No.
8.	CNC Turning centre	-	1 No.
9.	CNC Milling Centre	-	1 No.
10	Tools and Measuring instruments	-	Sufficient quantity.
11	Consumables	-	Sufficient quantity.

N - SCHEME

(To be implemented for the students admitted from the year 2020 - 2021 onwards)

Course Name : 1020 Diploma in Mechanical Engineering

Subject Code : 4020470

Semester : IV

Subject Title : Electrical Drives and Control Practical

TEACHING AND SCHEME OF EXAMINATION

No of weeks per semester: 16 weeks

Subject	Instr	uctions	Examination			
4020470	Hours	Hours /		Marks		
Electrical Drives and	/ Week	Semester	Internal Assessment	Board Examinations	Total	Duration
Control Practical	4	64	25	100*	100	3 Hrs.

^{*} Examinations will be conducted for 100 marks and it will be reduced to 75 marks for result.

OBJECTIVES:

- Identify starters for different motors.
- Study and prepare earthing
- Test the characteristics of DC and AC machines.
- Identify and select controlling elements.
- Explore the performance of ELCB, MCB.
- Design regulated power supplies.
- Identify display devices-LED, 7 segment LED, LCD.
- Identify the drive circuit for special motors. Test the speed control circuit of the special motors.

4020470 ELECTRICAL DRIVES AND CONTROL PRACTICAL

EXPERIMENTS:

Part A:

- 1. Verification of Ohm's Law
- Load test on DC shunt motor.
- 3. Load teston single phase induction motor
- 4. Load test on three phase squirrel cage motor
- 5. Testing of relays, contactors, push buttons and limit switch
- 6. Connection and Testing of MCB, ELCB

Part B

- 1. Construction and testing of Halfwave and Fullwave rectifier.
- Construction and testing of IC voltage regulator using IC 7805.
- 3. Verification of truth tables for logic gates.
- 4. Verification of universal gates.
- Identification and testing of display devices LED, 7segment LED, Laser diode.
- 6. Testing of Stepper motor drive.
- 7. Testing of Servomotor drive.

BOARD EXAMINATION

Note:

- All the experiments in both sections have to be completed. Two experiments will be given for examination by selecting one from PART A and one from PART B.
- All the experiments should be given in the question paper and students are allowed to select by a lot or Question paper issued from the DOTE should be followed.
- All the students appearing for first attempt should submit record notebook for the examination.
- The external examiner should verify the availability of the facility for the batch strength before commencement of practical examination.
- The external examiner should verify the working condition of machinery's / equipment before commencement of practical examination.

DETAILLED ALLOCATION OF MARKS

Part A:		45
Circuit diagram	10	
Connections & Readings	20	
Calculations & Graph	15	
Part B:		45
Circuit diagram	10	
Connections & Readings	20	
Execution	15	
Viva Voce		10
Total		100

LISTOF EQUIPMENTS (To accommodate a batch of 30 students in Practice / Board Examinations)

Electrical Lab

1. DC ammeter 0-5A	-	1 no
2. DC ammeter 0-25A	-	1 no
3. DC voltmeter 0-30V	-	1 no
4. DC voltmeter 0-300V	-	1 no
5. Rheostat 10.8 ,8.5A	-	1 no
6. AC ammeter 0-5A	-	1 no
7. AC ammeter 0-10A	-	2 nos.
8. AC voltmeter 0-50V	-	3 nos
9. ACwattmeter 5A-10A	-	3 nos
(0-750W,0-600V)		
10. Loading rheostat 5A,230V	-	1 no
11. Tachometer 0-1000rpm	-	1 no
(Analog type)		
12. Variac 20A,250V	-	2 nos
(Auto transformer)		
13. Over load relay1 to 2.5A	-	1 no
14. Air breakcontactors 20A,220V	-	4 nos

15. Push button 2A ,220V - 2 nos 16. Limit switch 20A,220V - 1 no 17. MCB 20A single pole - 1 no 18. MCB 20A double pole - 1 no 19. ELCB 2pole 20A,100mA - 1 no 20. ELCB 4POLE 20A,100mA - 1 no

Electronics Lab

1. Transformer 230 / 9- -9V, 1A - 4 nos.

2. Resistor 1 K δ / ½W - 3 nos.

 $^{3.}$ Capacitor 1000 $^{\mu}$ F/25V - 4 nos.

4. IC 7805 - 1 no.

5. Logic Gates IC

7400, 7408, 7432, 7404,7402, 7486- 1 each

6. Stepper Motor Drive kit - 1no.

7. Servo Motor Drive Kit - 1no

8. Digital Multimeter - 1no.

9 LED, 7 Segment LED, Laser - 1 each Diode

(To be implemented for the students admitted from the year 2020 - 2021 onwards)

Course Name : 1020 Diploma in Mechanical Engineering

Subject Code : 4020510

Semester

Subject Title : Design of Machine Elements

TEACHING AND SCHEME OF EXAMINATION

No of weeks per semester: 16 weeks

Subject	Inst	ructions	Examination			
4020510	Hours	Hours /		Marks		
Design of Machine	/ Week	Semester	Internal Assessment	Board Examinations	Total	Duration
Elements	6	96	25	100*	100	3 Hrs.

^{*} Examinations will be conducted for 100 marks and it will be reduced to 75 marks for result.

Topics and Allocation of Hours

Unit No	Topics	Hours			
I	Engineering Materials and Joints	18			
II	Design Of Shafts, keys and Couplings	18			
III	Design of Flat Belts and V-Belts	18			
IV	Design of Bearings & Spur Gears	18			
V	Computer Aided Design (CAD) and Geometrical Modelling	17			
Test and Model Exam					
	Total				

RATIONALE:

The main objective of Machine Design is to create new and better machine components to improve the existing one. A mechanical engineer should have thorough knowledge of design of machine elements to avoid the failure of machines or components.

OBJECTIVES:

- Design sleeve and cotter joint, knuckle joint and Welded joints
- Design shafts, keys and couplings required for power transmission.
- · Compare the different types of couplings.
- Design flat and V-belt for power transmission.
- Study the various types of bearings and their applications.
- · Design journal bearings.
- Design Spur gear.
- Role of CAD in design and analysis.

4020510 DESIGN OF MACHINE ELEMENTS DETAILED SYLLABUS

Contents: Theory

Unit	Name of the Topics	Hours
I	Engineering Materials and Joints	
	Chapter: 1.1:	
	General Considerations in Machine Design. Engineering	10
	materials - Factors affecting selection of material - BIS	
	designation of Ferrous materials – Preferred number - Factor of	
	safety and allowable stress – Stresses: Tension, Compression,	
	Shear, Bearing pressure Intensity, Crushing, bending and torsion	
	- problem. Creep strain and Creep Curve- Fatigue, S-N curve,	
	Endurance Limit - Stress Concentration - Causes & Remedies.	
	Theories of Elastic Failures – Principal normal stress theory,	
	Maximum shear stress theory & maximum distortion energy	
	theory.	
	Chapter: 1.2:	8
	Joints: Design of sleeve and cotter joint, knuckle joint and	
	welded joint.	

II	Design Of Shafts, Keys and Couplings	
	Chapter: 2.1:	9
	Shafts: Design of shafts subjected to - twisting moment -	
	bending moment – combined twisting and bending moments –	
	fluctuating loads - design of shafts based on rigidity.	
	Chapter: 2.2:	9
	Keys: Types of keys - design of sunk keys only - Effect of	
	keyways on shaft - problems.	
	Couplings: Requirements of good couplings - types - design of -	
	rigid protected type flange couplings - marine couplings - pin type	
	flexible coupling (Description only).	
III	Design of Flat Belts and V-Belts:	
	Chapter: 3.1:	9
	Flat Belts: Types of belts - materials for belt — types of belt	
	drives - Speed ratio - effect of slip - length of flat belts -Tension	
	Ratio T1/T2= $e^{\mu\theta}$ – centrifugal tension - power transmitted –	
	condition for maximum power - transmission - Initial Tension -	
	problems - design procedure of flat belts - design of flat belt	
	based on manufacturer's data only - problems.	
	Chapter: 3.2:	9
	V-belt drive - comparison with flat belt drive - designation of V-	
	belts - length of belt - power transmitted - Design of V-belt using	
	manufacturer's data only - Problem.	
IV	Design of Bearings & Spur Gears	
	Chapter: 4.1:	10
	Bearings: Classifications of bearings – sliding contact and rolling	
	contact bearings - radial and thrust bearings - roller bearing -	
	types - Designation of ball bearings - materials used for bearings	
	- journal bearings - heat generated - heat dissipated - cooling oil	
	requirement – problems - design of journal bearings – Problems.	
	(Design based on approved data books only.).	
	Chapter: 4.2:	8
	Spur Gears: Gear drives - Types of gears - applications -	

	materials - spur gear terminology - design of spur gear based on	
	Lewis and Buckingham equation (design procedure only) - speed	
	reducer - types.	
V	Computer Aided Design (CAD) and Geometric Modelling	
	Chapter: 5.1:	9
	CAD - Roles of CAD in design - Development and uses -	
	Applications - Advantages - Product cycle - Design process:	
	Shigley Model - Pahl and Beitz Model - Sequential Engineering -	
	Concurrent Engineering - 2D and 3D Transformation.	
	Chapter: 5.2:	
	Geometric Modelling: Solid modelling - entities - advantages and	8
	disadvantages - Boolean operations - Boundary representation -	
	Constructive Solid Geometry - Comparison - Finite Element	
	analysis - Steps.	

Reference Book:

- Machine Design, Pandya & Shah, Edn. 1995, Charotar Publishing House.
- Machine Design, T. V. Sundararajamoorthy & N. Shanmugam, Revised Edition June-2003-Anuradha Publications.
- Design Data Book by PSG College of Technology, DPV Printers.
- A text book of Machine Design, R.S. Khurmi & J.K.Gupta, Edn. 18, Eurosia
 Publishing House Pvt. Limited.
- · Machine Design, Bandari,
- Theory and Problems of Machine Design, Holowenko, Laughlin, Schaum's outline series.
- R.Radhakrishnan, and S.Subramanian, "CAD/CAM/CIM", New Age International Pvt Limited.

N-SCHEME

(To be implemented for the students admitted from the year 2020 - 2021 onwards)

Course Name : 1020 Diploma in Mechanical Engineering

Subject Code : 4020520

Semester : V

Subject Title : Thermal Engineering - II

TEACHING AND SCHEME OF EXAMINATION

No of weeks per semester: 16 weeks

Subject	Insti	ructions	Examination			
	Hours	Hours /		Marks		
4020520 Thermal	/ Week	Semester	Internal Assessment	Board Examinations	Total	Duration
Engineering - II	5	80	25	100*	100	3 Hrs.

^{*} Examinations will be conducted for 100 marks and it will be reduced to 75 marks for result.

Topics and Allocation of Hours

Unit No	Topics	Hours
ı	Formation and Properties of Steam & Thermodynamic	15
	Processes of Vapour	
II	Steam Boilers and Performance Of Boiler	15
III	Thermal Power Plant and Steam Turbines	15
	and Condensers	
IV	Conventional Sources of Energy and Nuclear Power Plant	13
V	Air Compressors and Gas Turbines	15
	Test and Model Exam	7
Total		

RATIONALE:

This subject is one of the core subjects. Diploma engineers have to work with various power producing and power absorbing devices. This subject will enable students to establish foundation required to operate and maintain the devices. This subject emphasizes on steam boilers and allied components that are used in industrial sectors. Thermal power plants are still contributing major share in electricity production in India.

OBJECTIVES:

- · Define various types of steam.
- Explain the working of Boiler.
- · Compare various types of Boilers.
- · Familiarize boiler mounting and accessories.
- Describe various circuits used in the thermal power plant.
- Explain working of steam turbine and condensers.
- Compare conventional energy sources with Non-Conventional Sources of energy.
- · Explain working of nuclear power plant.

4020520 THERMAL ENGINEERING - II

DETAILED SYLLABUS

Contents: Theory

Unit	Name of the Topic	Hours
I	Formation and Properties of Steam & Thermodynamic	
	Processes of Vapour	
	Steam - Properties - formation of steam- saturation temperature	10
	- enthalpy of water - enthalpy of evaporation - conditions of	
	steam - wet, dry and superheated steam - dryness fraction -	
	enthalpy of wet, dry and superheated steam - advantages of	
	superheated steam - Property diagrams - p-v diagram - T-H	

Ī		diagram - T-V diagram - T-S diagram - phase diagram-H-S	
		diagram – P-H diagram – critical conditions of water – specific	
		volume of water and steam - density of steam - external work	
		done during evaporation - internal latent heat - internal energy of	
		steam - entropy of water and steam - steam tables - Mollier chart	
		 Description only. 	
		Determination of dryness fraction of steam – bucket calorimeter -	5
		combined separating and throttling calorimeters - problems.	
		Expansion processes of steam - constant volume, constant	
		pressure, constant temperature, hyperbolic, polytrophic, isentropic	
		and throttling processes – problems.	
-	II	Steam Boilers And Performance Of Boilers	
		Introduction -Classification of boilers - comparison of fire tube and	
		water tube boilers- high pressure boilers - advantages of high	10
		pressure boilers - BHEL high pressure boilers - boiler mountings	
		and function- construction and working - boiler accessories and	
		function - construction and working - comparison of mountings	
		and accessories – feed water treatment – internal and external	
		treatments - starting boiler from cold condition - safety	
		precautions in boiler operation - clauses of Indian boiler act.	
		Evaporation rate - actual, equivalent and factor of evaporation -	
		boiler efficiency - factors influencing boiler efficiency - boiler	5
		power - problems - boiler plant - efficiency of economizer and	
		super heater - problems - boiler trial - heat losses in a boiler-	
		heat balance sheet – problems.	
п			

III	Thermal Power Plant And Steam Turbines and condensers	
	Selection of site for thermal power plant -Layout of thermal power	
	plant - fuel and ash circuit - water and steam circuit - air and flue	
	gas circuit - cooling water circuit - merits and demerits of thermal	
	power plant — air pollution by thermal power plants – pollutants,	
	effects and control - cyclone separator - wet scrubber -	
	electrostatic precipitator - control of No ₂ and SO ₂ .fiudised bed	
	combustion- thermal and noise pollution.	
	Basic steam power cycles - Carnot, Rankine and modified	5
	Rankine cycles. Classification of steam turbine-Impulse and	
	reaction turbines- Difference - necessity of compounding -	
	Methods of compounding - special turbines.	
	Steam condensers - elements of condensing plant - classification	5
	of condensers - jet condenser - surface condensers -	
	Comparison of jet and surface condensers – sources of air in	
	condenser - condenser vacuum - vacuum efficiency - condenser	
	efficiency - mass of cooling water required - mass of air present -	
	number of tubes - simple problems.	
IV	Conventional Sources Of Energy And Nuclear Power Plant	
	Conventional sources of energy – layout of hydel and diesel	3
	power plants – merits and demerits.	
	Nuclear fuels -fissile and fertile fuels - Nuclear fission and fusion	12
	- chain reaction - radio activity - layout of nuclear power plant -	
	merits and demerits - Nuclear reactors -Components-Reactor	
	Core -moderators - control rods - coolant - reflectors - biological	
	shield-Reactor Vessels-Classification of Reactor- pressurized	
	water reactor - boiling water reactor - Candu type reactor - fast	
	breeder reactor – effect of nuclear radiation - Fuel Cycle -Site	
	selection - Safety-Floating Nuclear Power Plants-Uranium	
	Enrichment - Methods-disposal of nuclear wastes- comparison of	
	nuclear power plants with thermal power plants- Nuclear Power	
	Plant in India.	

V	Air Compressors And Gas Turbines	
	Air Compressors-uses of compressed air - classifications of Air	6
	compressor - reciprocating compressor - single stage	
	reciprocating compressor - compression processes - power	
	required to drive the compressor (Neglecting clearance Volume)	
	- clearance volume and its effects - volumetric efficiency -power	
	required to drive the compressor with clearance volume -	
	problems - multi stage compression - merits and demerits - work	
	input - ratio of cylinder diameters for minimum work input.	
	Rotary compressors - Roots blower - vane blowers - centrifugal	
	and axial flow air compressors.	
	Gas turbines - uses - classifications - merits and demerits of gas	5
	turbines -constant pressure combustion gas turbine - gas turbine	
	with - intercooler -reheater - regenerator -effects - closed cycle	
	gas turbines - merits and demerits of open and closed cycle gas	
	turbines	
	Jet propulsion -turbojet engines- merits and demerits - turbo	4
	propeller engines - merits and demerits - ramjet - merits and	
	demerits - Rocket engines - solid propellant rocket -applications	
	of rockets.	

Reference Books:

- 1. Thermal Engg, R.K. Rajput , ,8th Edition, Laxmi publications Pvt Ltd , New Delhi
- 2. Applied Thermodynamics, P.K. Nag, ,2nd Edition, TATA Mcgraw Hill Publishing Company, New Delhi .
- 3. Thermal Engineering, R.S. Khurmi and J.K. Gupta, 18th Edition, S.Chand & Co, New Delhi
- 4. Thermal Engineering ,P.L Ballaney , 24th Edition ,Khanna Publishers,New Delhi.
- 5. Thermal Engineering ,B.K. Sarkar , 3rd Edition , Dhanpat Rai & Sons New Delhi .
- 6. Applied Thermodynamics, Domkundwar and C.PKothandaraman, 2ndEdition Khanna publishers, New Delhi.

Blank page

N-SCHEME

(To be implemented for the students admitted from the year 2020 - 2021 onwards)

Course Name : 1020 Diploma in Mechanical Engineering

Subject Code : 4020531

Semester : V

Subject Title : Computer Integrated Manufacturing

TEACHING AND SCHEME OF EXAMINATION

No of weeks per semester: 16 weeks

Subject	Instructions Examination					
4020E21	Hours	Hours /	Marks			
4020531	/ Week	Semester	Internal	Board	T. (.)	Duration
Computer Integrated	/ week	Semester	Assessment	Examinations	Total	
Manufacturing	5	80	25	100*	100	3 Hrs.

^{*} Examinations will be conducted for 100 marks and it will be reduced to 75 marks for result.

Topics and Allocation of Hours

Unit No	Topics	Hours
I	Computer Aided Design	15
II	Computer Aided Manufacturing	14
III	CNC programming	16
IV	FMS, AGV, AS/RS, Robotics	14
V	Advanced concepts of CIM	14
	Test and Model Exam	7
	Total	80

RATIONALE:

As per the latest requirements in the Industries this enables to learn the various concepts of Computer Aided Design and Manufacturing. They are able to operate CNC machines and write part program. They are able to understand the advanced concepts adopted in automated industries.

OBJECTIVES:

- Acquire knowledge in the field of Computer aided Design
- Explain the various concepts of Computer Aided manufacturing
- · Write part program for manufacturing components in CNC machines
- Explain the concepts of automatic material handling and storage systems and robotics
- · Explain the advanced concepts of CIM

DETAILED SYLLABUS

Contents: Theory

Unit	Name of the Topics	Hours	
ı	Computer Aided Design		
	Computer Aided Design: Introduction - definition - Shigley's design		
	process - CAD activities - benefits of CAD - CAD software packages -		
	point plotting, drawing of lines, Bresenham's circle algorithm,		
	Transformations: 2D & 3D transformations - translation, scaling, rotation		
	and concatenation.		
	Geometric modelling: Techniques - Wire frame modelling - applications -	6	
	advantages and disadvantages. Surface modelling - types of surfaces -		
	applications - advantages and disadvantages - Solid modelling - entities -		
	advantages and disadvantages - Boolean operations - Boundary		
	representation - Constructive Solid Geometry - Comparison.		
	Graphics standard: Definition - Need - GKS -IGES - DXF. Finite Element		
	Analysis: Introduction - Development - Basic steps - Advantages.		
II	Computer Aided Manufacturing		
	CAM - Definition - functions of CAM - benefits of CAM. Introduction of CIM	3	
	- concept of CIM - evolution of CIM - CIM wheel - Benefits - integrated		
	CAD/CAM.		

	Group technology: Part families - Parts classification and coding - coding structure - Opitz system, MICLASS system and CODE System. Process Planning: Introduction - Computer Assisted Process Planning (CAPP) - Types of CAPP - Variant type, Generative type - advantages of CAPP. Production Planning and Control (PPC): Definition - objectives - Computer Integrated Production management system - Master Production Schedule (MPS) - Capacity Planning - Materials Requirement Planning (MRP) - Manufacturing Resources Planning (MRP-II) - Shop Floor Control system (SFC) - Just In Time manufacturing philosophy (JIT) - Introduction to Enterprise Resources Planning (ERP).	5
III	CNC Programming	16
	NC in CAM, tooling for CNC - ISO designation for tooling - CNC operating	
	system. Programming for CNC machining – part program - Manual part	
	programming - coordinate system - Datum points: machine zero, work	
	zero, tool zero - reference points - NC dimensioning - G codes and M	
	codes - linear interpolation and circular interpolation - CNC program	
	procedure - sub-program - canned cycles - stock removal - thread cutting	
	- mirroring - drilling cycle - pocketing. Rapid prototyping: Classification -	
	subtractive - additive - advantages and applications - materials - Virtual	
	machining.	
IV	FMS, AGV, AS/RS, Robotics	
	FMS: Introduction - FMS components - FMS layouts - Types of FMS:	5
	Flexible Manufacturing Cell (FMC) - Flexible Turning Cell (FTC) - Flexible	
	Transfer Line (FTL) - Flexible Machining System (FMS) - benefits of FMS	
	- introduction to intelligent manufacturing system.	
	Material handling in CIM environment: Types - AGV: Introduction - AGV -	3
	working principle - types - benefits. AS/RS - working principle -types -	
	benefits.	
	Robotics: Definition - robot configurations - basic robot motion - robot	6
	programming method - robotic sensors - end effectors - mechanical	
	grippers - vacuum grippers - robot programming concepts - Industrial	
	applications of Robot: Characteristics - material transfer and loading -	
	welding - spray coating - assembly and inspection.	

V Advanced Concepts Of CIM

Concurrent Engineering: Definition - Sequential Vs Concurrent engineering – need of CE – benefits of CE. Quality Function Deployment (QFD): Definition - House of Quality (HOQ) - advantages - disadvantages. Steps in Failure Modes and Effects Analysis (FMEA) - Value Engineering (VE) - types of values - identification of poor value areas - techniques - benefits. Guide lines of Design for Manufacture and Assembly (DFMA). Product Development Cycle: Product Life Cycle - New product development processes. Augmented Reality (AR) - Introduction - concept - Applications.

REFERENCES BOOKS:

- R.Radhakrishnan, and S.Subramanian, "CAD/CAM/CIM", New Age International Pvt. Ltd.
- 2. Mikell P.Groover, and Emory Zimmers, "CAD/CAM", Jr.Prentice Hall of India Pvt., Ltd.
- 3. Dr.P.N.Rao, "CAD/CAM Principles and Applications,", Tata Mc Graw Hill Publishing Company Ltd.
- Ibrahim Zeid, "Mastering CAD/CAM", Tata McGraw-Hill Publishing Company Ltd., New Delhi.
- 5. Mikell P. Groover, "Automation, Production Systems, and Computer-Integrated Manufacturing", Pearson Education Asia.
- Yoram Koren, "Computer control of manufacturing systems,", McGraw Hill Book.
- 7. Chris Mcmahon and Jimmie Browne, "CAD/CAM Principle Practice and Manufacturing Management", Addision Wesley England, Second Edition.2000.
- 8. Dr.Sadhu Singh, "Computer Aided Design and Manufacturing,", Khanna Publishers, NewDelhi, Second Edition, 2000.
- S.Kant Vajpayee, "Principles of Computer Integrated Manufacturing,", Prentice Hall of India, 1999.
- David Bed worth, "Computer Integrated Design and Manufacturing,", TMH,
 1998.

14

STATE BOARD OF TECHNICAL EDUCATION &TRAINING, TAMILNADU DIPLOMA IN ENGINEERING / TECHNOLOGY SYLLABUS

N-SCHEME

(To be implemented for the students admitted from the year 2020 - 2021 onwards)

Course Name : 1020 Diploma in Mechanical Engineering

Subject Code : 4020532

Semester : V

Subject Title : Green Energy and Energy Conservation

TEACHING AND SCHEME OF EXAMINATION

No of weeks per semester: 16 weeks

Subject	Instructions		Subject Instructions Examination			
4020522	Hours	Hours /		Marks		
4020532 Green Energy and Energy	/ Week	Semester	Internal Assessment	Board Examinations	Total	Duration
Conservation	5	80	25	100*	100	3 Hrs.

^{*} Examinations will be conducted for 100 marks and it will be reduced to 75 marks for result.

Topics and Allocation of Hours

Unit No	Topics	Hours		
I	Fundamentals of Energy, Geothermal energy, Wind energy	15		
II	Bio mass energy, Solar Energy	15		
III	Photovotaic (PV)	15		
IV	PV Technologies, Applications	14		
V	Energy conservation	14		
Test and Model Exam				
	Total	80		

RATIONALE:

There is an ever increasing demand for energy in spite of the rising prices of oil & other fossil fuel / depletion of fossil fuels. Energy demand, in particular electricity production has resulted in creation of fossil fuel based power plants that let out substantial greenhouse gas / carbon emission into the atmosphere causing climate change and global warming. We have various forms of renewable energy sources viz., Wind, Solar, Biomass, Biogas, etc. Municipal and Industrial wastes could also be useful sources of energy while ensuring safe disposal. This subject is introduced to learn about the major renewable energy sources and more focus on the PV module solar energy. The government act and guidelines are discussed for the benefit of the Diploma Engineers.

OBJECTIVES:

- 1. Study about the fundamentals of Energy.
- 2. Study of construction and principle of Wind energy, Solar energy, Geo thermal and Bio energy.
- 3. Understand the solar energy.
- 4. Understand the PV design and its components.
- 5. Study the energy conservation process.
- 6. Understand the Government Policies and Acts.
- 7. Study the TEDA projects in Tamil Nadu.

4020532 GREEN ENERGY AND ENERGY CONSERVATION

DETAILED SYLLABUS

Contents: Theory

UNIT	Name of the Topics	Hrs.			
I	Fundamentals of Energy, Geothermal energy, Wind energy				
	Energy: Introduction – Energy need and trends - Forms of Energy				
	- First Law of Thermodynamics - Second Law of Thermodynamics				
	- energy requirement and supply - Fossil fuels and climate				
	changes - need of renewable energy sources - Current renewable				
	energy uses - Renewable energy policies in India.				
	Geothermal energy: Introduction - Essential characteristic -	4			

	Sources - Power Plants - Single flash power plant - double flash	
	power plant – Flow diagram and principle only.	
	Wind energy: Introduction - energy conversion - site selection	6
	considerations - Components of wind energy conversion system -	
	Classification. Wind mill: Horizontal axis machines - Vertical axis	
	machines - working principle, advantages and disadvantages.	
	Schemes for electric generation.	
II	Bio mass energy, Solar Energy	
	Bio mass energy: Introduction – conversion technologies: Wet	7
	processes - dry processes. Bio gas generation - factors affecting	
	the bio gas generation – classification of bio gas plants – Bio gas	
	plant – construction - advantages and disadvantages. Materials	
	used for bio gas generation - factors to be considered for the	
	selection of site.	
	Solar Energy: Introduction - Sun's energy: advantages -	8
	conversion challenges- The Sun-Earth movement - Solar radiation	
	- Different angles - optimal angle for fixed collector, in summer and	
	winter. Sun tracking - measuring instruments of solar radiation -	
	methods to estimate solar radiation.	
III	Photovotaic (PV)	
	Photovotaic (PV): Semiconductors as solar cell - types of unit cells	6
	- electronic arrangement of silicon atom – intrinsic semiconductor	
	 extrinsic semiconductor – Description only. P-N junction diode - 	
	forward bias - reverse bias. Solar cell - characteristics - description	
	of short circuit current, open circuit voltage, fill factor and efficiency	
	- losses in solar cells.	
	Growth of solar PV and silicon (Si) requirement – production of	9
	metallurgical grade (MGS) - production of electronic grade (EGS)	
	- Production of Si wafers: ingot making - monocrystalline -	
	multicrystalline - wafer dicing. Si sheets. Solar grade silicon (SoG)	
	- refining processes - Si usage in Solar PV. Process flow of	
	commercial Si cell technology - Description of saw damage	
	removal and surface texturing, diffusion process, thin-film layers for	

	anti reflection coating and surface passivation, metal contacts and	
	their deposition.	
IV	PV Technologies, Applications	
	PV Technologies: Thin film Technologies - materials for thin film	6
	technologies - Thin film deposition techniques: Physical vapour	
	deposition - Evaporation - Sputtering. Chemical vapour deposition	
	- Low pressure - plasma enhanced. Advantages of thin film Si	
	solar cell technologies. Solar cell structures – substrate	
	arrangement - superstrate arrangement. Solar PV module: series	
	and parallel connections of cells - mismatch in cell / module-	
	Design and structure of PV module.	
	Batteries for PV systems - factors affecting battery performance -	3
	DC to DC converters – Charge controllers – DC to AC converter	
	(inverter) (Description only).	
	Applications: Flat plate collector - concentrating solar collectors -	5
	solar pond – solar water heating – space heating and cooling –	
	solar pumping - solar cooking - solar green house. principle and	
	applications only.	
V	Energy conservation	14
	Energy conservation act 2001 - Power of state government to	
	facilitate and enforce efficient use of energy and its conservation -	
	Finance, Accounts and Audit of bureau - Penalties and	
	Adjudication - Appellate tribunal for energy conservation - Energy	
	Conservation Guidelines for Industries by BEE, Govt of India -	
	Guide lines – heating, cooling and heat transfer – waste recovery	
	and usage - conversion of heat to electricity - Prevention of	
	energy loss due to heat radiation and electric resistance - Industry	
	energy management system. Net-metering policies – Tamil Nadu	
	Energy Development Agencies - Projects in Tami Nadu: Solar	
	energy, Bio energy and Wind energy – Tamil Nadu Solar policy	
	2019.	

Reference Books

- 1. Non Conventional Energy Sources, G.D.Rai, Khanna Publishers.
- Non Conventional Energy Sources and Utilisation, R.K.Rajput, S.Chand & Company Ltd.
- 3. Renewable Energy, Stephen Peake, Oxford press
- 4. Non Conventional Energy Resources, B.H.Khan, Tata Mc Graw Hill.
- 5. Industrial energyconservation- D. A. Ray- Pergaman Press
- 6. Energy resource management, Kirpal Singh Jogi, Sarup and sons.
- 7. Solar Photovltaics, Chetan Singh Solanki, PHI Learning Pvt. Ltd.
- 8. Renewable Energy Engineering and Technology, V V N Kishore, TERI.
- Principles of Solar Engineering, D.Yogi Goswami, Frank Kreith, Jan F.Kreider, Taylor & Francis.
- 10. Energy conservation act 2001, Government of India.
- 11. Energy Conservation Guidelines for Industries, Bureau of energy Efficiency, Ministry of Power, Government of India.
- 12. Tamil Nadu Solar policy 2019
- 13) https://teda.in/achievements/solar-energy-4/
- 14) https://teda.in/achievements/bio-energy-2/
- 15) https://teda.in/achievements/wind-energy-2/

Blank Page

STATE BOARD OF TECHNICAL EDUCATION &TRAINING, TAMILNADU DIPLOMA IN ENGINEERING / TECHNOLOGY SYLLABUS

N-SCHEME

(To be implemented for the students admitted from the year 2020 - 2021 onwards)

Course Name : 1020 Diploma in Mechanical Engineering

Subject Code : 4020533

Semester : V

Subject Title : Mechatronics

TEACHING AND SCHEME OF EXAMINATION

No of weeks per semester: 16 weeks

Subject	Insti	ructions	Examination			
	Hours	Hours /		Marks		
4020533 Mechatronics	/ Week	Semester	Internal Assessment	Board Examinations	Total	Duration
	5	80	25	100*	100	3 Hrs.

^{*} Examinations will be conducted for 100 marks and it will be reduced to 75 marks for result.

Topics and Allocation of Hours

Unit No	Topics	Hours		
I	Introduction, Sensors & Transducers	15		
II	Actuation systems	14		
III	Basic system models, Input / Output systems	14		
IV	Programmable Logic Controller	14		
V	Design examples & advanced applications In Mechatronics	16		
Test and Model Exam				
Total				

RATIONALE:

As per the latest requirements in the automation industries this enables to learn the various concepts of automation components. They are able to write program, and operate PLCs. They are able to select the electronic components for various industry applications.

OBJECTIVES:

- Explain the working of sensors and transducers
- Acquire knowledge about actuation systems
- Explain the system models and I/O systems
- Write program and operate PLCs
- Explain the applications of mechatronics

4020533 MECHATRONICS

DETAILED SYLLABUS

Contents: Theory

Unit	Name of the Topics	Hours
I	Introduction, Sensors & Transducers	15
	Introduction - Systems - Measurement Systems - Control Systems -	
	Microprocessor Based Controllers. Examples - Mechatronics	
	approach. Measurement System terminology - Displacement, Position	
	& Proximity Sensors - Velocity and Motion Sensors - Force Sensors -	
	Fluid Pressure Sensors - Flow Sensors - Liquid Level Sensors -	
	Temperature Sensors - Light Sensors - Selection of Sensors -	
	Calibration of sensors.	
II	Actuation Systems	
	Mechanical Actuation Systems – Types of motion – Freedom and	7
	constraints - Loading - Gear Trains - Pawl & Ratchet - Belt & Chain	
	drive - Bearing - Selection - Ball & Roller bearings - Mechanical	
	aspects of motor selection.	
	Electrical Actuation Systems - Switches & Relays - Solenoids - D.C	7
	Motors - A.C. Motors - Stepper Motors - Specification and control of	

	stepper motors - Servomotors: D.C Servomotor and A.C Servomotor.	
	Pneumatic & Hydraulic Systems - Power supplies - DCV - PCV -	
	, , , , , , , , , , , , , , , , , , , ,	
	Cylinders - Rotary actuators.	
III	Basic System Models, Input/Output Systems	14
	Mathematical Model – Introduction to mathematical model –	
	Mechanical System building blocks - Electrical System building blocks	
	 Fluid System building blocks – Thermal System building blocks. 	
	System Model - Engineering Systems - Rotational - Translational	
	Systems - Electro-Mechanical System - Hydro- Mechanical System.	
	Interfacing - Input/Output ports - Interface requirements: Buffers,	
	Handshaking, Polling and interrupts, Serial interfacing - Introduction to	
	PIA - Serial communications interface - Example of interfacing of a	
	seven-segment display with a decoder.	
IV	Programmable Logic Controller	14
	Definition - Basic block diagram and structure of PLC - Input/Output	
	processing - PLC Programming: Ladder diagram, logic functions,	
	latching and sequencing - PLC mnemonics - Timers, internal relays	
	and counters - Shift registers - Master and jump controls - Data	
	handling - Analog input/output - Selection of PLC - sample ladder	
	programs.	
٧	Design Examples & Advanced Applications In Mechatronics	16
	Design process stages - Traditional Vs Mechatronics designs -	
	Possible design solutions: Timed switch, Wind- screen wiper motion,	
	Bath room scale – Case studies of mechatronics systems: A pick-and-	
	place robot, Car park barrier, Car engine management system,	
	Automatic Camera and Automatic Washing Machine. Sensors for	
	condition monitoring systems of production systems – Examples of	
	monitoring methods: Vibration monitoring, Temperature monitoring,	
	Wear behavior monitoring – Mechatronics control in automated	
	manufacturing: Monitoring of manufacturing processes, On-line quality	
	monitoring, Model-based systems, Hardware-in-the-loop simulation,	
	Supervisory control in manufacturing inspection, Integration of	
	heterogeneous systems.	
<u> </u>		

REFERENCES BOOKS:

- 1. W.Bolton, "Mechatronics", 2nd Edition 2001, Pearson Education, New Delhi.
- R.K.Rajput, A Text Book of Mechatronics, 1st Edition 2007, S.Chand & Co. Ltd., New Delhi.
- 3. HMT, "Mechatronics", 1st Edition 1998, Tata McGraw Hill, New Delhi.
- 4. Devdas Shetty & Kolk, "Mechatronics System Design", 1st Reprint, 2001, PWS Publishing Co., Boston.
- 5. James H.Harter, "Electromechanics", 1st Edition 2003, Prentice-Hall of India, New Delhi.
- 6. M.D.Singh & J.G.Joshi, "Mechatronics", 1st Edition 2006, Prentice-Hall of India, New Delhi.

STATE BOARD OF TECHNICAL EDUCATION &TRAINING, TAMILNADU DIPLOMA IN ENGINEERING / TECHNOLOGY SYLLABUS

N - SCHEME

(To be implemented for the students admitted from the year 2020 – 2021 onwards)

Course Name : 1020 Diploma in Mechanical Engineering

Subject Code : 4020540

Semester : V

Subject Title : Process Automation Practical

TEACHING AND SCHEME OF EXAMINATION

No of weeks per semester: 16 weeks

Subject	Instructions		Examination			
4020540	Hours Hours /			Marks		
Process Automation	/ Week	Semester	Internal Assessment	Board Examinations	Total	Duration
Practical	4	64	25	100*	100	3 Hrs.

^{*} Examinations will be conducted for 100 marks and it will be reduced to 75 marks for result.

OBJECTIVES:

- Design and operate pneumatic circuits.
- Design and operate fluid power circuits
- Use PLC system and its elements for process control
- Familiarize the working of function blocks in PLC
- Use ON-Delay timer to control a motor
- Use OFF-Delay timer to control a motor
- Use counter function block (Up counter and Down counter)
- Control the automatic operation of pneumatic cylinder using PLC
- Record of work to be prepared.

Exercises

PART A

Pneumatics Lab.

- 1. Direct operation of single and double acting cylinder.
- 2. Operation of double acting cylinder with quick exhaust valve.
- Speed control of double acting cylinder using metering-in and metering-out circuits.
- 4. Automatic operation of double acting cylinder in single cycle using limit switch.

Hydraulics Lab.

- 5. Direct operation of double acting cylinder.
- 6. Direct operation of hydraulic motor.
- 7. Speed control of double acting cylinder metering-in and metering-out control.

PART B

PLC Lab.

- 1. Direct operation of a motor using latching circuit.
- 2. Operation of a motor using 'AND' logic control.
- 3. Operation of a motor using 'OR' 'control.
- 4. On-Delay control of a motor and Off -Delay control of a motor.
- Automatic operation of a Double acting cylinder-single cycle forward, time delay, return.
- 6. Automatic operation of Double acting cylinder-Multi cycle.
- 7. Sequential operation of double acting cylinder and a motor.

BOARD EXAMINATION

Note:

- All the experiments in both sections should be completed. Two experiments will be given for examination by selecting one exercise from PART A and one exercise from PART B.
- All the experiments should be given in the question paper and students are allowed to select by a lot or Question paper issued from the DOTE should be followed.
- All regular students appearing for first attempt should submit record notebook for the examination.
- The external examiner should verify the availability of the facility for the batch strength before commencement of practical examination.
- The external examiner should verify the working condition of machinery's / equipment before commencement of practical examination.

Detailled Allocation	on of Marks	
Part A:		45
Procedure / Circuit diagram	10	
Identification of Components	15	
Connection and execution	20	
Part B:		45
Procedure / Circuit diagram	10	
Ladder diagram / Programming	25	
Execution	10	
Viva Voce		10
Total		100

LIST OF EQUIPMENTS

(To accommodate a batch of 30 students in Practice / Board Examinations)

1. Pneumatic Trainer Kit – 3 Nos

(All Cylinders, Control Valves, Limit switches and other accessories)

2. Hydraulics Trainer Kit – 2 No.

(All Cylinders, Control Valves, Limit switches and other accessories)

3. PLC kit - 3 Nos.

4. Computer with software – 10 Nos.

STATE BOARD OF TECHNICAL EDUCATION &TRAINING, TAMILNADU DIPLOMA IN ENGINEERING / TECHNOLOGY SYLLABUS

N - SCHEME

(To be implemented for the students admitted from the year 2020 - 2021 onwards)

Course Name : 1020 Diploma in Mechanical Engineering

Subject Code : 4020550

Semester : V

Subject Title : Thermal Engineering Practical

TEACHING AND SCHEME OF EXAMINATION

No of weeks per semester: 16 weeks

Subject	Instructions		Examination			
4020550	Hours	Hours /		Marks		
Thermal Engineering	/ Week	Semester	Internal Assessment	Board Examinations	Total	Duration
Practical	4	64	25	100*	100	3 Hrs.

^{*} Examinations will be conducted for 100 marks and it will be reduced to 75 marks for result.

OBJECTIVES:

- · Determine the flash and fire point and viscosity of oil.
- Draw the valve timing diagram of petrol and diesel engines.
- Draw the port timing diagram of petrol and diesel engines.
- Conduct performance test on petrol and diesel engines.
- Prepare heat balance sheet for an IC engine.
- Conduct of C.O.P of Refrigerators.
- Determine the volumetric efficiency of the Air Compressor.

Experiments:

PART - A

- Determine flash and fire point of the given oil using open cup and closed cup apparatus.
- Determine the absolute viscosity of the given lubricating oil using Redwood viscometer.
- 3. Determine the absolute viscosity of the given lubricating oil using Say bolt viscometer.
- 4. Port timing diagram of two stroke petrol Engine
- 5. Valve time diagram for four stroke petrol Engine.
- 6. Valve time diagram for four stroke diesel engines.

PART - B

- 1. Load test (Performance test) on Four Stroke Petrol Engine.
- 2. Load test (Performance test) on Four Stroke diesel Engine.
- 3. Morse test on Multi-cylinder petrol engine.
- 4. Heat balance test on Four Stroke Diesel / Petrol Engine.
- 5. Volumetric efficiency of Air Compressor.
- 6. Determination of COP of Refrigeration System.

BOARD EXAMINATION

Note:

- All the experiments in both sections should be completed. Two experiments will be given for examination by selecting one exercise from PART A and one exercise from PART B.
- All the experiments should be given in the question paper and students are allowed to select by a lot or Question paper issued from the DOTE should be followed.
- All regular students appearing for first attempt should submit record notebook for the examination.
- The external examiner should verify the availability of the facility for the batch strength before commencement of practical examination.
- The external examiner should verify the working condition of machinery's / equipment before commencement of practical examination.

Detailled Allocation of Marks

Part A:		35
Observation and Tabular Column	5	
Calculations	20	
Result / Graph	10	
Part B:		55
Observation and Tabular Column	10	
Formulae, Calculations	30	
Result / Graph	15	
Viva Voce		10
Total		100

LIST OF EQUIPMENTS

(To accommodate a batch of 30 students in Practice / Board Examinations)

1. Open cup apparatus - 2 Nos.

2. Close cup apparatus - 2 Nos.

3. Redwood viscometer - 2 Nos.

4. Say bolt viscometer - 2 Nos.

5. Four stroke petrol engine Model - 2 Nos.

6. Four stroke diesel engine Model - 2 Nos.

7. Two stroke petrol engine Model - 2 Nos.

8. Four stroke Petrol Engine Test rig - 1 No.

9. Four stroke Diesel engine Test rig - 1 No.

10. Multi -cylinder petrol engine test rig - 1 No.

11. Air compressor test rig – 1 No.

12. Refrigeration Test rig – 1 No.

13. Measuring instruments - Required quantity

14. Consumables - Required quantity

STATE BOARD OF TECHNICAL EDUCATION &TRAINING, TAMILNADU DIPLOMA IN ENGINEERING / TECHNOLOGY SYLLABUS

N - SCHEME

(To be implemented for the students admitted from the year 2020 – 2021 onwards)

Course Name : 1020 Diploma in Mechanical Engineering

Subject Code : 4020561

Semester : V

Subject Title : Computer Integrated Manufacturing Practical

TEACHING AND SCHEME OF EXAMINATION

No of weeks per semester: 16 weeks

Subject	Instructions		t Instructions Examination				
4020561		Hours /	Marks				
Computer Integrated Manufacturing Practical	Hours / Week	Semester	Internal Assessment	Board Examinations	Total	Duration	
	4	64	25	100*	100	3 Hrs.	

^{*} Examinations will be conducted for 100 marks and it will be reduced to 75 marks for result.

RATIONALE:

As per the latest requirements in the Industries this enables to learn the various concepts of Computer Integrated Manufacturing. They are able to write part program and able operate CNC lathe and Milling machines. They are able to understand the advanced concepts adopted in CIM.

OBJECTIVES:

- Acquire knowledge in the field of Computer Integrated Manufacturing
- Create 3D Solid models of machine components using modelling software
- Execute and perform machining operations in CNC Lathe and CNC Milling machines.

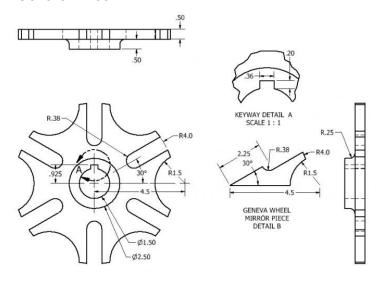
DETAILED SYLLABUS

Contents: Practical

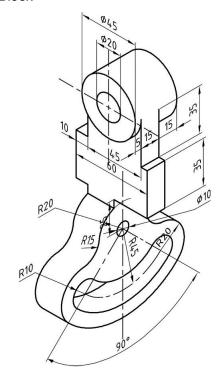
PART A: SOLID MODELLING

Introduction to Part modelling - Datum Plane - constraint - sketch - dimensioning - extrude - revolve - sweep - blend - protrusion - extrusion - rib - shell - hole - round - chamfer - copy - mirror - assembly - align - orient - drawing and detailing -creating assembly views

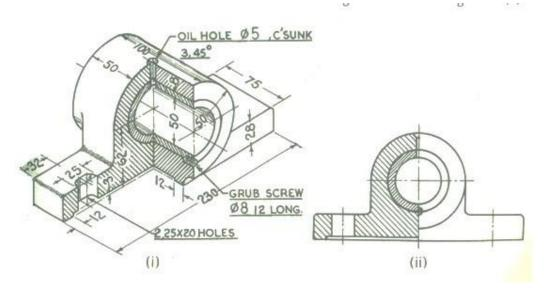
Exercise No. 1. Geneva Wheel



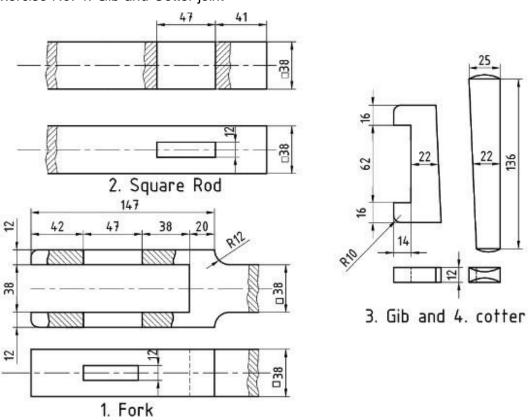
Exercise No. 2. Bearing Block



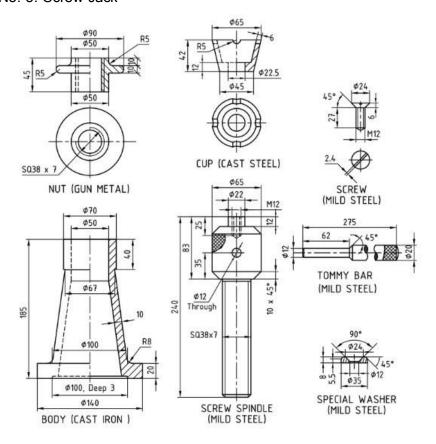
Exercise No. 3. Bushed bearing



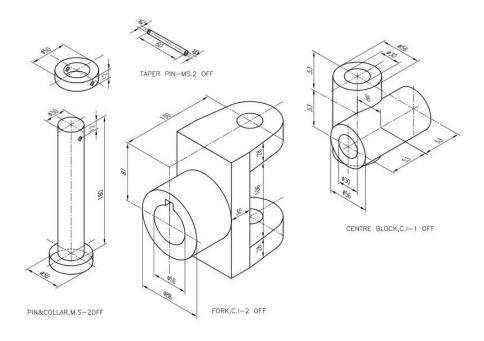
Exercise No. 4. Gib and Cotter joint



Exercise No. 5. Screw Jack



Exercise No. 6. Universal Coupling



Note: Print the orthographic view and sectional view from the above assembled 3D drawing.

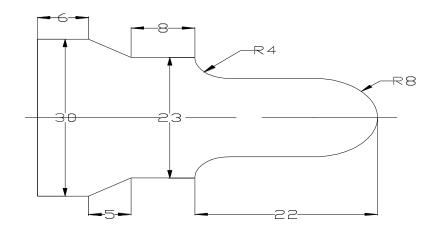
PART B: CNC Programming and Machining

Introduction: 1. Study of CNC lathe, milling. 2. Study of international standard codes: G-Codes and M-Codes 3. Format – Dimensioning methods. 4. Program writing – Turning simulator – Milling simulator, IS practice – commands menus. 5. Editing the program in the CNC machines. 6. Set the machine and execute the program in the CNC machines.

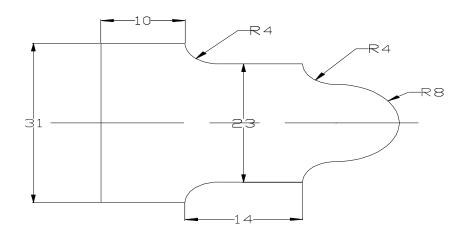
Note: Create and edit the part program in the simulation software for verification of the part program. Enter / tranfer the program to make the component in the CNC machine.

CNC Turning Machine Material: M.S / Aluminium / Acrylic fibre / Plastic

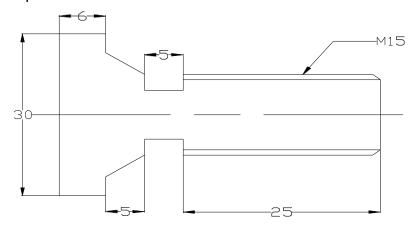
1. Using Linear and Circular interpolation - Create a part program and produce component in the Machine.



2. Using Stock removal cycle – Create a part program for multiple turning operations and produce component in the Machine.



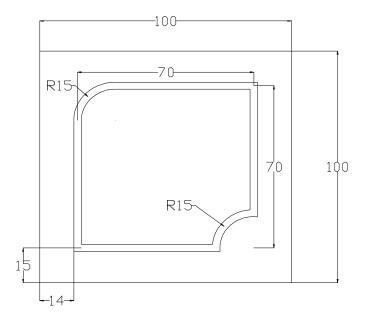
3. Using canned cycle - Create a part program for thread cutting, grooving and produce component in the Machine.



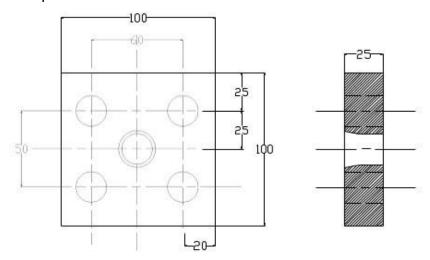
CNC Milling Machine

Material: M.S / Aluminum / acrylic fibre / plastic

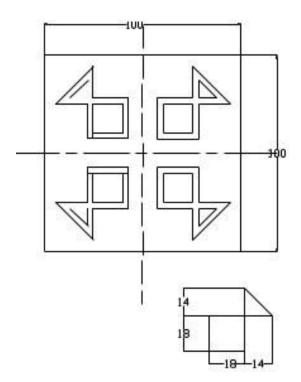
4. Using Linear interpolation and Circular interpolation – Create a part program for grooving and produce component in the Machine.



5. Using canned cycle - Create a part program for drilling, tapping, counter sinking and produce component in the Machine.



6. Using subprogram - Create a part program and produce component in the Machine.



BOARD EXAMINATION

Note:

- All the exercises in both sections should be completed. Two exercises will be given for examination by selecting one exercise from PART A and one exercise from PART B.
- All the exercises should be given in the question paper and students are allowed to select by a lot or question paper issued from the DOTE should be followed.
- All regular students appearing for first attempt should submit record notebook for the examination.
- The external examiner should verify the availability of the facility for the batch strength before commencement of practical examination.
- The external examiner should verify the working condition of machinery's / equipment before commencement of practical examination.

Note: Part A: The given component drawing should be created and solid modelling after assembly should be printed and submitted along with the answer paper for evaluation by the external examiner.

Part B: The program for the given component should be written in the answer paper. The program should be entered in the CNC machine and the component should be submitted for evaluation by the external examiner. The machined component should be kept under the custody of examiner.

Allocation of marks for Board Examination

PART A: Solid Modelling

Creation of sketch : 15

Modelling : 25

Accuracy : 5

PART B: CNC Programming

Program writing : 15
Setting : 10
Editing and Machining : 20
Viva voce : 10
Total Marks 100

LIST OF EQUIPMENTS

(To accommodate a batch of 30 students in Practice / Board Examinations)

- 1. Personal computer 30 Nos.
- 2. 3D Solid Modelling and Simulation software Sufficient to the strength
- 3. CNC Lathe -2 Nos.
- 4. CNC Mill -2 Nos.
- 5. Consumables Sufficient quantity
- 6. Laser / Inkjet Printer 1 No.

Blank Page

STATE BOARD OF TECHNICAL EDUCATION &TRAINING, TAMILNADU DIPLOMA IN ENGINEERING / TECHNOLOGY SYLLABUS

N - SCHEME

(To be implemented for the students admitted from the year 2020 - 2021 onwards)

Course Name : 1020 Diploma in Mechanical Engineering

Subject Code : 4020562

Semester : V

Subject Title : Green Energy and Energy Conservation Practical

TEACHING AND SCHEME OF EXAMINATION

No of weeks per semester: 16 weeks

Subject	Instructions		Instructions Examination				
4020562	Hauma	Hours /	Marks				
Green Energy and Energy Conservation Practical	Hours / Week	Semester	Internal Assessment	Board Examinations	Total	Duration	
	4	64	25	100*	100	3 Hrs.	

^{*} Examinations will be conducted for 100 marks and it will be reduced to 75 marks for result.

Objectives:

- · To demonstrate the I-V and P-V Characteristics of PV module .
- To show the effect of variation in tilt angle on PV module power.
- To study the characteristics of battery.
- To understand how a solar PV standalone system works
- To workout power flow calculations of standalone PV system AC load DC load with battery.
- To understand how to use various electrical measuring equipments.
- To study the different electrical parameters of a monocrystalline and polycrystalline silicon solar panel
- To study the effect of shading on the output of solar panel.
- To understand and determine the power flow in a solar DC system.

4020562 GREEN ENERGY AND ENERGY CONSERVATION PRACTICAL

DETAILED SYLLABUS

Experiments

PART A

- 1. Study and demonstrate the I-V and P-V Characteristics of PV module with varying radiation and temperature level.
- 2. Study and demonstrate the I-V and P-V characteristics of series and parallel combination of PV modules.
- 3. Study and demonstrate the effect of shading on module output power.
- 4. Do a shading analysis on the site where solar PV system needs to be setup.
- 5. Study the wind power generation status in Tamilnadu.
- 6. Study the biogas generation status in Tamilnadu.

PART B

- Conduct experiment to show the effect of variation in tilt angle on PV module power.
- Conduct the experiment to demonstrate the working of diode as Bypass diode and blocking diode.
- Conduct the experiment to draw the charging and discharging characteristics of battery.
- Conduct the experiment for the power flow calculations of standalone PV system of AC load with battery.
- Conduct the experiment for the power flow calculations of standalone PV system of DC load with battery.
- Conduct the experiment to determine the different electrical parameters of a monocrystalline and polycrystalline silicon solar panel.

BOARD EXAMINATION

Note:

- All the experiments in both sections should be completed. Two experiments will be given for examination by selecting one from PART A and one from PART B.
- All the experiments should be given in the question paper and students are allowed to select by a lot or Question paper issued from the DOTE should be followed.
- All regular students appearing for first attempt should submit record notebook for the examination.
- The external examiner should verify the availability of the facility for the batch strength before commencement of practical examination.
- The external examiner should verify the working condition of machinery's / equipment before commencement of practical examination.

ALLOCATION OF MARKS

Part - A

Study explanation : 30 Part - B : 60

Procedure 15

Observation / Reading /

calculation 35
Result 10

Viva-voce : 10
Total : 100

Equipment / Tools Required (To accommodate a batch of 30 students in Practice / Board Examinations)

S.No.	Description	Qty.
1	150 /160 Wp Polycrystalline Solar PV Modules	2 Nos.
2	340/350 Wp Mono crystalline Solar PV Modules	2 Nos.
3	80 / 90 Wp Thin film Solar PV Modules	2 Nos.
4	1000W/1500W Off-grid Grid Inverter with MPPT Charge Controller	1 No.
5	Solar Structure	1 No.
6	Wall mountable ACDB Box	1 No.
7	Earthing kit	3 No.
8	DC Wire , AC Wire, PVC items	1 No.
9	Accessories like MC4 connectors, Lugs, Screws etc	Sufficient quantity
10	Solar System Analyser	1 No.
11	Solar Power Meter	1 No.
12	Solar Module Analyser	1 No.
13	Thermal Imaging Camera	1 No.
14	Drill m/c, Multimeters, Clamp meters, Tools & Tackles, Safety gear	1 Set
15	Electrical Measuring Instruments	Sufficient Quantity
16	Shop Floor Tools	Sufficient Quantity

STATE BOARD OF TECHNICAL EDUCATION &TRAINING, TAMILNADU **DIPLOMA IN ENGINEERING / TECHNOLOGY SYLLABUS**

N-SCHEME

(To be implemented for the students admitted from the year 2020 - 2021 onwards)

Course Name: 1020 Diploma in Mechanical Engineering

Subject Code: 4020563

Semester

Subject Title : Mechatronics Practical

TEACHING AND SCHEME OF EXAMINATION

No. of Weeks per Semester: 16 Weeks

Subject	Instructions		Examination			
		Hours/	Marks			
		Semester	Internal Assessment	Board Examination	Total	Duration
4020563 Mechatronics Practical	4	64	25	100*	100	3Hrs.

^{*}Examinations will be conducted for 100 marks and it will be reduced for 75 marks for result

RATIONALE:

As per the latest requirements in the Industries this enables to learn the various concepts of industrial automation. They are able to write ladder logic program and able operate PLCs. They are able to understand the advanced concepts adopted in industrial automation.

OBJECTIVES:

- Acquire knowledge in the field of mechatronics
- Explain the various components of electro pneumatics and electro hydraulics
- Handle PLC, HMI, SCADA and DCS components

4020563 MECHATRONICS PRACTICAL

DETAILED SYLLABUS

ELECTRO PNEUMATICS: Introduction to Electro Pneumatics -Applications of pneumatics - Pneumatic and electro pneumatic controllers - Components and assemblies in the electrical signal control section: Power supply unit - Push button and control switches - Sensors for measuring displacement and pressure - Relays and contactors. Electrically actuated directional control valves - Construction and mode of operation - Functions - Electrical connection of solenoid coils. Procedure for developing a control system.

ELECTRO HYDRAULICS: Basic principles of electro hydraulics - Function and use of electrohydraulic components - Production and interpretation of standard hydraulic and electrical circuit diagrams

PROCESS CONTROL INSTRUMENTATION: Process control - Types of processes - Structure of control system - Controllers - Digital controllers - Types of process control - ON/OFF Control - Analog control - Digital control. Data Acquisition System - Objectives of DAS - Types of DAS: Single channel DAS - Multichannel DAS - Computer based DAS. Data Loggers - Block diagram of Data Loggers - Control facilities in Data Logger - Uses of Data Logger - Different stages of Direct Digital Control.

SCADA - Fundamental principles of modern SCADA systems - SCADA hardware - SCADA software - Landlines for SCADA - SCADA and local area networks - Modem used in SCADA systems - Remote terminal units. Human Machine Interface - components of HMI.

Distributed Control System - Parts of DCS - Layered structure of DCS - Communication options in DCS. Variable Frequency Drives - Construction, Working, Operation, Applications and Specifications

Experiments

PART A

(ELECTRO PNEUMATICS)

- Direct control of a 3/2 NC Single solenoid valve and a 3/2 NO Single solenoid valve
- 2. Direct control of a 5/2 single solenoid valve and a 5/2 double solenoid valve
- 3. Simple circuit using OR Logic and AND Logic
- 4. Limit switch and proximity switch application circuits

(ELECTRO HYDRAULICS)

- 1. Sorting device using double acting cylinder, directly actuated, manually
- 2. Component selection on conveyor belt using double acting cylinder and directly actuated, manually
- 3. Lifting station using single acting cylinder and directly actuated, manually
- 4. Door control using double acting cylinder and interlocking

PART B

PROCESS CONTROL INSTRUMENTATION

- 1. Wiring practice of HMI
- 2. Design of HMI screen
- 3. HMI Configuration and Interfacing with PLC and PC
- 4. Configuring Alarms in SCADA
- 5. Real time project development and interfacing with PLC
- Monitoring & Control of Pneumatic System using HMI

BOARD EXAMINATION

Note:

- All the experiments in both sections should be completed. Two experiments will be given for examination by selecting one from PART A and one from PART B.
- All the experiments should be given in the question paper and students are allowed to select by a lot or Question paper issued from the DOTE should be followed.

- 3. All regular students appearing for first attempt should submit record notebook for the examination.
- 4. The external examiner should verify the availability of the facility for the batch strength before commencement of practical examination.
- 5. The external examiner should verify the working condition of machinery's / equipment before commencement of practical examination.

ALLOCATION OF MARKS

PART A: Electro Pneumatic circuit / Electro Hydraulic circuit (by lot):

Circuit diagram : 15
Components connections & execution : 20
Output : 10

PART B: Process Control Instrumentation

Circuit diagram : 15

Execution & Programming : 20

Output : 10

Vivavoce : 10

Total Marks : 100

List of Equipments

(To accommodate a batch of 30 students in Practice / Board Examinations)

- Electro Pneumatics:
 - Basic Pneumatic Trainer Kit with FRL Unit, Compressor and Accessories 2
 Nos
 - o 3/2 NC Single Solenoid Valve 2Nos
 - o 3/2 NO Single Solenoid Valve 2Nos
 - 5/2 Single Solenoid Valve 2Nos
 - o 5/2 Double Solenoid Valve 2Nos
 - Limit Switch 6 Nos
 - Proximity Sensor (Inductive, Capacitive & Optical) Each 2 Nos
 - Single Acting Pneumatic Cylinder 4 Nos
 - Double Acting Pneumatic Cylinder 2 Nos
 - o Power Supply Unit, Connecting Leads and Hoses As per Requirements

Electro Hydraulics:

- 1. Basic Hydraulics Trainer Kit with Hydraulic Pump, Regulator and Hoses
 - Accessories 2 Nos
 - o Double Acting Cylinder 2 Nos
 - o Single Acting Cylinder 2 No
 - o Manual Actuator Switch 4 Nos
 - Material Sorting assembly set up 1 No
 - o Conveyor Assembly set up 1 No
 - o Lifting Station Assembly Set up 1 No
 - o Limit Switch 4 Nos

Process Control Instrumentation:

- o Programmable Logic Controller (PLC) with Software 3 Nos
- o Human Machine Interface (HMI) with Software 3 Nos
- SCADA Software 1 No or Integrated Software for PLC, HMI and SCADA)
- Personnel Computer 3 Nos
- Water Tank Assembly set up with Level Sensor and Flow Controller (Actuator)
 to interface with PLC and HMI 1 No

Blank Page

STATE BOARD OF TECHNICAL EDUCATION &TRAINING, TAMILNADU DIPLOMA IN ENGINEERING / TECHNOLOGY SYLLABUS N-SCHEME

(implemented from the Academic year 2020-2021 onwards)

Course Name: 1020 Diploma in Mechanical Engineering

Subject Code: 4020570

Semester V

Subject Title : Entrepreneurship & Startups

TEACHING AND SCHEME OF EXAMINATION

No. of Weeks per Semester: 16 Weeks

	Instr	ructions	Examination				
Subject	Hours/ Week	Hours/ Semester	Internal Assessment	Board Examination	Total	Duration	
4020570 Entrepreneurship & Startups	4	64	25	100*	100	3 Hrs.	

^{*}Examinations will be conducted for 100 marks and it will be reduced for 75 marks for result

Topics and Allocation of Hours

UNIT	Topic	Hours
1	Entrepreneurship - Introduction and Process	10
2	Business Idea and Banking	10
3	Start ups, E-cell and Success Stories	10
4	Pricing and Cost Analysis	10
5	Business Plan Preparation	10
	Field visit and Preparation of case study report	14
	Total	64

Development of a diploma curriculum is a dynamic process responsive to the society and reflecting the needs and aspiration of its learners. Fast changing society deserves changes in educational curriculum particularly to establish relevance to emerging socio-economic environments; to ensure equity of opportunity and participation and finally promoting concern for excellence. In this context the course on entrepreneurship and start ups aims at instilling and stimulating human urge for excellence by realizing individual potential for generating and putting to use the inputs, relevant to social prosperity and thereby ensure good means of living for every individual, provides jobs and develop Indian economy.

OBJECTIVES:

At the end of the study of 5th semester the students will be able to

- o To excite the students about entrepreneurship
- Acquiring Entrepreneurial spirit and resourcefulness
- Understanding the concept and process of entrepreneurship
- Acquiring entrepreneurial quality, competency and motivation
- Learning the process and skills of creation and management of entrepreneurial venture
- Familiarization with various uses of human resource for earning dignified means of living
- Know its contribution in and role in the growth and development of individual and the nation
- Understand the formation of E-cell
- Survey and analyze the market to understand customer needs
- Understand the importance of generation of ideas and product selection
- Learn the preparation of project feasibility report
- Understand the importance of sales and turnover
- Familiarization of various financial and non financial schemes
- Aware the concept of incubation and starts ups

DETAILED SYLLABUS

1	 ENTREPRENEURSHIP - INTRODUCTION AND PROCESS Concept, Functions and Importance Myths about Entrepreneurship Pros and Cons of Entrepreneurship Process of Entrepreneurship Benefits of Entrepreneur Competencies and Characteristics Ethical Entrepreneurship Entrepreneurial Values and Attitudes Motivation Creativity Innovation 	10
	 Myths about Entrepreneurship Pros and Cons of Entrepreneurship Process of Entrepreneurship Benefits of Entrepreneur Competencies and Characteristics Ethical Entrepreneurship Entrepreneurial Values and Attitudes Motivation Creativity 	
	 Ethical Entrepreneurship Entrepreneurial Values and Attitudes Motivation Creativity 	
	Entrepreneurial Values and AttitudesMotivationCreativity	
	MotivationCreativity	
	Creativity	
	•	
	Entrepreneurs - as problem solvers	
	 Mindset of an employee and an entrepreneur 	
	Business Failure - causes and remedies	
	Role of Networking in entrepreneurship	
2	BUSINESS IDEA AND BANKING	10
	 Types of Business: Manufacturing, Trading and Services Stakeholders: Sellers, Vendors and Consumers E- Commerce Business Models Types of Resources - Human, Capital and Entrepreneurial tools Goals of Business and Goal Setting Patent, copyright and Intellectual Property Rights Negotiations - Importance and methods Customer Relations and Vendor Management Size and Capital based classification of business enterprises Role of Financial Institutions 	

	Entrepreneurial support systems	
	Incentive schemes for State Government	
	Incentive schemes for Central Government	
3	STARTUPS, E-CELL AND SUCCESS STORIES	10
	Concept of Incubation centre's	
	 Activities of DIC, financial institutions and other relevance 	
	institutions	
	Success stories of Indian and global business legends	
	Field Visit to MSME's	
	 Various sources of Information 	
	Learn to earn	
	Startup and its stages	
	 Role of Technology - E-commerce and Social Media 	
	Role of E-Cell	
	E-Cell to Entrepreneurship	
4	PRICING AND COST ANALYSIS	10
	Calculation of Unit of Sale, Unit Price and Unit Cost	
	 Types of Costs - Variable and Fixed, Operational Costs 	
	Break Even Analysis	
	Understand the meaning and concept of the term Cash	
	Inflow and Cash Outflow	
	Prepare a Cash Flow Projection	
	 Pricing and Factors affecting pricing 	
	 Understand the importance and preparation of Income 	
	Statement	
	Launch Strategies after pricing and proof of concept	
	Branding - Business name, logo, tag line	
	Promotion strategy	
5	BUSINESS PLAN PREPARATION	10
	Generation of Ideas,	
	Business Ideas vs. Business Opportunities	

- Selecting the Right Opportunity
- Product selection
- · New product development and analysis
- Feasibility Study Report Technical analysis, financial analysis and commercial analysis
- Market Research Concept, Importance and Process
- Marketing and Sales strategy
- Digital marketing
- Social Entrepreneurship
- Risk Taking-Concept
- Types of business risks

REFERNCE BOOKS:

- Dr. G.K. Varshney, Fundamentals of Entrepreneurship, Sahitya Bhawan Publications, Agra - 282002
- Dr. G.K. Varshney, Business Regulatory Framework, Sahitya Bhawan Publications, Agra - 282002
- Robert D. Hisrich, Michael P. Peters, Dean A. Shepherd, Entrepreneurship, McGraw Hill (India) Private Limited, Noida - 201301
- M.Scarborough, R.Cornwell, Essentials of Entrepreneurship and small business management, Pearson Education India, Noida - 201301
- Charantimath Poornima M. Entrepreneurship Development and Small Business Enterprises, Pearson Education, Noida - 201301
- Trott, Innovation Management and New Product Development, Pearson Education, Noida - 201301
- M N Arora, A Textbook of Cost and Management Accounting, Vikas Publishing House Pvt. Ltd., New Delhi-110044
- 8. Prasanna Chandra, Financial Management, Tata McGraw Hill education private limited, New Delhi
- I. V. Trivedi, Renu Jatana, Indian Banking System, RBSA Publishers,
 Rajasthan
- 10. Simon Daniel, HOW TO START A BUSINESS IN INDIA, BUUKS, Chennai 600018

11. Ramani Sarada, The Business Plan Write-Up Simplified - A practitioners guide to writing the Business Plan, Notion Press Media Pvt. Ltd., Chennai 600095.

Board Examination – Evaluation Pattern

Internal Mark Allocation

Assignment (Theory portion)* - 10
Seminar Presentation - 10
Attendance - 5
Total - 25

Note: * Two assignments should be submitted. The same must be evaluated and converted to 10 marks.

Guidelines for assignment:

First assignment – Unit I

Second assignment - Unit II

Guidelines for Seminar Presentation - Unit III

Each assignment should have five three marks questions and two five marks questions.

BOARD EXAMINATION

Note

- The students should be taught all units and proper exposure and field visit also arranged. All the portions should be completed before examinations.
- The students should maintain theory assignment and seminar presentation. The assignment and seminar presentation should be submitted during the Board Practical Examinations.
- 3. The question paper consists of theory and practical portions. All students should write the answers for theory questions (45 Marks)

- and practical portions (55 Marks) should be completed for board examinations.
- 4. All exercises should be given in the question paper and students are allowed to select by lot. If required the dimensions of the exercises may be varied for every batch. No fixed time allotted for each portion and students have liberty to do the examination for 3Hrs.
- 5. For Written Examination: theory question and answer: 45 Marks

 Ten questions will be asked for 3 marks each. Five questions from each unit 1 & 2. (10 X 3 = 30).
 - Three questions will be asked for 5 marks each. One question from each unit 1, 2 & 3. $(3 \times 5 = 15)$
- 6. For Practical Examination: The business plan/Feasibility report or Report on Unit 4 & 5 should be submitted during the board practical examinations. The same have to be evaluated for the report submission (40 marks).

DETAILED ALLOCATION OF MARKS

SI.	Description	Marks
No		
Part A	Written Examination - Theory Question and answer	45
	10 questions x 3 marks = 30 marks	
	3 questions x 5 marks = 15 marks	
Part B	Practical Examination - Submission on Business	40
	Plan/Feasibility Report or Report on Unit 4 & 5	
Part C	Viva voce	15
	Total	100

Blank Page

STATE BOARD OF TECHNICAL EDUCATION &TRAINING, TAMILNADU DIPLOMA IN ENGINEERING / TECHNOLOGY SYLLABUS

N-SCHEME

(To be implemented for the students admitted from the year 2020 - 2021 onwards)

Course Name : 1020 Diploma in Mechanical Engineering

Subject Code : 4020610

Semester : VI

Subject Title : Industrial Engineering and Management

TEACHING AND SCHEME OF EXAMINATION

No of weeks per semester: 16 weeks

Subject	Instructions Examination					
4020610	Hours	Hours /		Marks		
Industrial Engineering and	/ Week	Semester	Internal Assessment	Board Examinations	Total	Duration
Management	6	96	25	100*	100	3 Hrs.

^{*} Examinations will be conducted for 100 marks and it will be reduced to 75 marks for result.

Topics and Allocation of Hours:

Unit No	Topics	Hours			
1	Plant Engineering and Plant Safety	18			
II	Work Study, Method Study and WorkMeasurement	18			
III	Principles, Personnel Management and Organizatioal Behavior:	19			
IV	Financial and Material Management	18			
V	Engineering Ethics and Human Values	16			
	Test and Model Exam				
Total					

In the Indian Economy, Industries and Enterprises always find prominent place. After globalization, the students should be trained not only in manufacturing process but also in managing activities of industries. The knowledge about plant, safety, work study techniques, personnel management, financial management and engineering ethics and human values will definitely help the students as managers to suit the industries.

OBJECTIVES:

- To study the different types of layout.
- To study the safety aspects and its impacts on an organization.
- · To study different work measurement techniques.
- To study engineering ethics and human values.
- To study the staff selection procedure and training of them.
- To study capital and resources of capital.
- To study inventory control system.
- To study about organization and it's behavior.

4020610 INDUSTRIAL ENGINEERING AND MANAGEMENT DETAILED SYLLABUS

Contents: Theory

Unit	Name of the Topics	Time
I	Plant Engineering and Plant Safety	
	Chapter: 1.1: Plant Engineering: Plant - Selection of site of industry	9
	- Plant layout - Principles of a good layout - types - process, product	
	and fixed position - techniques to improve layout - Principles of	
	material handling equipment - Plantmaintenance - importance - Break	
	down maintenance, preventive maintenance and scheduled	
	maintenance.	
	Chapter: 1.2: Plant Safety: Importance - accident - causes and	9
	cost of an accident - accident proneness - prevention of accidents -	
	Industrial disputes - settlement of Industrial disputes - Collective	
	bargaining, conciliation, Mediation, arbitration - Indian Factories Act	
	1948 and its provisions related to health, welfare and safety.	

II	Work Study, Method Study and Work Measurement	
	Chapter: 2.1: Work Study: Productivity - Standard of living - method	4
	of improving productivity - Objectives - Importance of good working	
	conditions.	
	Chapter: 2.2: Method Study: Definition - Objectives - Selection of	6
	a job for method study - Basic procedure for conduct of method	
	study - Tools used - Operation process chart, Flow process chart,	
	two handed process chart, Man Machine chart, String diagram and	
	flow diagram.	
	Chapter: 2.3: Work Measurement: Definition - Basic procedure in	8
	making a time study – Employees rating factor – Application of time	
	allowances - Rest, Personal, Process, Special and Policy allowances -	
	Calculation of standard time - Problems - Basic concept of production	
	study – Techniques of work measurement - Ratio delay study,	
	Synthesis from standard data, analytical estimating and Pre determined	
	Motion Time System (PMTS).	
III	Principles, Personnel Management and Organizational Behavior:	
	Chapter: 3.1: Principles of Management: Definition of management -	7
	Administration - Organization - F.W. Taylor's and Henry Fayol's	
	Principles of Management – Functions of Manager – Directing –	
	Leadership -Types of Leadership - Qualities of a good leader -	
	Motivation - Positive and negative motivation - Modern management	
	techniques- Management Information Systems – Strategic	
	management - SWOT Analysis - Business Process Re-engineering	
	(BPR) - Enterprises Resource Planning (ERP) - Activity Based	
	Management (ABM) - Global Perspective - Principles and brief	
	description.	
	Chapter: 3.2: Personnel Management: Responsibility of human	7
	resource management - Selection procedure - Training of workers	
	- Apprentice training - On the job training and vestibule school	
	training – Job evaluation and merit rating – objectives and	
	importance - wages and salary administration - Components of wages	
	- Wage fixation - Type of wage payment - Halsey's 50% plan,	

	Rowan's plan and Emerson's efficiency plan - Problems.	
	Chapter: 3.3: Organizational behavior: Definition - organization	5
	- Types of Organization - Line, Staff, Taylor's Pure functional types -	
	Line and staff and committee type - Organizational Approaches,	
	individual behavior - causes - Environmental effect - Behavior and	
	Performance, Perception - organizational implications.	
IV	Financial and Material Management	
	Chapter: 4.1: Financial Management: Fixed and working capital -	9
	Resources of capital - shares preference and equity shares -	
	debentures - Type of debentures - Public deposits, Factory costing -	
	direct cost - indirect cost - Factory overhead - Selling price of a	
	product - Profit - Problems. Depreciation - Causes - Methods -	
	Straight line, sinking fund and percentage on diminishing value method	
	- Problems.	
	Chapter: 4.2: Material Management: Objectives of good stock control	9
	system - ABC analysis of inventory - Procurement and consumption	
	cycle - Minimum Stock, Lead Time, Reorder Level - Economic order	
	quantity - problems - supply chain management - Introduction -	
	Purchasing procedure - Store keeping - Bin card.	
V	Engineering Ethics and Human Values	
	Chapter: 5.1: Engineering Ethics: Definition - engineering ethics -	9
	personal and business ethics - duties and rights - engineering as a	
	profession - core qualities of professional practitioners - environment	
	and their impact - code of ethics - procedure for solving ethical conflicts	
	- ethical judgement - Kohiberg's stages of moral development - value	
	based ethics - engineers as managers, consultants and leaders -	
	environmental ethics - computer ethics - Intellectual Property Rights	
	(IPRs).	
	Chapter: 5.2: Human values : Morals - values - integrity - service	7
	learning - civic virtue - respect for others - living peacefully - caring -	
	sharing - honesty - courage - valuing time cooperation - commitments	
	- empathy - selfconfidence - character - stress management.	

Reference Books:

- Industrial Engineering and Management, O.P. Khanna, Revised Edition Publications (P) Ltd – 2004, 67/4 Madras House, Daryaganj, New Delhi-110002.
- 2. Engineering Economics and Management, T.R. Banga& S.C. Sharma, McGraw Hill Edition. 2 2001, New Delhi.
- 3. Herald Koontz and Heinz Weihrich, Essentials of Management, McGraw Hill Publishing Company, Singapore International Edition. Latest
- 4. Govindarajan .M, Natarajan. S, Senthilkumar V.V, Engineering ethics, prentice hall of India New Delhi, 2004.
- 5. Management, Aglobal perspective, Heinz Weihrich, Harold Koontz, 10th Edition, McGraw Hill International Edition. Latest.
- 6. Essentials of Management,4th Edition, Joseph L. Massie, Prentice Hall of India, New Delhi 2004.
- 7. S.Chandran, Organizational Behaviours, Vikas Publishing House Pvt. Ltd. Latest
- 8. M.Govindarajan and S.Natarajan, Principles of Management, Prentce Hall of India Pvt.Ltd. New Delhi. Latest.
- 9. Charles B. Fledderman, Engineering ethics, pearson prentice hall, New Jersey, 2004.

Blank Page

STATE BOARD OF TECHNICAL EDUCATION &TRAINING, TAMILNADU DIPLOMA IN ENGINEERING / TECHNOLOGY SYLLABUS

N - SCHEME

(To be implemented for the students admitted from the year 2020 - 2021 onwards)

Course Name : 1020 Diploma in Mechanical Engineering

Subject Code : 4020620

Semester : VI

Subject Title : E Vehicle Technology & Policy

TEACHING AND SCHEME OF EXAMINATION

No of weeks per semester: 16 weeks

Subject	Insti	ructions	ons Examination			
4020620	Hours	Hours /		Marks		
E Vehicle Technology &	/ Week	Semester	Internal Assessment	Board Examinations	Total	Duration
Policy	4	64	25	100*	100	3 Hrs.

^{*} Examinations will be conducted for 100 marks and it will be reduced to 75 marks for result.

Topics and Allocation of Hours

Unit No	Topics					
I	Environmental impact and history, Types of Electric vehicles	12				
II	Electric vehicle, Electrical Propulsion System	12				
III	Energy Storages, Charging System, Effects and Impacts	11				
IV	Electric Mobility Policy Frame Work	11				
V	Tamilnadu E-Vehicle Policy 2019	11				
	Test and Model Exam					
Total						

The world is transitioning to cleaner mobility options with the aim at improving air quality and reducing dependency on fossil fuels. Electric Vehicles (EVs) have emerged a popular clean mobility choice to reduce emissions. EVs are powered fully or partially by batteries, they can help to reduce dependence on fossil fuels also air quality. Tamil Nadu is one of the most advanced states in India. Tamil Nadu has a highly developed industrial eco-system and is very strong in sectors like automobiles and auto-components. Many globally renowned companies have setup their manufacturing facilities in Tamil Nadu. Due the rapid depletion of fossil fuel and increase in fuel cost, environmental pollution, the shift to clean transport is necessary. This subject introduced by keeping all the above factors.

OBJECTIVES:

- To learn the environmental impact and history of Electric Vehicles.
- To understand the concept of Electric Vehicle and its types.
- To study the configurations of Electric Vehicles
- To acquire knowledge about Energy Storages, Charging System, Effects and Impacts
- To appreciate the Electric Mobility Policy Frame work India and EV Policy Tamil Nadu 2019.

4020620 E Vehicle Technology & Policy DETAILED SYLLABUS

Contents: Theory

Unit	Name of the Topics	Hours
I	Environmental impact and history:	6
	Environmental impact of conventional vehicle - Air pollution – Petroleum	
	resources - History of Electric vehicles & Hybrid Electric Vehicles -	
	Conventional drive train system - Rear Wheel, Front Wheel and All	
	wheel - Parts of Drive train system	
	Types of Electric Vehicles:	6
	Introduction to Battery Electric Vehicle (BEV) - Definition BEV -	
	Necessity BEV - Different between BEV and Conventional Vehicle -	

	Advantages of BEV - Block diagram of BEV - Hybrid electric Vehicle	
	(HEV) - Plug-in Hybrid Electric Vehicle (PHEV) - Fuel Cell Electric	
	Vehicle (FCEV) - Description.	
II	Electric Vehicles:	6
	Configurations of Electric Vehicle - Performance of Electric Vehicles -	
	Tractive Effort in Normal Driving - energy consumption.	
	Hybrid Electric Vehicles: Concept of Hybrid electric drive trains -	
	Architecture of Hybrid Electric Drive trains – Series, Parallel and Series &	
	Parallel	
	Electric Propulsion Systems:	6
	Types of EV motors - DC motor drives- Permanent Magnetic Brush Less	
	DC Motor Drives (BLDC) - Principles, Construction and Working - Hub	
	motor Drive system - Merits and Demerits of DC motor drive, BLDC	
	motor drive	
III	Energy Storages:	5
	Electrochemical Batteries – Battery Technologies – Construction and	
	working of Lead Acid Batteries, Nickel Based Batteries and Lithium	
	Based Batteries - Role of Battery Management System (BMS)- Battery	
	pack development Technology- Cell Series and Parallel connection to	
	develop battery pack.	
	Charging:	4
	Battery Charging techniques - Constant current and Constant voltage,	
	Trickle charging - Battery Swapping Techniques - DC charging -	
	Wireless charging - Maintenance of Battery pack - Latest development	
	in battery chemistry.	
	Effects and Impacts:	1
	Effects of EV – Impacts on Power grid – Impacts on Environment –	
	Impacts on Economy.	
IV	Electric Mobility Policy Frame Work	11
	Government of India Electric Mobility Policy Frame work - Global	
	Scenario of EV adoption - Electric mobility in India - National Electric	
	Mobility Mission Plan 2020 – Action led by Original Equipment	
	Manufacturers - Need of EV Policy - Advantage of EV Eco system -	

Ī		Scope and Applicability of EV Policy - ARAI Standards for Electric	
		Vehicle - AIS 038, AIS 039 &AIS 123 - Key Performance Indicator -	
		Global impact - Trends and Future Developments	
-	V	Tamil Nadu E-Vehicle Policy 2019	11
		Tamil Nadu E-vehicle Policy 2019: Vehicle Population in Tamil Nadu -	
		Objectives of EV Policy - Policy Measures - Demand side incentives -	
		Supply side incentives to promote EV manufacturing – Revision of	
		Transport Regulation of EV - City building codes - Capacity Building and	
		Skilling - Charging structure - implementing agencies - Reasearch	
		&Development and Business Incubation - Recycling Ecosystem -	
		Battery and EVs	
1			

Reference Books

- Modern Electric, Hybrid Electric and Fuel Cell Vehicles, Mehrdad Ehsani, Yimin Gao, Sebastien E.Gay, Ali Emadi, CR Press, London, New York.
- Comparison of Electric and Conventional Vehicles in Indian Market: Total Cost of Ownership, Consumer Preference and Best Segment for Electric Vehicle (IJSR), Akshat Bansal, Akriti Agarwal
- A Comprehensive Study of Key Electric Vehicle (EV) Components,
 Technologies, Challenges, Impacts, and Future Direction of Development
 (MDPI), Fuad Un-Noor, Sanjeevikumar Padmanaban, Lucian Mihet-Popa,
 Mohammad Nurunnabi Mollah and Eklas Hossain.
- 4. Electric Vehicles: A future Projection CII October 2020 report.
- Design and analysis of aluminum/air battery system for electric vehicles,
 Shaohua Yang, Harold Knickle, Elsevier.
- Propelling Electric Vehicles in India, Technical study of Electric Vehicles and Charging Infrastructure
- ZERO EMISSION VEHICLES (ZEVs): TOWARDS A POLICY FRAMEWORK
 NTI Aayog.
- FASTER ADOPTION OF ELECTRIC VEHICLES IN INDIA: PERSPECTIVE OF CONSUMERS AND INDUSTRY, The Energy and Resources Institute, New Delhi.
- India EV Story: Emerging Opportunities by Innovation Norway.
 Automotive Industry Standards AIS 038, AIS 039 & AIS 123 Manual

STATE BOARD OF TECHNICAL EDUCATION &TRAINING, TAMILNADU DIPLOMA IN ENGINEERING / TECHNOLOGY SYLLABUS

N - SCHEME

(To be implemented for the students admitted from the year 2020 – 2021 onwards)

Course Name : 1020 Diploma in Mechanical Engineering

Subject Code : 4020631

Semester : VI

Subject Title : Industrial Robotics and 3D Printing

TEACHING AND SCHEME OF EXAMINATION

No of weeks per semester: 16 weeks

Subject	Instr	uctions		Examination	n	
4020631	Hours	Hours /		Marks		
Industrial Robotics and 3D	/ Week	Semester	Internal Assessment	Board Examinations	Total	Duration
Printing	5	80	25	100*	100	3 Hrs.

^{*} Examinations will be conducted for 100 marks and it will be reduced to 75 marks for result.

Topics and Allocation of Hours:

Unit No	Topics	Hours
I	Fundamentals of Robot Technology	12
II	Drive Systems, End Effecters, Sensors and Machine Vision System	12
III	Robot Programming, Robot Applications in Maufacturing	12
IV	Introduction and Design for Additive Manufacturing	18
V	Additive Manufacturing Processes	19
	Test and Model Exam	07
	Total	80

Rapid industrialization and globalization needs industries to be more competitive and deliver cost effective quality products. This needs industries to implement flexible manufacturing systems where Robotic technology plays major role. Hence study of robotic technology is very essential.

3D printing is often utilized when manufacturers need to create a product accurately, quickly and at a low quantity. This has lead to 3D printers being brought in to prototype industrial robots, helping to aid the development of better, more efficient robots in the industrial sector.

OBJECTIVES:

- Understand fundamentals of robotics
- Acquire knowledge structure and elements of robot
- Gain knowledge on controller and various drives used in robotics
- Develop knowledge on role of sensors and vision system
- Acquire skill to program and control robot
- Understand to adopt robot to various industrial applications.
- To acquire the knowledge on 3D Printing and design principles for additive manufacturing
- To understand the principles of latest manufacturing processes in Additive manufacturing

4020631 Industrial Robotics and 3D Printing DETAILED SYLLABUS

Contents: Theory

Unit	Name Of The Topic	Hours
I	Fundamentals of Robot Technology	12
	Introduction - History of robot- Definitions- Basic configuration of	
	Robotics - Robot Components - Manipulator, End effecter,	
	Driving system, Controller and Sensors - Degrees of freedom -	
	Links and joints - Types of joints - Joint notation scheme - Pitch,	
	Yaw, Roll - Classification of robots - Work envelope and Work	
	Volume - Effect of structure on Control ,Work envelop and Work	
	volume- Introduction to PUMA robot- Robot controller -	

	Configuration - Four types of controls - Open loop and closed	
	loop controls – Speed of response and stability – Precision of	
	movements: Spatial resolutions, accuracy and repeatability.	
II	Drive Systems, End Effecters, Sensors and Machine Vision	12
	System	
	Pneumatic drives - Hydraulic drives - Mechanical drives -	
	Electrical drives - Stepper motors, DC Servo motors and AC	
	Servo motors- Applications and Comparisons of Drives. End	
	effecters - Grippers - Mechanical Grippers, Magnetic Grippers,	
	Vacuum Grippers- Selection and design considerations in robot	
	gripper- Requirements of Sensors - Position sensors: LVDT,	
	Resolvers, Optical encoders- Proximity sensors: Inductive,	
	Capacitive, Ultrasonic and Optical proximity sensors- Touch	
	Sensors - Range Sensors- Machine Vision System: Sensing &	
	Digitizing Image Data - Image Processing and Analysis -	
	Application	
III	Robot Programming, Robot Applications In Manufacturing	12
	Forward kinematics, Inverse kinematics and differences –	
	Forward kinematics and Reverse kinematics of manipulators with	
	Two and Three degrees of freedom - Derivations. Robot	
	programming -Lead through programming, Textual programming	
	- Teach Pendant for Robot system- Robot programming	
	languages - Motion commands, Sensor commands, End effecter	
	commands. Robot applications - Material handling-Spot welding -	
	Arc welding - Spray painting - Assembling - Finishing-AGV-RGV.	
IV	Introduction and Design for Additive Manufacturing	
	Introduction to Additive Manufacturing	9
	Additive Manufacturing - 3D Printing - Rapid prototyping -	
	Overview - Need - Additive manufacturing Vs CNC Machining -	
	Development of Additive Manufacturing Technology - Principle of	
	AM Process - Generalised Additive Manufacturing Process Chain	
	- Classification - Benefits - Direct and Indirect process,	
	Prototyping, Manufacturing and Tooling	
<u> </u>		

	Design for Additive Manufacturing	9
	Design tools: Data processing - CAD model preparation - STL file	
	- Part orientation and support structure generation - Model slicing	
	- Tool path generation. Design for Additive Manufacturing:	
	Concepts and objectives - AM unique capabilities - DFAM for part	
	quality improvement - strategies - Design Rules - Quality	
	aspects – Software for AM – MIMICS, etc.	
V	Additive Manufacturing Processes	
	Photo polymerization and Powder Bed Fusion Processes	7
	Photo polymerization: SLA - Photo curable materials - Process -	
	reaction rates - scan patterns - Advantages and Applications.	
	Powder Bed Fusion: SLS - Process description - powder fusion	
	mechanism - material feed system - Process Parameters -	
	Materials and Applications. Electron Beam Melting	
	Extrusion Based And Sheet Lamination Processes	5
	Extrusion Based System: FDM - Introduction - Basic Principle -	
	plotting and path control - Materials - Applications and Limitations	
	- Bio-extrusion. Sheet Lamination Process: LOM - Materials -	
	Gluing or Adhesive bonding - Thermal bonding - Ultrasonic AM.	
	Printing Processes And Beam Deposition Processes	7
	Droplet formation technologies - Continuous mode - Drop on	
	Demand mode - Three Dimensional Printing - Advantages - Bio-	
	plotter - Beam Deposition Process: LENS- Process description -	
	Material delivery - Process parameters - Materials -	
	Benefits.Applications of AM technologies in Automotive,	
	Manufacturing, Architectural, Healthcare, and Consumer products.	

Reference Books:

- Industrial Robotics Technology, Programming and Applications, P.Groover, MCGraw Hill, 2001
- 2. Chua C.K., Leong K.F., and Lim C.S., "Rapid prototyping: Principles and applications", Third edition, World Scientific Publishers, 2010.

- Ian Gibson, David W. Rosen, Brent Stucker "Additive Manufacturing Technologies: Rapid Prototyping to Direct Digital Manufacturing" Springer, 2010.
- 4. Robotics Control, Sensing, Vision and Intelligence, Fu.K.S.Gonzalz.R.C., and Lee C.S.G, McGraw-Hill Book Co., 1987
- 5. Robotics for Engineers, Yoram Koren, McGraw-Hill Book Co., 1992
- 6. Robotics and Image Processing, Janakiraman.P.A, Tata McGraw-Hill, 1995
- Andreas Gebhardt "Understanding Additive Manufacturing: Rapid Prototyping, Rapid Manufacturing" Hanser Gardner Publication 2011.
- 8. Kamrani A.K. and Nasr E.A., "Rapid Prototyping: Theory and practice", Springer, 2006.
- 9. Liou L.W. and Liou F.W., "Rapid Prototyping and Engineering applications: A tool box for prototype development", CRC Press, 2007.
- 10. Tom Page, "Design for Additive Manufacturing" LAP Lambert Academic Publishing, 2012.
- 11. Amit Bandyopadhyay, and Susmita Bose, "Additive Manufacturing", CRC Press.
- 12. John O Milewski., "Additive Manufacturing of Metals: From Fundamental Technology to Rocket Nozzles, Medical Implants, and Custom Jewellery", Springer Series in Materials Science
- 13. Sabrie Soloman. "Additive Manufacturing: Advanced Manufacturing Technology in 3d Print Deposit"
- 14. David Ian Wimpenny and Pulak M Pandey, "Advances in 3D Printing and Additive Manufacturing Technologies"
- 15. Andreas Gebhardt, Hanser, "Understanding Additive Manufacturing"

Blank Page

STATE BOARD OF TECHNICAL EDUCATION &TRAINING, TAMILNADU DIPLOMA IN ENGINEERING / TECHNOLOGY SYLLABUS

N - SCHEME

(To be implemented for the students admitted from the year 2020 - 2021 onwards)

Course Name : 1020 Diploma in Mechanical Engineering

Subject Code : 4020632

Semester : VI

Subject Title : Refrigeration and Air-Conditioning

TEACHING AND SCHEME OF EXAMINATION

No of weeks per semester: 16 weeks

Subject	Instr	uctions		Examination	n	
4020632	Hours	Hours /		Marks		
Refrigeration and Air-Conditioning	/ Week	Semester	Internal Assessment	Board Examinations	Total	Duration
	5	80	25	100*	100	3 Hrs.

^{*} Examinations will be conducted for 100 marks and it will be reduced to 75 marks for result.

Topics and Allocation of Hours:

Unit No	Topics	Hours
I	Refrigeration System And Refrigeration Equipments	15
II	Vapour Compression Refrigeration System And Vapour Absorption Refrigeration System	15
III	Refrigerant Flow Controls, Refrigerants And	15
""	Lubricants, Applications Of Refrigeration	
IV	Psychrometry And Comfort Air Conditioning	14
V	Air Conditioning Systems And Cooling Load Calculations	14
	Test and Model Exam	7
	TOTAL	80

Requirement of human comfort, maintenance of machines and preserving Perishables through air conditioning is very essential. Hence learning the study of refrigeration principles, refrigeration system, Concept of air-conditioning and methods of facilitates quality design of air conditioners are essential.

OBJECTIVES:

- o Explain the working of open and closed air system of refrigeration.
- Describe the working and construction of compressors used for airconditioning
- Explain the vapour compression refrigeration system.
- Explain the vapour absorption refrigeration system.
- Compare the properties and applications of various refrigerants.
- Define the parameters used for air conditioning.
- o To Use the psychometric chart.
- Estimate the cooling load for the given requirement.
- Explain the industrial application of refrigeration.

4020632 REFRIGERATION AND AIR-CONDITIONING DETAILLED SYLLABUS

Unit	Name Of The Topic	Hours
I	REFRIGERATION SYSTEM	15
	Thermodynamic state of a pure substances - modes of heat	
	transfer - laws of heat transfer - mechanisms of production of cold	
	- unit of refrigeration - types of refrigeration - reversed Carnot	
	cycle-C.O.P of heat engine-heat pump- refrigerating machine -	
	principle of working of open and closed air system of refrigeration -	
	Advantages and disadvantages - problems.	
	REFRIGERATION EQUIPMENTS	
	Compressor – principle of working and constructional details of	
	reciprocating and rotary compressors, hermetically and	
	semihermetically sealed compressors - condensers - principle of	
	working and constructional details of air cooled and water cooled	

	and
disadvantages - natural and forced draught cooling tov	wers.
Evaporators – natural circulation and forced circulation ty	pe -
principle of working constructional details.	
II VAPOUR COMPRESSION REFRIGERATION SYSTEM	15
Principle of working of vapour compression system – analys	sis of
vapour compression cycle using T-s diagram and p-H diagram	ram-
refrigerating effect - compression work - C.O.P - e	effect
ofsuperheating and under cooling - problems - effect	ct of
evaporative	
pressure – condenser pressure – liquid – vapour refrigera	ation
heatexchangers - advantages and disadvantages of superhe	ating
and Under cooling - use of flash chamber and accumulator.	
VAPOUR ABSORPTION REFRIGERATION SYSTEM	
Simple absorption system - Electrolux system - Solar absorp	otion
system - absorption system comparison with Mecha	nical
(Compression) refrigeration system.	
III REFRIGERANT FLOW CONTROLS, REFRIGERANTS AND	15
LUBRICANTS AND APPLICATION OF REFRIGERATION	
LUBRICANTS AND APPLICATION OF REFRIGERATION Capillary tube - automatic expansion valve - thermos	
	static
Capillary tube - automatic expansion valve - thermos	static ator –
Capillary tube - automatic expansion valve - thermos expansion valve - solenoid valve - evaporator pressure regula	static ator – erties
Capillary tube - automatic expansion valve - thermos expansion valve - solenoid valve - evaporator pressure regula suction pressure regulator - selection of a refrigerant - proper	static ator – erties F12,
Capillary tube - automatic expansion valve - thermose expansion valve - solenoid valve - evaporator pressure regular suction pressure regulator - selection of a refrigerant - proper and Applications of following refrigerants SO2, CH4, F11,	static ator – erties F12,
Capillary tube - automatic expansion valve - thermose expansion valve - solenoid valve - evaporator pressure regular suction pressure regulator - selection of a refrigerant - proper and Applications of following refrigerants SO2, CH4, F11, F22, and NH3 - lubricants used in refrigeration and	static ator – erties F12,
Capillary tube - automatic expansion valve - thermose expansion valve - solenoid valve - evaporator pressure regular suction pressure regulator - selection of a refrigerant - proper and Applications of following refrigerants SO2, CH4, F11, F22, and NH3 - lubricants used in refrigeration and applications, Cryogenics.	static ator – erties F12, their
Capillary tube - automatic expansion valve - thermose expansion valve - solenoid valve - evaporator pressure regular suction pressure regulator - selection of a refrigerant - proper and Applications of following refrigerants SO2, CH4, F11, F22, and NH3 - lubricants used in refrigeration and applications, Cryogenics. APPLICATIONS OF REFRIGERATION	static ator – erties F12, their
Capillary tube - automatic expansion valve - thermose expansion valve - solenoid valve - evaporator pressure regular suction pressure regulator - selection of a refrigerant - proper and Applications of following refrigerants SO2, CH4, F11, F22, and NH3 - lubricants used in refrigeration and applications, Cryogenics. APPLICATIONS OF REFRIGERATION Slow freezing - quick freezing - cold storage - frozen sto	static ator – erties F12, their rage - ice
Capillary tube - automatic expansion valve - thermose expansion valve - solenoid valve - evaporator pressure regular suction pressure regulator - selection of a refrigerant - proper and Applications of following refrigerants SO2, CH4, F11, F22, and NH3 - lubricants used in refrigeration and applications, Cryogenics. APPLICATIONS OF REFRIGERATION Slow freezing - quick freezing - cold storage - frozen storage - dairy refrigeration - ice cream cabinets -	static ator – erties F12, their rage - ice
Capillary tube - automatic expansion valve - thermose expansion valve - solenoid valve - evaporator pressure regular suction pressure regulator - selection of a refrigerant - proper and Applications of following refrigerants SO2, CH4, F11, F22, and NH3 - lubricants used in refrigeration and applications, Cryogenics. APPLICATIONS OF REFRIGERATION Slow freezing - quick freezing - cold storage - frozen storage - dairy refrigeration - ice cream cabinets - making - Water cooler, milk cooler, bottle cooler - frost	static ator – erties F12, their rage - ice
Capillary tube - automatic expansion valve - thermose expansion valve - solenoid valve - evaporator pressure regular suction pressure regulator - selection of a refrigerant - proper and Applications of following refrigerants SO2, CH4, F11, F22, and NH3 - lubricants used in refrigeration and applications, Cryogenics. APPLICATIONS OF REFRIGERATION Slow freezing - quick freezing - cold storage - frozen sto freeze drying - dairy refrigeration - ice cream cabinets - making - Water cooler, milk cooler, bottle cooler - frost refrigeration.	static ator – erties F12, their rage - ice free

	dew point - humidity - specific and absolute - relative humidity -	
	degree of saturation - enthalpy of moist air - adiabatic saturation of	
	air by evaporation of water – psychometric chart and its uses –	
	psychometric processes - sensible heating and cooling -	
	humidifying and heating - dehumidifying and cooling - adiabatic	
	cooling with humidification - total heating or cooling processes -	
	sensible heat factor - by pass factor with simple problems -	
	Governing optimum effective temperature - comfort chart - design	
	consideration.	
V	AIR CONDITIONING SYSTEMS	14
	Equipment for air conditioning and insulation factors -	
	airpurification - temperature control - humidity control - dry and	
	wet filters - centrifugal dust collector - air washer humidifier -	
	dehumidifier - fans and blowers - grills and registers - summerand	
	winter air conditioning, window type air conditioner - split type air	
	conditioner system - properties of ideal insulator, types of	
	insulating materials - air distribution and duct systems - tools and	
	Installation, servicing and maintenance of R & AC systems.	
	COOLING LOAD CALCULATIONS	
	Different heat sources - conduction heat load - radiationLoad of	
	sun - occupants load - equipment load - infiltration air load-	

Reference books:

 Refrigeration and air conditioning, P.L. Ballaney, Khanna Publishers, 2B,North Market, Naisarak, New Delhi 110 006.

miscellaneous heat sources - fresh air load - simple problems.

- 2. Refrigeration and air conditioning, V.K. Jain,
- 3. Industrial Refrigeration Hand Book, Wilbert F. Steocker
- 4. A course in refrigeration and air conditioning, Domkundwar,
- 5. Principles of refrigeration, Dossat,
- 6. Home refrigeration and air conditioning, Audels, Theo.Audel & Co. publisher,199 Edn.49, West 23rd Street, New York. 1998
- 7. Refrigeration and air conditioning, C.P Arora,
- 8. Cryogenic systems Randell Fd Barron.

STATE BOARD OF TECHNICAL EDUCATION &TRAINING, TAMILNADU DIPLOMA IN ENGINEERING / TECHNOLOGY SYLLABUS

N - SCHEME

(To be implemented for the students admitted from the year 2020 – 2021 onwards)

Course Name : 1020 Diploma in Mechanical Engineering

Subject Code : 4020633

Semester : VI

Subject Title : Automobile Technology

TEACHING AND SCHEME OF EXAMINATION

No of weeks per semester: 16 weeks

Subject	Instr	uctions		Examination	n	
	Hours	Hours /		Marks		
4020633 Automobile	/ Week	Semester	Internal Assessment	Board Examinations	Total	Duration
Technology	5	80	25	100*	100	3 Hrs.

^{*} Examinations will be conducted for 100 marks and it will be reduced to 75 marks for result.

Topics and Allocation of Hours:

Unit No	Topics	Hours
I	Automobile Engines	14
II	Fuel Feed Systems and Alternativefuels	14
III	Transmission and Power Trains	15
IV	Automobile Chassis	15
V	Electrical Equipment & Hybrid Electric Vehicles	15
Test and Model Exam		07
Total		

Automobile is one of the key areas of development in India facilitated by Multinational Companies. As Automobile is the Major sources of employing man power a thorough knowledge on Automobile Engine construction and its functioning is required with due consideration on pollution control.

OBJECTIVES:

- Explain about the constructional details of an Automobile engine including cooling and lubrication system.
- Describe fuel feed systems for petrol and diesel engines with all devices involved in it.
- Explain the construction and functional features of the power transmission systems and various parts involved in it.
- Explain the functions of different types of steering, suspension and brake systems.
- Describe the different types of chassis and their functions.
- Familiarize electrical and electronic equipments used in automobile.
- To understand the emerging trends of electric vehicles, hybrid electric vehicles and solar vehicles.
- To know the automobile emissions and its effects on environment.

4020633 AUTOMOBILE TECHNOLOGY DETAILED SYLLABUS

Contents: Theory

Unit	Name Of The Topic	Hours
I	Automobile Engines	
	Basic Engine Components – Functions , types , materials and	14
	construction of -Cylinder block - Crankcase - oil pan - Cylinder	
	head - Gaskets - cylinder liners- Comparison of liners - Piston -	
	piston rings - types of compression rings and oil control rings -	
	piston pin - Connecting rod - methods of connecting piston and	
	Connecting rod - Crankshaft - flywheel - Cam shaft - Valve and	
	Valve mechanism - L-I-F-T.Cooling systems - purpose - types -	

	air and water cooling systems - merits and demerits -pump	
	assisted water cooling systems -components - water pump, fan -	
	thermostat – types - radiator -types -pressure cap - troubles in	
	cooling system. Lubrication systems - purpose - types of	
	lubricants - additives - Service rating of oil - types of lubricating	
	systems - Full pressure system - techniques of cylinder and piston	
	lubrication - oil filters - full flow and bypass filter systems -	
	Troubles in lubrication system.	
II	Fuel Feed Systems And Alternative fuels	
	Requirements of good fuel-Types of fuel feed systems- S.U.	12
	Electrical fuel pump - fuel filter - Air cleaners - types- petrol	
	injection -merits and demerits - DTSI - VTI - CCVTI - PGMFI -	
	MPFI system. Layout of diesel and petrol fuel feed system - single	
	acting fuel feed pump - fuel injection pumps - Construction and	
	working of distributor type pump - CRDI system - fuel injectors -	
	types - Single & Multi hole - pintle and pintaux - fuel filters -	
	primary and secondary filters.	
	Alcohol, Hydrogen, Compressed Natural Gas, Liquefied Petroleum	3
	Gas and Bio Diesel - Properties, Suitability, Merits and Demerits -	
	Engine Modifications	
III	Transmission And Power Trains	
	General arrangement of power transmission system –	5
	Arrangement of front engine rear drive - rear engine rear drive -	
	front engine front drive - four wheel drive - applications - clutch -	
	function - Components - Types - Single plate ,multi plate and	
	diaphragm spring clutch - fluid coupling - Clutch troubles and their	
	causes.	
	Gear box - purpose - various resistance to motion - types of gear	3
	boxes -constant mesh and synchromesh-gear box troubles and	
	their causes.	
	Drive line - propeller shaft - Universal joint - Cross type only - slip	7
	joint - final drive - function - types of gear arrangement - straight	
	& spiral Bevel , Hypoid ,Worm and Worm Wheel – merits , demerits	

	and application - Hotch kiss drive -Torque tube drive - radius rod.	
	Differential - purpose - Construction and operation - Self locking	
	and non slip differential - Differential troubles and their Causes -	
	Semi floating, three quarter floating and full floating rear axles.	
IV	Automobile Chassis	
	Front axle - Types - Stub axle - Types - Steering system -	7
	Ackermann Principle of Steering - Wheel alignment - Factors -	
	Camber , Caster , King pin inclination , Toe in and Toe out on turns	
	- Steering linkages - Steering gears -Cam and double roller	
	recirculating ball type, Rack and Pinion - Steering troubles and	
	causes - power steering - Necessity - types - Layout of any one	
	type - Collapsible Steering system.	
	Suspension system - Functions - Type of springs - Leaf, coil and	3
	Torsion bar- Front suspension systems - independent front	
	suspension -merits and demerits - types - rear end suspension -	
	Air suspension - shock absorber -purpose - telescopic type -	
	construction and working.	
	Brake system - functions - classification of brakes - drum brakes	3
	- leading shoe and trailing shoe - Self energizing action -	
	hydraulic brake - brake bleeding - Air assisted hydraulic brakes -	
	Air brake - layout , functions of each component and application	
	only - disc brakes - construction and working - comparison of disc	
	and drum type - brake troubles and their causes - anti lock Brake	
	system.	
	Wheels - types of wheels - brief description and applications -	2
	tyres - function- construction of tyres - cross and radial ply tyres -	
	comparison.	

V **Electrical Equipment & Hybrid Electric Vehicles** 6 Battery - lead acid battery - Nickel alkaline battery - construction battery rating - charging - testing - starting circuit - construction and operation of starter motor - starting motor drives - over running clutch and Bendix drive - construction and operation solenoid switch - Charging circuit - alternator construction and operation - regulators - Dynamo. Ignition system - Types - High tension magneto - electronic 5 ignition - Ignition system troubles and remedies. Lighting system circuit - Head light - Aiming and adjustment - sealed beam head lights - directional signal circuits - fluorescent lamp - Horn circuits Wind screen wiper. Introduction: Concept and environmental importance of EVs, HEVs 4 and solar vehicles. Electric vehicles: Layout, construction and working. Hybrid electric vehicles: Types, layout, hybridization factor, plug in hybrid electric vehicles, fuel efficiency analysis. Challenges and future scope of EVs and HEVs. EMISSION STANDARDS: Euro I, II, III and IV norms, Bharat Stage II, III, IV norms. Motor Vehicle Act.

Reference Books:

- 1. Automobile Engineering, G.B.S.Narang, Khanna Publishers, NewDelhi.
- AutomotiveMechanics, William H.crouse and Donald .L. Anglin, Tata McGraw- Hill Publishing CompanyLtd, NewDelhi.
- 3. The Automobile, Harbans Singh Reyat, S.Chand &Co Ltd, NewDelhi
- 4. Vehicle and Engine technology. Vol. I, HeinzHeisler, , ELBS
- 5. Automotive Mechanics, Joseph Heitner, East-west Press (P) Ltd, NewDelhi
- Internal Combustion engines, M.L.Mathur &R.P.Sharma, Dhanpat Rai & Sons,
- 7. Modern Electric, Hybrid Electric and Fuel Cell Vehicles, Mehrdad Ehsani, Yimin Gao, Sebastien E.Gay, Ali Emadi, CR Press, London, New York
- 8. Electric & hybrid Vehicle, A.K.babu, Khanna Publications, New delhi.

Blank Page

STATE BOARD OF TECHNICAL EDUCATION &TRAINING, TAMILNADU DIPLOMA IN ENGINEERING / TECHNOLOGY SYLLABUS

N - SCHEME

(To be implemented for the students admitted from the year 2020 - 2021 onwards)

Course Name : 1020 Diploma in Mechanical Engineering

Subject Code : 4020640

Semester : VI

Subject Title : Solid Modelling Practical

TEACHING AND SCHEME OF EXAMINATION

No of weeks per semester: 16 weeks

Subject	Instructions		Subject Instructions Examination			
	Hours	Hours /		Marks		
4020640 Solid Modelling	/ Week	Semester	Internal Assessment	Board Examinations	Total	Duration
Practical	6	96	25	100*	100	3 Hrs.

^{*} Examinations will be conducted for 100 marks and it will be reduced to 75 marks for result.

RATIONALE:

A Mechanical Engineering Diploma Engineer is expected to possess a thorough understanding of drawing, which includes clear visualization and proficiency in reading and interpreting a wide variety of production drawing. The market driven economy demands frequent changes in product design to suit the customer requirements. The introduction of this subject is to provide hands on experience in sketching and modeling of the industrial components using any one of the Computer Aided Design and Modelling packages. The aim of this subject is to help the student to attain the industry identified competency through practice in CAD software.

OBJECTIVES:

Prepare 2D Drawing using sketcher or part modelling of any parametric CAD

software.

• Generate 3D Solid models from 2D sketch or part modelling of any parametric

CAD software.

Prepare assembly of part models using assembly of any parametric CAD

software.

Generate orthographic views of 3D solid models/assemblies using drafting of

any parametric software.

Plot a drawing for given part model/assembly.

DETAILED SYLLABUS

Contents: Practical

Introduction

Parametric CAD software - sketch - elements - entities: line - circle - arc - ellipse -

polygon - text - dimensions - sketch tools - fillet - chamfer - offset - trim - extend

- mirror - rotate - block. Partmodelling- reference planes - reference point -

reference axes - co-ordinate system - extrude - revolve - swept - helix and spiral -

lofts - dome - shell - draft - rib - wrap - intersect - holes - patterns. Assembly -

approaches - mate - coincident - sub assembly -rebuild - isolate. Drawing views -

Save - Plot - model view - exploded view - projected view - section view - import -

export - Appearance - rendering.

Exercises

PART A: Draw the given 3D drawing using 3D modelling commands.

1. Model 1

2. Model 2

3. Model 3

4. Model 4

5. Model 5

6. Model 6

PART B: Draw the part models and assemble the components using 3D modelling.

1. Revolving Centre

206

- 2. Tail stock
- 3. Machine Vice
- 4. Crane hook
- 5. Petrol Engine Connecting Rod
- 6. Pipe Vice

Board Examination

Note: All the exercises should be completed All the exercises should be given for examination, the students are permitted to select by lot or the question paper from DOTE should be followed. Record note book should be submitted during examination.

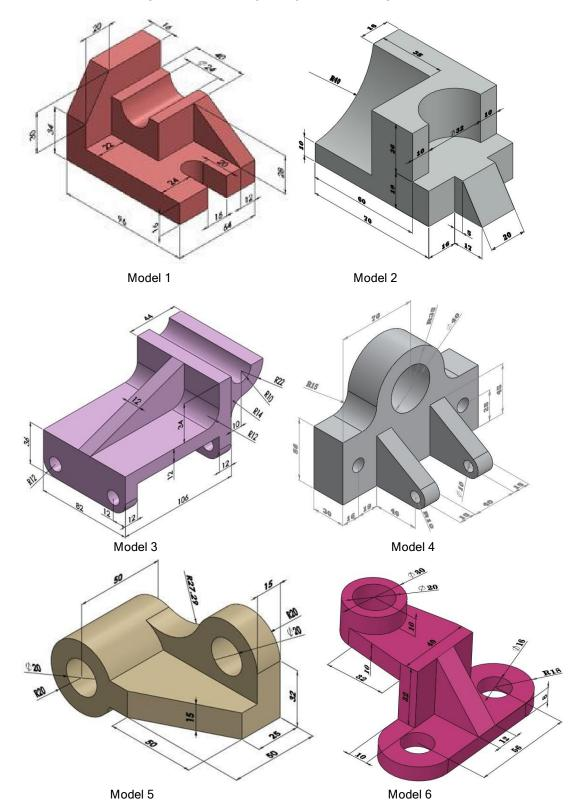
Two exercises will be given for examination by selecting one exercise in each PART. The printout of exercises of the student work should be submitted with answer paper and the same have to be evaluated as per the allocation.

DETAILLED ALLOCATION OF MARKS

SI. No.	Performance Indicator	Marks				
Part A -	Part A - 3D Component Modelling					
1	15					
2	3D Modelling	15				
Part B -	Part B - Assemble Drawing Modelling					
3	Sketching / Part modelling	20				
4	Assembly	30				
5	Solid Model / Views	10				
6	6 Viva voce					
	Total					

Exercises

PART A: Draw the given 3D drawing using 3D modelling commands.



LIST OF EQUIPMENTS

(To accommodate a batch of 30 students in Practice / Board Examinations)

Personal computer: 30 Nos.

Laser Printer: 1 No.

Software : GUI System Software

Modelling package - Sufficient to the strength.

Blank Page

STATE BOARD OF TECHNICAL EDUCATION &TRAINING, TAMILNADU DIPLOMA IN ENGINEERING / TECHNOLOGY SYLLABUS

N - SCHEME

(To be implemented for the students admitted from the year 2020 – 2021 onwards)

Course Name : 1020 Diploma in Mechanical Engineering

Subject Code : 4020651

Semester : VI

Subject Title : Industrial Robotics and 3D Printing Practical

TEACHING AND SCHEME OF EXAMINATION

No of weeks per semester: 16 weeks

Subject	Instructions		Subject Instructions Examination			
4020651	Hours	Hours /		Marks		
Industrial Robotics and 3D	/ Week	Semester	Internal Assessment	Board Examinations	Total	Duration
Printing Practical	5	80	25	100*	100	3 Hrs.

^{*} Examinations will be conducted for 100 marks and it will be reduced to 75 marks for result.

Objectives

- · Study of Robot / Study of robot simulation software
- To study the components required.
- To study the techniques of programming for various industrial manufacturing applications.
- Prepare a record of work done.
- Acquire knowledge in the field of Additive Manufacturing
- Explain the various concepts of Solid Modelling
- Create STL files to manufacture components using 3D Printer

4020651 INDUSTRIAL ROBOTICS AND 3D PRINTING PRACTICAL DETAILED SYLLABUS

Contents:

3D Printing: Getting to know the User Interface of the Modelling software – Home Screen – Navigating the main Screen – Options Bar – Application Menu & Quick Access Toolbar – Describe the function of a sketch - Describe the various types of sketches. Create sketches of 3D models. Basic Modelling Considerations – Describe part creation within the design process. Add placed features to existing parts. Create complex shapes by sweeping or lofting profiles. Assemblies - Managing the assemblies - Assemble a mechanical piece of equipment using constraints. STL files – introduction – conversion of parts from other file formats to STL file – Additive Manufacturing – types of 3D Printers – orientation and positioning of parts - producing 3D working models using 3D Printers.

Exercises

PART A - Robot Programming

- 1. Position recording using Cartesian co-ordinate system (No. of positions 9)
- 2. Position recording using Polar co-ordinate system (No. of positions 9)
- 3. Pick and place the objects No. of objects 6)
- 4. Pick and stack the objects (No. of objects 6)
- 5. Spray painting practice (Area 300mm x 300mm)
- 6. Spot welding practice (No. of spots 9)
- 7. Arc welding practice (Length of weld 50 mm)
- 8. Assembling practice (Minimum 3 Components)
- 9. Profile cutting practice (Complicated profile combination of lines and arcs)

PART B - 3D Printing

- 1. Create the model and produce the Gear Train in 3D printing.
- 2. Create the model and produce the Geneva Gear & Ratchet mechanism.

3. Create the model and produce the Slide-crank mechanism.

Note: Every student is asked to design and produce only one component of an assembly. After the completion of the product, individual parts are checked for its precision and matting in the assembly. Hence group exercises can be given. The models can be scaled according to the print area of the 3D Printer.

Board Examination

Note: All the exercises should be completed All the exercises should be given for examination, the students are permitted to select by lot or the question paper from DOTE should be followed. Record note book should be submitted during examination.

Two exercises will be given for examination by selecting one exercise in each PART.

DETAILLED ALLOCATION OF MARKS

SI. No.	Performance Indicator					
Part A - F	Part A - Robot Programming					
1	Robot Program	20				
2	Simulate / Execution	30				
3	3 Result					
Part B – 3	Part B – 3D Prinitng					
4	CAD - Modelling	15				
5	3D Printing	15				
6	Viva voce	10				
Total						

LIST OF EQUIPMENTS

(To accommodate a batch of 30 students in Practice / Board Examinations)

Personal computer: 10 Nos. 6 Axis Robot: 1 No.

3D Printer : 1 No.

Software : GUI System Software

: Modelling package / 3D Printer

Sufficient to the strength.

Blank Page

STATE BOARD OF TECHNICAL EDUCATION &TRAINING, TAMILNADU DIPLOMA IN ENGINEERING / TECHNOLOGY SYLLABUS

N - SCHEME

(To be implemented for the students admitted from the year 2020 - 2021 onwards)

Course Name : 1020 Diploma in Mechanical Engineering

Subject Code : 4020652

Semester : VI

Subject Title : Refrigeration and Air-Conditioning Practical

TEACHING AND SCHEME OF EXAMINATION

No of weeks per semester: 16 weeks

Subject	Instructions		Examination			
4020652	Hours Hours /			Marks		
Refrigeration and Air-Conditioning	/ Week	Semester	Internal Assessment	Board Examinations	Total	Duration
Practical	5	80	25	100*	100	3 Hrs.

^{*} Examinations will be conducted for 100 marks and it will be reduced to 75 marks for result.

OBJECTIVES:

- Identify the various tools used in R & AC
- Demonstrate the construction and working of window air conditioner
- Demonstrate the construction and working of split type air conditioner
- · Set parameters for comfortable operation of an air conditioner.
- Determine the C.O.P of air conditioner.
- · Determine the capacity of window air conditioner.
- · Describe the wiring of refrigerator and coolers.
- · Perform servicing on air conditioner.

Experiments:

PART A

- Determine the refrigerating effect, C.O.P and the compressor capacity of a open type system with any one expansion device. (Thermostatic expansion valve / Capillary tube / Automatic Expansion Valve)
- Determine the C.O.P of sealed system by using electrical measurements.
- 3. Determine the capacity of a window air conditioner.
- 4. Determine the efficiency of a cooling tower.
- Conduct Leak tests in a split air conditioning system, detect the failures and suggest the remedies. Conduct the Refrigerant Charge Test.
- Conduct the flush test to remove the contaminants of refrigeration system and recharge.

PART- B

- 1. Study the various sizes of copper and steel tubing. To study the various tools used for operations.
- 2. Study and carry out the various operations on copper and steel tubing-Flaring, Swaging and Soldering methods used in R& A.C.
- Study the methods to set and adjust the following a) Thermostats, b) Low pressure and high pressure cut-outs c) Thermostatic expansion valve d) Automatic Expansion Valve.
- 4. Conduct the service to change refrigerant into service cylinder from storage cylinder.
- Conduct the service to pump down the system and to purge air from the system.
- 6. Conduct the service to check the oil level in the compressor and trace the common faults in R & A.C units and their remedies.

BOARD EXAMINATION

Note:

- All the experiments in both sections should be completed. Two experiments will be given for examination by selecting one from PART A and one from PART B.
- All the experiments should be given in the question paper and students are allowed to select by a lot or Question paper issued from the DOTE should be followed.
- 3. All regular students appearing for first attempt should submit record notebook for the examination.
- 4. The external examiner should verify the availability of the facility for the batch strength before commencement of practical examination.
- 5. The external examiner should verify the working condition of machinery's / equipment before commencement of practical examination.

Detailled Allocation of Marks

100

PART A

TOTAL

	Procedure	-	10
	Formulae / Observation	-	20
	Calculation / Result	-	20
PART	В		
	Description / Procedure	-	15
	Tool handling	-	15
	Conclusion / Report	-	10
Viva v	oce	_	10

LIST OF EQUIPMENTS

(To accommodate a batch of 30 students in Practice / Board Examinations) WORKING MODELS OF THE FOLLOWING WITH ARRANGEMENTS FOR CONDUCTING TESTS

- 1. Refrigerator with test rig
- 2. Water cooler
- 3. Window A/C with test rig
- 4. Split A/C
- 5. Cooling tower

WORKING MODEL OF THE FOLLOWING TO CONDUCT EXPERIMENTS

- 1. Thermostat units
- 2. Cut off units
- 3. Thermostatic expansion valve unit
- 4. Automatic expansion valve unit
- 5. Sealed compressor with experimental setup

TOOLS:

- 1. Mechanics tool set
- 2. Tube cutter
- 3. Tube bender type
- 4. Tube bender spring
- 5. Swaging tool
- 6. Flaring block
- 7. Flaring nut
- 8. Pinching tool
- 9. Capillary tube testing gauge
- 10. Blow Lamp

SERVICE TOOLS:

- 1. Gas cylinder with receiver valve and key
- 2. Charging System
- 3. Blow lamp
- 4. Stem key
- 5. Spring remover
- 6. Service valve
- 7. 't' connector
- 8. High pressure gauge
- 9. Compound gauge
- 10. Leak detector
- 11. Soldering and Brazing kit.

STATE BOARD OF TECHNICAL EDUCATION &TRAINING, TAMILNADU DIPLOMA IN ENGINEERING / TECHNOLOGY SYLLABUS

N - SCHEME

(To be implemented for the students admitted from the year 2020 – 2021 onwards)

Course Name : 1020 Diploma in Mechanical Engineering

Subject Code : 4020653

Semester : VI

Subject Title : Automobile Technology Practical

TEACHING AND SCHEME OF EXAMINATION

No of weeks per semester: 16 weeks

Subject	Instructions		Subject Instructions Examination			
4020653	Hours	Hours /		Marks		
Automobile Technology	/ Week	Semester	Internal Assessment	Board Examinations	Total	Duration
Practical	5	80	25	100*	100	3 Hrs.

^{*} Examinations will be conducted for 100 marks and it will be reduced to 75 marks for result.

OBJECTIVES:

- Identify the various tools and their applications used in Automobile.
- Dismantle and assemble parts of petrol engine.
- Dismantle and assemble parts of diesel engine.
- Service AC fuel pump, oil pump and water pump.
- Dismantle and assemble fuel injection pump...
- Dismantle and assemble steering gear box.
- Testing and charging of batteries.
- Overhauling of starter motor, alternator.
- Troubleshoot the electrical circuits in automobile.

Exercises

PART-A

- Dismantling and assembling of four stroke petrol engine and identification of parts.
- Removing camshaft, replacing timing gears, removing valves, lapping and adjusting valve clearance.
- 3. Removing, servicing and replacing of fuel pump, oil pump & water pump.
- 4. Removing, servicing & replacing MPFI system.
- 5. Dismantling and assembling of inline fuel injection pump / CRDI system.
- 6. Test a battery with specific gravity test and charge the battery with constant amperage / voltage method.

PART-B

- Removing and replacing of pressure plate and clutch plate, fingers adjustment
- Dismantling, inspecting and assembling of constant mesh gear box and find out the gear ratios.
- 3. Dismantling, assembling and adjusting of steering gear box.
- 4. Dismantling, overhauling and assembling of starter motor / alternator
- Trace the automobile electrical system with respect to battery coil ignition system
- Trace the automobile electrical system with respect to (i) horn relay circuit, (ii)
 Wiper circuit & explain with neat circuit diagram.

BOARD EXAMINATION

Note:

- 1. All the exercises in both sections should be completed. Two expercises will be given for examination by selecting one from PART A and one from PART B.
- All the exercises should be given in the question paper and students are allowed to select by a lot or question paper issued from the DOTE should be followed.
- 3. All regular students appearing for first attempt should submit record notebook for the examination.
- 4. The external examiner should verify the availability of the facility for the batch strength before commencement of practical examination.
- 5. The external examiner should verify the working condition of machinery's / equipment before commencement of practical examination.

Detailled Allocation of Marks

PART A

Dismantling Procedure	-	20
Tools handling methods	-	15
Assembly / Report	-	10
5		

PART B

Dismantling Procedure	-	20
Tools handling methods	-	15
Assembly / Report	-	10
Viva voce	-	10
TOTAL	-	100

LIST OF EQUIPMENTS

(To accommodate a batch of 30 students in Practice / Board Examinations)

- 1. Automobile Mechanic's tools-Complete Set
- 2. Internal circlip plier, bearing puller
- 3. Feeler gauge to check valve clearance, hammer and accessories
- 4. Compressor to supply high pressure air to clean oil and water filters.
- 5. 4 stroke petrol engine with all accessories
- 6. 4 stroke Diesel engine with all accessories
- 7. Engine cylinder with liner and cylinder bore dial gauge
- 8. Oil pump and water pump.
- 9. MPFI.
- 10. Inline Fuel Injection Pump
- 11. CRDI
- 12. Injectors.
- 13. Clutch set arrangement with tools
- 14. Complete gear box with tools
- 15. Complete steering arrangement
- 16. Battery and charging set up.
- 17. Measuring instruments
- 18. Consumables

STATE BOARD OF TECHNICAL EDUCATION &TRAINING, TAMILNADU DIPLOMA IN ENGINEERING / TECHNOLOGY SYLLABUS

N - SCHEME

(To be implemented for the students admitted from the year 2020 - 2021 onwards)

Course Name : 1020 Diploma in Mechanical Engineering

Subject Code : 4020660

Semester : VI

Subject Title : Project Work and Internship

TEACHING AND SCHEME OF EXAMINATION

No of weeks per semester: 16 weeks

Subject	Instructions		Subject Instructions Examination			
	Hours	Hours /		Marks		
4020660 Project Work and	/ Week	Semester	Internal Assessment	Board Examinations	Total	Duration
Internship	6	96	25	100*	100	3 Hrs.

^{*} Examinations will be conducted for 100 marks and it will be reduced to 75 marks for result.

RATIONALE: This subject 'Project Work and Internship" is the continuation of the previuos semester subjects. The students are to implement the detailed project plan, which they have prepared. This project are generally an integration of the various types of skills acquired during their course of study. Hence it is essential that students are given opportunity to develop and integrate the highly esssential industry oriented competencies and skills. This subject build up greater confidence to face in the world of work.

OBJECTIVES:

- Implement the theoreticaland practical knowledge gained through the curriculuminto an application suitable for a real practicalworking environment preferablyin an industrialenvironment.
- Implement the planned activity as a team.
- Take appropriate decisions on collected information.

 Carryout cooperativelearning through synchronousguided discussionswithin theclassinkey dates, asynchronousdocuments haring and discussions, as well as to prepare collaborative edition of the final project report.

Project Work and Internship:

The students of all the Diploma Courses have to do a Project Work as part of the Curriculum and in partial fulfillment for the award of Diploma by the State Board of Technical Education and Training, Tamil Nadu. In order to encourage students to do worthwhile and innovative projects, every year prizes are awarded for the best three projects i.e. institution wise, region wise and state wise. The Project work must be reviewed twice in the same semester. The project work is approved during the V semester by the properly constituted committee with guidelines.

a) Internal assessment mark for Project Work and Internship:

Project Review I ... 10 marks
Project Review II ... 10 marks

Attendance ... **05 marks** (Award of marks same as

theory subject

pattern)

Total ... 25 marks

Proper record should be maintained for the two Project Reviews and preserved for one semester after the publication of Board Exams results. It should be produced to the flying squad and the inspection team at the time of inspection/verification.

b) Allocation of Marks for Project Work and Internship in Board Examinations:

Demonstration/Presentation	25 marks
Report	25 marks
Viva Voce	30 marks
Internship Report	20 marks

Total 100* marks

^{*}Examination will be conducted for 100 marks and will be converted to 75 marks.

c) Internship Report:

The internship training for a period of two weeks shall be undergone by every candidate at the end of IV / V semester during vacation. The certificate shall be produced along with the internship report for evaluation. The evaluation of internship training shall be done along with final year "Project Work & Internship" for 20 marks. The internship shall be undertaken in any industry / Government or Private certified agencies which are in social sector / Govt. Skill Centres / Institutions / Schemes.

A neatly prepared PROJECT REPORT as per the format has to be submitted by individual student during the Project Work and Internship Board examination.

SANDWICH DIPLOMA COURSE - INDUSTRIAL TRAINING

4020480 Industrial Training I

4020720 Industrial Training II

1. Introduction

The main objective of the sandwich Diploma course is to mould a well-rounded technician acclimated with industrial environment while being a student in the institution.

The Sandwich Diploma Course study is pursued by students, in 7 Semesters of 3 ½ years duration, the subjects of 3 years-Full Time Diploma Course being regrouped for academic convenience.

While in the 4th semester students under Industrial Training for 6 months (December through May). They also do course work in the institution for one day in a week, While in the 7th semester they undergo another spell of 6 months (June through November) Industrial training.

The Apprenticeship (Amendment) Act 1973 is followed in regulating the Industrial training procedure for Sandwich Course.

ISEM	II SEM	III SEM	IV SEM	V SEM	VI SEM	VII SEM			
	Institutional Training								
		Industri	al Training						

2. Attendance Certification

Every month students have to get their attendance certified by industrial supervisor in the prescribed form supplied to them. Students have also to put their signature on the form and submit it to the institution supervisor. Regularity in attendance and submission of report will be duly considered while awarding the Internal Assessment mark.

3. Training Reports

The students have to prepare two types of reports:

Weekly report in the form of diary to be submitted to the concerned staff in-

charge of the institution. This will be reviewed while awarding Internal

Assessment marks.

· Comprehensive report at the end of each spell which will be used for Board

Examination.

3.1 Industrial Training Diary

Students are required to maintain the record of day-to-day work done. Such record is

called Industrial training Diary. Students have to write this report regularly. All days

for the week should be accounted for clearly giving attendance particulars

(Presence, absence, Leave, Holidays etc.). The concern Industrial supervisor is to

check periodically these progress reports.

3.2 Comprehensive Training Report

In addition to the diary, students are required to submit a comprehensive report on

training with details of the organisation where the training was undergone after

attestation by the supervisors. The comprehensive report should be incorporating

study of plant/product/process/construction along with intensive in-depth study on

any one of the topics such as processes, methods, tooling, construction and

equipment, highlighting aspects of quality, productivity and system. The

comprehensive report should be completed in the last week of Industrial training.

Any data, drawings etc. should be incorporated with the consent of the Organisation.

a. Scheme of Evaluation

1.1 Internal Assessment Marks

First Review (during 3rd month) : 10 marks

Second Review (during 5th month): 10 marks

Attendance *

: 05 marks

Total

(Awarded same as in Theory)

: 25 marks

227

1.2 Board Examination

Presentation about Industrial Training : 20 marks

Comprehensive Training Report : 30 marks

Viva-voce : 25 marks

Total : 75 marks

^{*} For awarding marks to attendance, the Industrial Training attendance has to be considered.

STATE BOARD OF TECHNICAL EDUCATION &TRAINING, TAMILNADU DIPLOMA IN ENGINEERING / TECHNOLOGY SYLLABUS

N-SCHEME

(To be implemented for the students admitted from the year 2020 - 2021 onwards)

Course Name : 2020 Diploma in Mechanical Engineering (Sandwitch)

Subject Code : 4020710

Semester : VII

Subject Title : Project Work

TEACHING AND SCHEME OF EXAMINATION

No of weeks per semester: 16 weeks

Subject	Instructions		Examination			
	Hours	Hours / Semester	Marks			
4020710 Project Work	/ Week		Internal Assessment	Board Examinations	Total	Duration
	6	96	25	100*	100	3 Hrs.

^{*} Examinations will be conducted for 100 marks and it will be reduced to 75 marks for result.

RATIONALE:

This subject 'Project Work" is the continuation of the previuos semester subjects. The students are to implement the detailed project plan, which they have prepared. This project are generally an integration of the various types of skills acquired during their course of study. Hence it is essential that students are given opportunity to develop and integrate the highly esssential industry oriented competencies and skills. This subject build up greater confidence to face in the world of work.

OBJECTIVES:

- Implement the theoretical and practical knowledge gained through the curriculum into an application suitable for a real practical working environment preferably in an industrial environment.
- Implement the planned activity as a team.
- Take appropriate decisions on collected information.

 Carryout cooperative learning through synchronous guided discussions within the class in key dates, asynchronous document sharing and discussions, as well as to prepare collaborative edition of the final project report.

Project Work:

The students of all the Diploma Courses have to do a Project Work as part of the Curriculum and in partial fulfillment for the award of Diploma by the State Board of Technical Education and Training, Tamil Nadu. In order to encourage students to do worthwhile and innovative projects, every year prizes are awarded for the best three projects i.e. institution wise, region wise and state wise. The Project work must be reviewed twice in the same semester. The project work is approved during the V semester by the properly constituted committee with guidelines.

a) Internal assessment mark for Project Work:

10 marks Project Review I 10 marks Project Review II

Attendance 05 marks (Award of marks same as

theory subject pattern)

Total 25 marks

Proper record should be maintained for the two Project Reviews and preserved for one semester after the publication of Board Exams results. It should be produced to the flying squad and the inspection team at the time of inspection/verification.

b) Allocation of Marks for Project Work and Internship in Board **Examinations:**

Total	100* marks
Viva Voce	30 marks
Project Report	30 marks
Demonstration/Presentation	40 marks

A neatly prepared PROJECT REPORT as per the format has to be submitted by individual student during the Project Work Board examination.

^{*}Examination will be conducted for 100 marks and will be converted to 75 marks.